
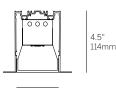
# 100 Linear Plaster Trim

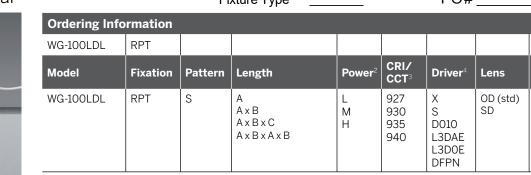
Straight Run Submittal







6" 152mm



### Luminaire

- Plaster-in for drywall ceilings and walls.
- Installation from below for remodel or new construction.
- Easily installed internal LED tray assembly with integral driver.
- High reflectance white reflector.
- Flush snap-in opal diffuser (standard).
- Powdercoat painted white RAL 9010.

### Fixation

RPT = Recessed Plaster Trim

### Pattern

- S = Straight run
- P = Standard patterns 2, 3 or 4 sided with 90° corners on the same plane<sup>1</sup>
- PZ = Non-standard patterns and/or corners other than 90° on multiple planes, consult factory<sup>1</sup>

### Length

■ A, B, C = specify inches to the nearest 0.25" (i.e. 72.25"). For pattens specify each length (i.e. 2 sided: A x B = 72.25" x 48"; 3 sided:  $A \times B \times C$ ; 4 sided:  $A \times B \times A \times B$ ).

### Power<sup>2</sup>

- L = 3.2W/ft low power (24V)
- M = 6.4W/ft mid power (24V)
- H = 10.5W/ft mid power (24V)

### CRI/CCT<sup>3</sup>

90+ CRI (low/mid/high power)

- 927 = 2700K, (173/321/478 lm/ft)
- 930 = 3000K, (179/331/493 lm/ft)
- 935 = 3500K, (183/337/503 lm/ft)
- 940 = 4000K, (184/341/508 lm/ft)

Customer Approval	Company
Approved	Signature
Approved with corrections noted	Print Name
Revise and Resubmit	Date

Original Date Submitted

## whitegoods

410 381 1497 inter-lux.com answers@inter-lux.com Inter-lux reserves the right to make technical changes without notice.

### **Driver (Integral)**<sup>4</sup>

- X = No driver, ordered separately
- S = Standard driver 120-277V
- D010 = Osram, 10%, 0-10V dimming, 120-277V
- L3DAE = Lutron Hi-lume 1% EcoSystem, 120-277V
- L3D0E = Lutron Hi-lume Premier 0.1 EcoSystem, 120-277V
- DFPN = Lutron Forward Phase 1% 120VAC

### Lens

- OD = Satin opal diffuser (standard)
- SD = Satin clear diffuser (high efficiency)

### Finish

- W = White, 20% gloss, RAL9010 (standard)
- B = Black, 20% gloss
- G = Gray, 20% gloss
- F = Custom finished trim, specify RAL

### Emergency

- Emergency LED driver available, order separately.
- <sup>1</sup> See pattern specsheet.
- <sup>2</sup> Wattage shown does not include power supplies/drivers.
- <sup>3</sup> Delivered lumens with satin opal diffuser shown.
- <sup>4</sup> Remote power supply required. See power supply page for details.





Finish

W (std)

В

G

F

Project Name Fixture Type

PO#

### 100 Linear Plaster-in Submittal - Straight Run



 Project Name
 SO #\_\_\_\_\_
 PO #\_\_\_\_\_
 Fixture Type

System	Qty.	'A'		Cu	stomer Approval	Company			
1 2					Approved	Signature			
3					Approved with corrections noted	Print Name			
4					Revise and Resubmit	Date			
5									
6									
7									
8									
9									
10									
11			-						
12			-						
13									
14 15			-						
15			-						
	contr entra		ower feed ntrance Note: 50' m	aximur eed	1				
					'A'				
opal acrylic lens									

