
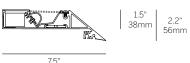
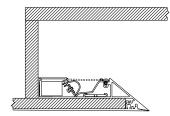
# Edgeless Cove

2 Sided Pattern Coffer Submittal





190mm



Gypsum Ceiling Mounting 4" minimum offset, 12" typical offset Can be installed in Cove or Coffer

Ordering Information										
WG-EC	RPT									
Model	Fixation	Pattern	Length	Power <sup>3</sup>	CRI/ CCT <sup>4</sup>	<b>Driver</b> <sup>5</sup>	Lens	Finish	Options	
WG-EC	RPT	PC <sup>2</sup>	A A×B A×B×C A×B×A×B	L M H	927 930 935 940	X S D010 L3DAE L3D0E DFPN	SSD (std) SDC	W (std) B G F	LEC REC LREC LWR RWR	

### Luminaire

- Light source positioned for optimum horizontal spread of illumination.
- Light source is not visible from any viewing angle up to and including direct horizontal view.
- Delivers continuous soft wash of directed light to above surface.
- Satin Diffuser for high efficiency and soft edge beam without striations.
- Removable light source sub assembly for simple installation and maintenance.
- High efficiency linear LED in a range of outputs.
- Integral drivers and through wiring.
- Lengths and angles factory cut to exact field dimensions.
- Mitered corners available with continuous illumination.

# Fixation

RPT = Recessed plaster trim

# Pattern

- S = Straight run<sup>1</sup>
- PC = Standard patterns coffer 2, 3 or 4 sided with 90° corners<sup>2</sup>
- PR = Standard patterns raft 2, 3 or 4 sided with 90° corners<sup>2</sup>
- PZ = Non-standard patterns and/or corners other than 90°, consult factory<sup>2</sup>

#### Length

 A, B, C = specify inches to the nearest 0.25" (i.e. 72.25") For patterns specify each length (i.e. 2 sided: A x B = 72.25" x 48"; 3 sided: A x B x C; 4 sided: A x B x A x B)

# **Power**<sup>3</sup>

- L = 3.2W/ft low power (24V)
- M =6.4W/ft medium power (24V)
- H = 10.5W/ft high power (24V)

# Customer Approval Company\_\_\_\_\_\_ Approved Signature\_\_\_\_\_\_ Approved with corrections noted Print Name \_\_\_\_\_\_\_ Revise and Resubmit Date \_\_\_\_\_\_\_

Original Submission Date



410 381 1497 inter-lux.com answers@inter-lux.com Inter-lux reserves the right to make technical changes without notice.

# CRI/CCT<sup>4</sup>

90+ CRI minimum (Low/Mid/High)

- 927 = 2700K, (243/450/671 lm/ft)
- 930 = 3000K, (251/464/692 lm/ft)
- 935 = 3500K, (256/474/706 lm/ft)
- 940 = 4000K, (259/478/713 lm/ft)

# **Driver (integral)**<sup>5</sup>

- X = No driver, ordered separately
- S = Standard driver 120-277V
- D010 = Osram, 10%, 0-10V dimming, 120-277V
- L3DAE = Lutron Hi-lume 1% EcoSystem, 120-277V
- L3D0E = Lutron Hi-lume Premier 0.1% EcoSystem, 120-277V (remote)
- DFPN = Lutron Forward Phase 1%, 120VAC

### Lens

- SSD = Snap On Satin Diffuser (standard)
- SDC = Satin Clear Dust Cover

#### Finish

- W = White, 20% gloss, RAL9010 (standard)
- B = Black, 20% gloss
- G = Gray, 20% gloss
- F = Custom finished trim, specify RAL

#### Options

- LEC = Left end cap
- REC = Right end cap
- LREC = Left & Right end caps
- LWR = Left wall return
- RWR = Right wall return

#### Emergency

- Emergency LED driver available, order separately.
- 1 Standard setup assumes the cove ends at a perpendicular wall and the LED board is setback from the end to minimize light on the perpendicular wall. Contact us for options
- 2 See pattern spec sheet.
- 3 Wattage shown does not include power supplies/drivers.
- 4 Delivered lumens with Snap On Satin diffuser shown.
- 5 Integral driver, except L3D0E (remote only). See power supply page for details.





Fixture Type

**Project Name** 

PO#

# **Edgeless Cove LED**

Project Name

inter•lux

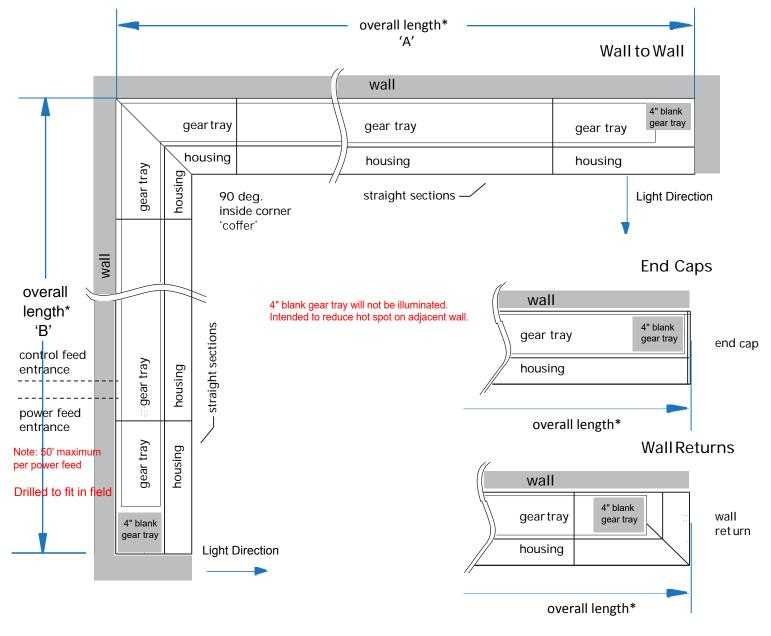
Submittal - Pattern 2 Sided Coffer

Fixture Type

PO#\_\_\_\_\_

1 Approved Signature	
2 Approved with corrections noted Print Name	
<b>3</b> Revise and Resubmit Date	

\* overall length of finished mounting surface



410 381 1497 inter-lux.com answers@inter-lux.com Inter-lux reserves the right to make technical changes without notice.