High efficiency programmable driver for custom lumen packages. 0-10V dimming to 1% standard. High efficacy LEDs in 80 or 90 CRI; two or three channel tunable white; five channel tunable color.

## **Ordering Guide**

MODEL	OPTICS	CCT <sup>1</sup>	LUMENS <sup>2</sup>	LENGTH <sup>3</sup>	MOUNTING4	FINISH	OPTIONS
ELTL-3-DI	SI						
ELTL-3-DI Direct/Indirect	SI = Satin Ice Acrylic w/clear indirect acrylic dust cover	27 = 2700K 80CRI 30 = 3000K 80CRI 30 = 3500K 80CRI 40 = 4000K 80CRI 50 = 5000K 80CRI 90 CRI add "9" Ex: 940 = 4000K @ 90 CRI  TUNABLE WHITE & COLOR'  2-Channel White 2DIM10 = for 0-10V 2DALI = for DALI 2DMX = for DMX 2PSQ = for Lutron 2SNS = for Signify 2CAS = for Casambi 3-Channel White 3DML = for DLM 3-Channel Color RGB 4-Channel Color/White RGBW 5-Channel Color/Warm White/Cool White RGBWW	LO = 1530/ft Indirect 10/ft Direct (11W/ft, 146LPW)  SO = 2040/ft Indirect 10/ft Direct (14W/ft, 146LPW)  HO = 2550/ft Indirect 10/ft Direct (18W/ft, 142LPW)  Consult factory for additional lumen packages. All values are nominal.	4 = 4 ft 6 = 6 ft 8 = 8 ft For other enter row length (e.g. 48 = 48 ft)	ACY = Aircraft Cable (Y) PD = Pendant	W = White CC = Custom Color  AMW = Anti-Microbial White  AMW finish contains SilverSan™ ionic silver to inhibit the growth of bacteria.	DIMMING DRIVERS  DIM10 = 0-10V (1%) - Standard  DIMSR = 0-10V (5.0%) Sensor Ready  DIMST = Step Dimming (40%/100%)  DALI = DALI (5.0%)  LUTRON™ DIMMING DRIVERS  LDE1 = Hi-Lume™ 1% EcoSystem™  LDE5 = 5-Series 5% EcoSystem™  L3DA3W = Hi-Lume™ 1% 3-Wire  LTEA2W = Hi-Lume 1% 2-Wire 120V  SENSORS & CONTROLS  ESN = Philips™ EasySense  DAY = Daylight Harvesting  OCC = Occupancy Sensor  CAS = Casambi Bluetooth control  VDO = Vive Sensor by Lutron  EMERGENCY  EMC = Emergency Circuit  GTD = Generator Transfer Device  EPC4 = 4W Emergency Battery Pack  EPC10 = 10W Emergency Battery Pack  EPC10 = 10W Emergency Battery Pack

<sup>&</sup>lt;sup>1</sup>Tunable white, tunable color and RGB/W options detailed on page 4.









<sup>&</sup>lt;sup>2</sup>Delivered Lumens are Standard Output (SO) and Low Output (LO) at 80+CRI 3500K CCT. Use the following multiplier to estimate delivered lumens at other CCTs: 2700K = 0.94, 3000K = 0.96, 3500K = 0.98, 5000K = 1.02. All values nominal. See page 3 for photometry.

<sup>&</sup>lt;sup>3</sup>See page 2 for actual fixture lengths and suspension locations.

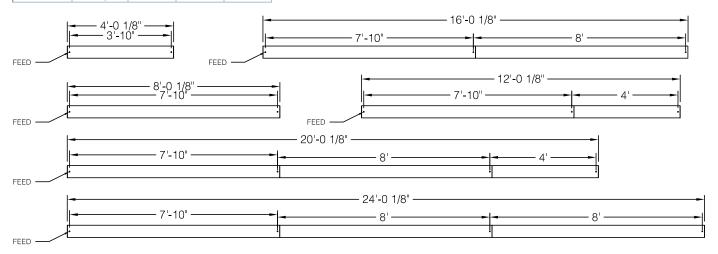
<sup>&</sup>lt;sup>4</sup>See page 3 for mounting details.



#### **Individual Fixtures & Continuous Rows**

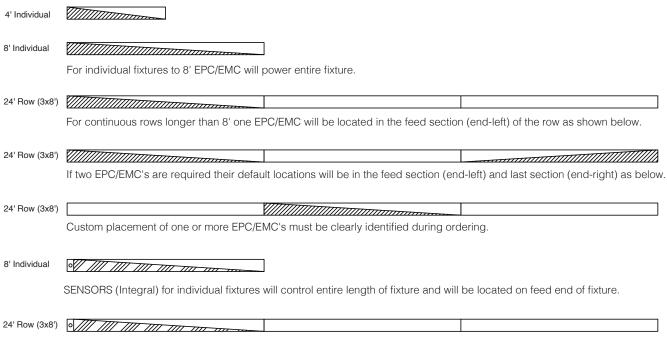
NOMINAL LENGTH	ACTUAL LENGTH	MOUNT O.C. 1	MOUNT O.C. 2	MOUNT O.C. 3
4'	4' 1/8"	3' 10"		
8'	8' 1/8"	7' 10'		
12'	12' 1/8"	7' 10"	4'	
16'	16' 1/8"	7' 10"	8'	
20'	20' 1/8"	7' 10"	8'	4'
24'	24' 1/8"	7' 10"	8'	8'

Individual fixtures up to 8' nominal and continuous rows up to 24' nominal and suspension centers are dimensioned as shown below. Continuous rows longer than 8' and patterns including EPC/EMC and sensor locations must be approved prior to manufacturing.



### **Emergency & Sensor Locations**

EPC will control entire length of individual fixtures. Individual fixtures of differing lengths will deliver the same lumens under EPC power (a 4' fixture will deliver the same total lumens over half the length of an 8' fixture). EMC controlled individual fixtures will deliver lumens per foot as originally specified, unless dimmed at time of power loss. Consult factory for EMC dimming override device.



SENSORS for rows by default will control the feed section (end-left) of the row. Sensors can control more than an 8' section within a row. Consult factory for sensor/section options, or for multiple sensors in a continuous row.

# O DAY-O-LITE

### **Standard Suspensions**

Standard suspension options include adjustable self-locking aircraft cables (ACY) and rigid pendant stems (PD). AC assembly is 48" x 1/16" with a 5" feed canopy and 2" suspension canopies. 60" 18 gauge power and 22 gauge dimming control SJT feed.

PD assemblies are 5/8" dia. (or 3/8" IP) hollow stem for power feed by others, 24" is standard. Consult factory for longer suspension lengths and other mounting options.



ACY = Aircraft Cable



**PD** = Pendant Stem

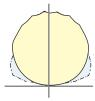
### **Photometry**

ELTL-3-DI-SI-40-LO-4



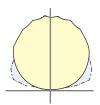
CCT: 3500K WATTS: 42 LUMENS: 6162 LPW: 146 Distribution: 99% Indirect 1% Direct

ELTL-3-DI-SI-40-SO-4



CCT: 3500K WATTS: 56 LUMENS: 8216 LPW: 146 Distribution: 99% Indirect 1% Direct

ELTL-3-DI-SI-40-SO-4



CCT: 3500K WATTS: 70 LUMENS: 10,270 LPW: 146 Distribution: 99% Indirect 1% Direct

### **Specifications**

CONSTRUCTION: Die-formed, 20-gauge, cold rolled steel.

REFLECTOR: Highly reflective, die-formed steel finished in baked white enamel.

**OPTICS**: LED optimized Satin Ice Acrylic (SI).

LEDS: LED modules in 27/30/35/40 & 50K CCT, 80+ CRI (90 CRI available). Lumen maintenance  $L_{70} = 50,000$  hours. 3 SDCM color consistency. Zhaga<sup>TM</sup> compliant (Book 7).

**DRIVER**: Standard Class 2 AOC 0-10V to 1%, 120/277V input, PF > 90%, THD < 20 @ 120V. Additional dimming protocols available. All drivers prewired from factory for connection to control system (by others). -20°C to +50°C operating range. FCC Title 47 Part 15 Class A electromagnetic compliance. <24dB Class A sound rating. Field replaceable.

**MOUNTING**: Standard options include adjustable self-locking aircraft cables (ACY), and rigid pendant stems (PD). ACY assembly is 48" x 1/16" with a 5" feed canopy and 2" suspension canopies. 18 gauge power and 22 gauge dimming control SJT feed.

**FINISH**: Fixture housing and steel components are finished in baked white enamel applied over a five-stage pretreatment process. Canopies and pendant stems are white enamel unless otherwise specified. SilverSan™ antimicrobial (AMW) finish also available.

**CERTIFICATION**: Luminaires are cETLus listed conforming to UL STD. 1598 and certified to CSA STD C22.2 NO. 250.0. Suitable for dry locations; consult factory for damp locations. Union Made in the United States of America. I.B.E.W. RoHS compliant.

Day-O-Lite, a division of SCW Corporation. All rights reserved. The Day-O-Lite logo is a registered trademark of SCW Corporation. Day-O-Lite reserves the right to change specifications without notice for product improvement.



Day-O-Lite offers a variety of tunable white and tunable color options for a range of human centric applications and budgets. It is recommended that a recognized authority on the benefits and best practices of tunable white be consulted prior to specification. As a rule, fewer channels will provide a basic level of performance for budget conscious applications. Conversely, an increased number of channels, a wider CCT range, higher CRI and more precise color consistency may be more appropriate depending on the application and desired results.

#### **HOW TO SPECIFY**

Select from the various channel/control options below and insert desired Ordering Code into the COLOR TEMP column of the Ordering Guide on page 1. No need to add a dimming option as the codes include the chosen protocol.

#### 2-CHANNEL TUNABLE WHITE OPTIONS

2700K - 6500K CCT range

1000L/ft LED modules @ 4000K

80+ CRI w/3SDCM color accuracy

10W/ft. nominal power

#### **Ordering Codes**

2DIM10 for 0-10V control for DALI control 2DALI 2DMX for DMX control

2PSQ for Lutron Quantum control **2SNS** for control via Signify SNS sensors

2CAS for control via Casambi BLE wireless devices

#### LEGRAND BLANCO MULTI-CHANNEL OPTIONS

#### Blanco-2

Blanco-2 mixes two channels of white LEDs to approximate the blackbody curve for tunable white applications. CCT and intensity may be adjusted with controls by others.

3000K-5000K CCT range

1000L/ft LED modules @ 4000K

90+ CRI w/2SDCM color accuracy

10W/ft. nominal power

### **Ordering Codes**

**B2DLM** for DLM control

#### Blanco-3

Blanco-3 mixes three channels of white LEDs across a wider range of color temperatures for more demanding tunable white applications. CCT and intensity may be adjusted with controls by others.

2700K-6500K CCT range

1000L/ft. LED modules @ 4000K

90+ CRI w/SDCM color accuracy

10W/ft. nominal power

### **Ordering Codes**

**Ordering Codes** 

RGB

**B3DLM** for DLM control

for DMX control RGB27 for DMX control w/2700K white

RGB30 for DMX control w/3000K white

RGB35 for DMX control w/3500K white RGB40 for DMX control w/4000K white

**RGB50** for DMX control w/5000K white RGB65 for DMX control w/6500K white

Add Suffix DAL for DALI Control to codes above.

#### **RGB & RGBW TUNABLE COLOR**

RGB = Red. Green. Blue color mixing LEDs

RGB/W = Red, Green, Blue + White of chosen CCT

Dimming form 100% to 1%.

90+ CRI w/3SDCM color accuracy

10W/ft. nominal power

## Notes:

RGB requires an RGB DMX or DALI controller (by others)

RGBW requires an RGBW DMX or DALI contoller (by others)

All channels on one driver is standard, if isolating the White from the RGB channels is desired please consult factory.

RGB and RGBW are not recommended for tunable white applications.

#### **5-CHANNEL TUNABLE WHITE AND COLOR**

RGBWW = Red, Green, Blue, Warm White, Cool White.

Consult factory for RGBWW tunable white/color options.

Day-O-Lite makes no claims as to the psychological or physiological efficacy of the white color tuning options offered herein.