L62s/L63s/L64s

Surface Mount Direct Linear LED Luminaire

For Ambient Lighting





Fixture Options

Example L63S-D-750F-35K-010-M-SM-W-G1-WH-16

Series	L62S	2" Nominal Surface Mount	
	L63S	3" Nominal Surface Mount	
	L64S	4" Nominal Surface Mount	
Optics Down	D	Standard Diffuse Lens	D
Direct	375F	375 Lumens per FT	
Distribution	500F	500 Lumens per FT	
	750F	750 Lumens per FT	
	1000F	1000 Lumens per FT	
	1250F	1250 Lumens per FT*	
		* (L63/L64 Downlight Only)	
Color	30K	3000K	
	35K	3500K	
	40K	4000K	
	T26	Tunable White 2700K-6500K	
Driver	010	0-10 volt Dimming to 1%	
	DAL	DALI 2.0 Driver	
	DEX	Dexal Driver	
Power	M	120-277	
	3	347	
Ceiling	G1	15/16" Grid Ceiling	
	G9	9/16" Grid Ceiling	
	GS	Slot Grid Ceiling	
	ST	Drywall/Structure	
Finish	WH	White Finish	
	BK	Black Finish	
	SM	Silver Metallic Finish	
	CC	Custom Color Finish	
Length (ft)	02	2' Individual Fixture	
	03	3' Individual Fixture	
	04	4' Individual Fixture	
	05	5' Individual Fixture	
	06	6' Individual Fixture	
	07	7' Individual Fixture	
	08	8' Individual Fixture	
	XX	Row Length (1' Increments)	
Options	EB	Emergency Battery Pack – 1000Lm	
		Consult Factory for Options	

Project: Cat#:	
Type: Notes:	

Product Description

The L6S surface mount direct linear LED Luminaire is a slim rectilinear profile suitable for individual or continuous row mounting. Available in 2", 3" or 4" nominal aperture sizes.

Construction

The L6 housing is constructed out of extruded aluminum and is available in standard white, silver, black or custom powder coat finishes. Lenses are extruded high light transmission UV stable acrylic. Mounting to grid or structure/drywall ceiling.

Light Source

Light source comprised of mid power LEDs that are thermally engineered to ensure optimal efficacy's up to 125 lumens per watt and 80+ CRI. Luminaire light output guaranteed to achieve a minimum of 70% luminaire output over 100,000 hours at typical 25 deg. C operating conditions. LED components and luminaires are compliant with IESNA LM80.

Certification and Warranty

Luminaires carry a limited 5 year warranty and all luminaires are UL listed for indoor damp rated lighting applications.

Distributions

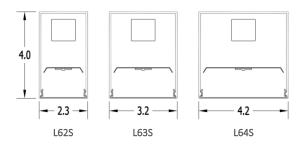


Standard D-Diffuse Optic

L6_S	System Lumens (System Watts) for 4'													
		Aperture												
Light Level	2"	3"	4"											
375 lm/ft	1468lm (13.7w)	1221lm (14.6w)	1549lm (13.5w)											
500 lm/tt	2000lm (18.5w)	1952lm (18.8w)	2011lm (17.9w)											
750 lm/ft	2959lm (28.3w)	2938lm (29.0w)	2923lm (26.9w)											
1000 lm/ft	3907lm (38.5w)	3890lm (39.4w)	3860lm (36.5w)											
1250 lm/ft		4856lm (52.7w)	4856lm (48.2w)											

Fixture Data for 3500K 4' Fixture. Lumens/Efficacy multiplier 0.97 for 3000K and 1.03 for 4000K. Test data may vary by +/- 5%.

Dimensions



Due to ongoing product improvements, specifications are subject to change without notice. Consult website for latest information. www.mojoillum.com © MOJO ILLUMINATION LLC 2021





L62s/L63s/L64s

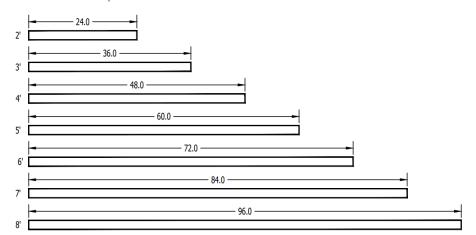
Surface Mount Direct Linear LED Luminaire

For Ambient Lighting

MOJO ILLUMINATION

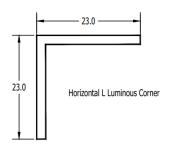
Fixture Sections Lengths

Add ½" for end plates



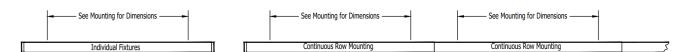
Corners

Consult Factory for other Patterns



Fixture / Row Lengths

Add ½" for end plates



Row Lengths

S		2	З	4	5	6	7	8	9	10	11	12	13	14	15	16	17	18	19	20	21	22	23	24	25	26	27	28	29	30	31	32	33	34	35	36	37	38	39	40
ouc	2	1																																						
ij	3		1																																					
Šec	4			1					1	1	1	1					1	1	1	1					1	1	1	1					1	1	1	1				
ė	5				1				1				1				1				1				1				1				1				1			
Ĭ	6					1				1				1				1				1				1				1				1				1		
ix	7						1				1				1				1				1				1				1				1				1	
-	8							1				1	1	1	1	2	1	1	1	2	2	2	2	3	2	2	2	3	3	3	3	4	3	3	3	4	4	4	4	5

Mounting

USA

ST- Structure / G1, G9, GS - Grid Ceiling

