LARGE FULL CUT-OFF WALL PACK

SUGGESTED USE

For areas where Type III distribution is required and/or Dark Sky security and facade lighting is required such as industrial buildings, universities, schools, apartment buildings, institutions, and government establishments.

CONSTRUCTION

Die-cast aluminum housing with hinged full cut-off front frame. The one-piece silicone gasket effectively limits outside contaminants by sealing off the optical chamber. The reflector is made of die-formed 95% specular anodized aluminum for high efficiency and Type II distribution. HID & HPS fixtures have porcelain 4KV pulse-rated medium-base socket with nickel-plated screw shell sockets. CFL fixtures have 4-pin plug-in base and standard ballast of minimum starting temperature of 0°F/-18°C. Extreme temperature ballast (XT) with -20°F/-30°C is available.

FINISH - Dark bronze corrosion-resistant polyester powder finish is standard

LENS - Frosted tempered flat glass lens.

DISTRIBUTION - Type III standard. For other distribution please consult factory.


INSTALLATION - Convenient cast-in template for easy mounting over standard 4" outlet box; or there are top, back, side 1/2" threaded hubs available for conduit entry.

LISTINGS - UL/C-UL for wet location.

LAMP - Included except for CFL option.

All specifications are subject to change without notice

OWP-FC-301-MH-250-MVOLT



(Distance In Units Of Mounting Height) (Values Based On 10 Foot Mounting Height)

(1/2 Maximum Candela Trace Shown As Dashed Curve)

(+) = Maximum Candela Point









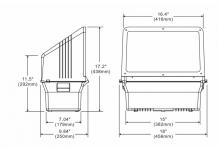








Dimensions:



Ordering Guide > Example: OWP-FC-301-MH-250-120-PC120-BZ

OWP-FC-301

SERIES OWP-FC-301

WATTAGE

HPS, MH HPS-250 (250W High Pressure Sodium) MH-250 (250W Metal Halide)

VOLTAGE HPS, MH1,4 - 120

- MVOLT (120/208/240/277) - 3475

- 480 **5**

CFL-2X26 (2X26W Compact Fluorescent) CFL-2X32 (2X32W Compact Fluorescent) CFL-2X42 (2X42W Compact Fluorescent)

CFL

CFL^{2, 3, 4} - 120

- MVOLT(120/277) - 208

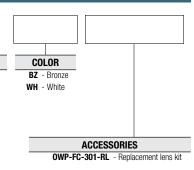
- 240 - 347

OPTIONS

PC120 - Photo control (120V only) PC277 - Photo control (277V only)

> SF - Single fuse DF - Double fuse

0-EMG-750 750 lum. Emg. (CFL only) 20°F/-30°C Min. Temp. Bal. (CFL only)



NOTES:

- 1. Pulse-Start standard on all fixtures above 175W.
- 2. Lamps are not included for CFL.
- 3. Please consult factory for dimming options
- 4 (Consult factory) for other wattages and options.
- 5. 347 & 480 Volt not available on 50 & 70W fixture.

OWP