SURFACE MOUNTED INDOOR LED STEP LIGHT SERIES

ST302



ST301



APPLICATION:

Surface mount

High-grade die-cast aluminum with 0.3% copper to prevent corrosion in concrete applications

FACE PLATE:

High-grade die-cast aluminum

Single-piece molded silicon for wet location

LENS:

Frosted tempered glass

EXTERNAL LOUVER:

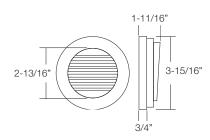
Anodized 45" cut-off louver

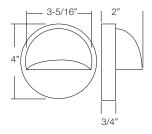
REFLECTOR:

High-performance aluminum reflector assembly for superb light output

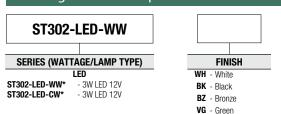
LISTING:

UL/C-UL for wet location



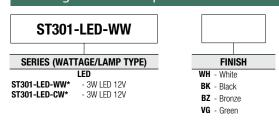


Ordering Guide > Example: ST302-LED-WW-WH



*MUST BE USED WITH REMOTE TRANSFORMER

Ordering Guide > Example: ST301-LED-WW-WH



*MUST BE USED WITH REMOTE TRANSFORMER

135