# **LALO**

## **ALUMINUM EXTRUSION**





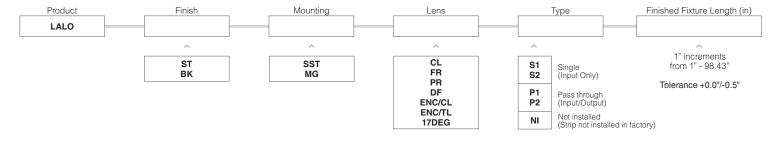
The LALO LED extrusion utilizes a sleek flat lens and a shadowless end cap design. Combined with a stainless steel mounting clip, this mid-low profile extrusion is ideal for lighting indirect and direct surface mount applications.

Available in both satin and black finishes with five different lenses: clear, frosted, polar, diffused, and optical; and two encapsulation options: clear and translucent.

#### **Finish**

#### SATIN BLACK 2 clips provided for 4' or less; 4 **Dimensions** Mounting clips provided for greater than 4' SST Profile with Profile with Profile with flat lens Profile with flat lens Profile with optical lens Profile with optical lens Stainless steel clip Magnet clip flat lens stainless steel magnet mounting clip optical lens stainless steel mounting magnet mounting clip mounting clip clip

#### **Part Number Builder**



- Field modifications must comply with Q-Tran's installation methods otherwise warranty is null & void
- UL Listed when assembled with STRIP LEDs at Q-Tran
- Surface mount
- · Two encapsulation options: clear and translucent
- Suitable for installation in the storage area of a clothes closet when assembled as a fixture at Q-Tran facility (Not applicable for encapsulation or LED strips exceeding 4W/ft)
- IK10 rated when encapsulation is chosen







## **ALUMINUM EXTRUSION**

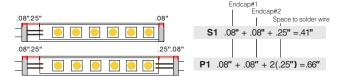


#### **Compatible Strips**

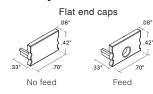
	STATIC WHITE (SW)	STATIC WHITE INDIVIDUALLY ADDRESSABLE (SW-IA)	STATIC WHITE STOCKING DISTRIBUTOR (SD-SW)	STATIC WHITE HIGH EFFICACY (SW-HE)	STATIC WHITE HIGH EFFICACY PLUS (SW-HE+)	DYNAMIC WHITE (DW)	DYNAMIC WHITE HIGH EFFICACY (DW-HE)	STATIC COLOR (SC)	WARM DIM (WD)	RGB	RGBW	RGBW HIGH EFFICACY (RGBW-HE)*
	1.5W/ft 3.0W/ft 4.0W/ft 5.0W/ft 6.0W/ft	5.0W/ft	2.0W/ft 4.0W/ft 6.0W/ft	1.5W/ft 3.0W/ft 6.0W/ft 9.0W/ft	3.0W/ft 6.0W/ft	6.0W/ft	3.0W/ft 5.0W/ft 8.0W/ft	5.0W/ft	6.0W/ft	6.0W/ft	6.0W/ft	4.0W/ft 8.0W/ft
DRY	<b>~</b>	<b>*</b>	<b>~</b>	Not compatible with 9.0	<b>~</b>	<b>~</b>	Not compatible with 8.	<b>~</b>	<b>*</b>	<b>*</b>	<b>~</b>	Not compatible with 8.0
DMP	Not compatible with 6.0			Not compatible with 9.0		<b>~</b>	Not compatible with 8.	o.		<b>~</b>	<b>~</b>	Not compatible with 8.0
ENC	Not compatible with 6.0			Not compatible with 9,0		<b>~</b>	Not compatible with 8.	<b>~</b>		<b>~</b>	<b>~</b>	Not compatible with 8.0
WET	Not compatible with 6.0		Not compatible with 6.0		<b>~</b>	<b>~</b>	Not compatible with 8	<b>~</b>	<b>~</b>	<b>~</b>		Not compatible with 8.0

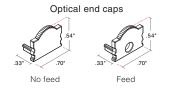
### \*Not recommended for use with optical lenses

### Length (in) Add to nominal LED length for fixture length

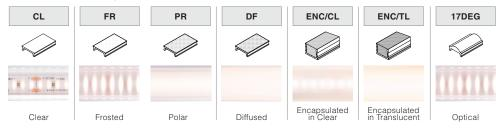


#### **End Caps**

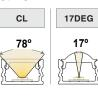




#### **Lens** with LED visibility



#### **Cut Off**



### **Type**



