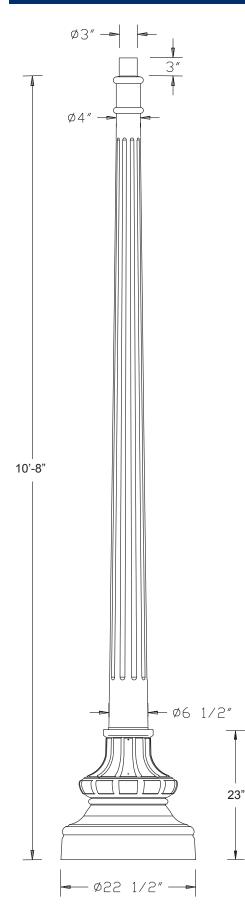
POLE P407-CC



DESCRIPTION

The pole shall consist of a one-piece base cover and a shaft. The base cover shall be circumferentially welded to the shaft. The base shall be round in shape. The castings shall be of uniform wall thickness with no warping or mold shift-ing and shall be formed true to the original pattern with complete detail. The shaft shall be made of cast aluminum with 10 flutes and shall taper from 6-1/2" at its bottom to 4" at the top with minimal wall thickness of 3/8".

DIMENSIONS

The pole shall be 10'-8" in height. The base shall be 22-1/2" in diameter.

The pole shall be supplied with a sturdy steel template and with 4 hot dipped galvanized 3/4" x 24" long "L" type anchor bolts with two nuts and two washers each. These will install on a 16" bolt circle with anchor bolts extending 3" above the ground level. An optional 3"H x 4"OD tenon is available for fixture mounting. Custom tenon sizes may be available. A 4-1/2" x 10" x 9H" service door shall be located in the base at 17" to center from the bottom of pole.

FINISH

MOUNTING

All applicable parts shall receive a standard electrostatically applied thermoset polyester powder coat smooth semi gloss finish with a four part corrosion inhibiting process.



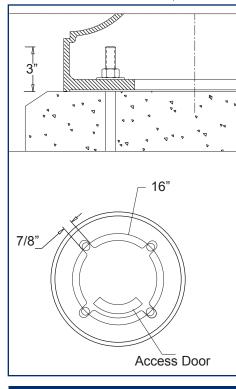
Heritage Casting & Ironworks

(800) 267-3175 (905) 238-2648 1280 Fewster Drive Mississauga Ontario L4W 1A4 Canada Fax (905) 238-9060 Email sales@hcilighting.com

WEB www.hcilighting.com

COLOR AND OPTIONS

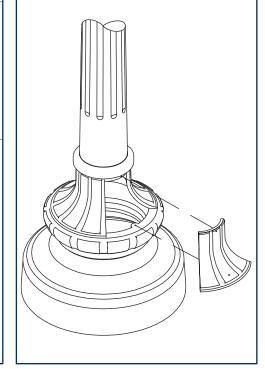
There are five standard RAL colors to choose from: Black 9011, Green 6005, Bronze 8019, Grey 7012 and White 9016. Custom colors are available for an upcharge. A variety of options is available. For more information please see the *Finishes* and *Options* sections.



EPA INFORMATION

Model number	Height (ft)	Wall thickness (in)	Diameter (in)		PA rating 90 mph (sq.ft)	100 mph (sq.ft)	
P407-CC	10.67	0.375	4 - 6 1/2"	46.43	37.14	30.23	

HCI, Ltd. neither designs nor recommends concrete footing size



OPTIONS

Pole Finish Optio	ns
SS1-CM single clamp-on street sign	
BA1H-BBM single bolt-on break-away 24"L banner arm with hog ring	
BA1-BBM single bolt-on break-away 24"L banner arm	
BA1H-CM single clamp-on 24"L banner arm with hog ring	
BA1H-BM single bolt-on 24"L banner arm with hog ring	
BA1-CM single clamp-on 24"L banner arm	
BA1-BM single bolt-on 24"L banner arm	
GFI GFI receptacle	
DRT double receptacle	
SRT single receptacle	

Ordering Sequence Example:										
Luminaire	Fitter	Diffuser	Light Source	Voltage	Optical System	Arm	Configuration	Pole	Finish	Options
F100-L	B4	FPC	150HPS	120V	LV-L5	A307	2A	P407-CC	RAL9011	SRT
© 2002 HCI VER. 6 Illustrations are copyrighted. Unauthorized reproduction is prohibited. Specifications are subject to change without notice.										