Project Name:	Type:
Part Number:	Date:



SPECIFICATION FEATURES

- Mechanical Die cast aluminum heat sink, Polycarbonate trim, Smooth diffuse polycarbonate lens. Galvanized steel bracket mounts to industry standard 4" junction boxes from below the ceiling.
- Electrical Universal 120-277V or 120V only, 50/60 Hz drivers available. Universal voltage, 0-10V drivers are dimmable to 5%. 120V drivers are dimmable to 10% using TRIAC or ELV dimmers.
- Optical Edge lighting technology featuring a PMMA light guide plate and smooth polycarbonate lens ensures an even light emitting surface. 110° beam angle. Using SelectKelvin technology, field select color temperature between 3000K/3500K/4000K with a minimum of 90 CRI.
- Thermal Die cast heat sink maximizes passive thermal management and achieves a L70 rated lifetime of 50,000 hours. Ambient temperature rated from -22°F to 95°F (-30°C to 35°C).
- Compliance and Warranty ETL Classified and Listed for wet locations. Certified air-tight per ASTM 283-04. IC Rated for direct contact with insulation. Complies with FCC 47CFR Part 15B consumer limits for EMI/RFI emissions. Compliant with NFPA® 70, NEC® Section 410.16 (A)(3) and 410.16 (C)(5). 5 year parts warranty for complete fixture.















BENEFITS

- Installs almost anywhere with Air-Tight, IC and Wet Location ratings
- Three mounting options, with J-box, recessed housing or direct ceiling
- Field selectable CCT
- 0-10V or 120V dimmable

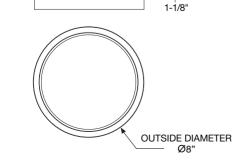
APPLICATIONS

- Commercial Offices, Common Areas, Vestibules, Storage Closets
- Residential Bathrooms, Laundry Rooms, Kitchens, Closets, Garages
- Hospitality Hallways, Bathrooms, Bedrooms, Storage Rooms

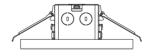
ORDERING INFORMATION					
Series	Size	CRI	ССТ	Dimming	
♂3N1 3 N 1	₹ 7 7" 1000lm	✓ 90 CRI 90	CCTS Selectable CCT 3000/3500/4000K	DIM120V 120V Forward and Reverse Phase Dimming	
				☐ DIM010UNV Universal 120-277V, 0-10V dimming	

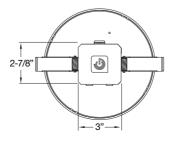
LINE DRAWINGS



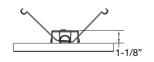


SHOWN WITH 3N1/ACC/JBOX





SHOWN WITH 3N1/ACC/56CAN

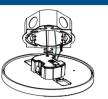


Ceiling Cutout				
Minimum	Maximum			
Ø4-3/8"	Ø6-1/2"			



INSTALLATION METHODS

Junction Box Mount



5/6" Recessed Housing

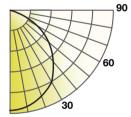




TECHNICAL INFORMATION						
Dimming	Input Voltage	Input Frequency	Input Current	Input Power	THD Power	Power Factor
DIM120V	120V	50 / 60Hz	0.101A max	14W	<20%	>0.9
DIMOTOWINIV	120V	E0 / 60H=	0.115A max	14W	<20%	. 0.0
DIM010VUNV	277V	50 / 60Hz	0.055A max	1477	<20%	>0.9

PHOTOMETRY

3N1/7/90/CCTS/DIM120V (3500K Selected)



Lumens: 1,143 lm CBCP: 349 cd Power: 13.6 W Efficacy: 84 lm/W CRI: 90+

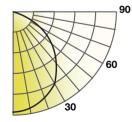
Spacing Criteria: 1.27 Beam Angle: 114°

Candlepower Distribution			
Angle (°)	Average (cd)		
10	388		
20	369		
30	339		
40	296		
50	240		
60	176		
70	110		
80	46		
90	0		

Initial Footcandles					
Height (ft)	Fc	Diameter (ft)			
8	9	24.8			
10	6	31.0			
12	4	37.2			
14	3	43.4			
16	2	49.6			

Zonal Lumen Summary					
Zone	Lumens	%Fixture			
0-30	308	27%			
0-40	507	45%			
0-60	900	79%			
0-90	1,143	100%			

3N1/7/90/CCTS//DIM010UNV (3500K Selected)



Lumens:1,021 lm **CBCP**: 349 cd Power: 12.8 W Efficacy: 80 lm/W CRI: 90+

Spacing Criteria: 1.29 Beam Angle: 114°

Candlepower Distribution				
Angle (°)	Average (cd)			
10	349			
20	238			
30	302			
40	263			
50	215			
60	157			
70	98			
80	41			
90	0			

Initial Footcandles					
Height (ft)	Height (ft) Fc				
8	8	24.3			
10	5	30.3			
12	4	36.4			
14	3	42.5			
16	2	48.5			

Zonal Lumen Summary					
Zone	Lumens	%Fixture			
0-30	274	27%			
0-40	452	45%			
0-60	167	79%			
0-90	1,021	100%			



NOMINAL PERFORMANCE						
		3N1/7/90/CCTS/DIMxxxx				
CCT	300	3000K 3500K 4000K				00K
Dimming	120V Dimming 0-10V 120V Dimming 0-10V 120V Dimming 0-1				0-10V	
Output	13.7W	13.3W	13.6W	12.8W	13.9W	12.9W
Lumens	1,081	966	1,143	1,021	1,149	1,033
LPW	79	73	84	80	82	80

ACC	ESSORY OR	DERING INFORMATION		
Product	Model	Description	Pictures	Dimension
35472	3N1/TRM/7/BL	7" 3N1 - Black Trim		Ø8"
35473	3N1/TRM/7/BZ	7" 3N1 - Bronze Trim		11/16"
35474	3N1/TRM/7/BN	7" 3N1 - Brushed Nickel Trim		
35479	3N1/ACC/56CAN	5-6" Can Installation Accessories		
35480	3N1/ACC/JBOX	Direct Mount Accessory J-Box		2-7/8"
98003	23EMDRIVER	California Title 20 Compliant 23W Emergency LED Driver (Field Installation)		2-3/16" 2-3/16" 24-3/8" 24-3/8" 24-3/8"



ORDERING GUIDE	
Product	Model
35463	3N1/7/90/CCTS/DIM120V
35467	3N1/7/90/CCTS/DIM010UNV

Note: All rights reserved. All sizes and specifications are subject to change at any time without notice.