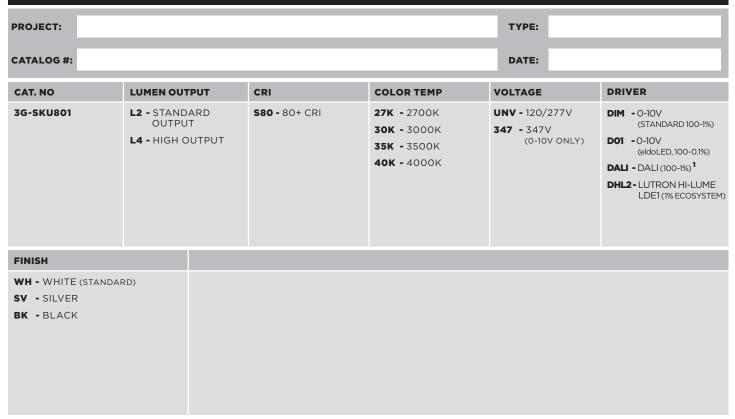


# 3G-SKU801


8" SQUARE KUBO SURFACE MOUNTED

Featuring a white sandblasted acrylic diffuser with mitered corners Proprietary LED source fully saturates the hand fabricated acrylic Evenly illuminated sides with distinctive lines Standard and high lumen output options Suitable for ceiling or wall applications 1% dimming standard with several remote driver options

# ORDERING INFORMATION



1 DALI-2 (Type 6) provided as standard. Please consult factory for DALI (Type 8) options





((Tb)



## 8" SQUARE KUBO - SURFACE MOUNTED

## PERFORMANCE CHART (BASED ON 80+ CRI AND 3500K SOURCE)

LED SYSTEM	DELIVERED LUMENS	SYSTEM WATTS	EFFICACY (LPW)
L2 - STANDARD OUTPUT		.5	
L4 - HIGH OUTPUT			ARY
	сст	Multiplier	

		•
LUMEN OUTPUT	2700K	0.94
ADJUSTMENT	3000K	0.97
FACTORS	3500K	1.00
	4000K	1.01





# TECHNICAL

#### HOUSING

White sandblasted acrylic diffuser with mitered corners Fixture collar made from cold rolled steel with powder coated finish 24 gauge LED reflector with high reflectance white powder coated finish Standard polyester powder coated matte white finish. Optional finishes available

## ELECTRICAL

Standard 0-10V, constant current drivers with 100-1% dimming range and >0.9 power factor Standard 120/277V universal voltage drivers. Optional 347V, 0-10V drivers Lutron EcoSystem and eldoLED DALI options available with 100-1% dimming range All drivers are integral and easily accessible through luminaire aperture

## LED SYSTEM

Proprietary LED system with color consistency <3 SDCM Available in 27K, 30K, 35K, and 40K Standard 80+CRI L90 >60,000 hours 5 Year Warranty

#### MOUNTING

Fixture collar mounts to a standard junction box Suitable for various ceiling applications (see mounting details) Suitable for various grid ceiling applications (see mounting details)

## LISTING

ETL listed and tested to cUL standards. Suitable for dry or damp locations

#### WARRANTY

5 Year Warranty on LED and drivers

Manufacturer 1 Year Warranty for defects in material and workmanship under normal use Ambient temperature at fixture should not exceed 25°C

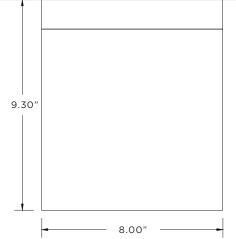




#### 8" SQUARE KUBO - SURFACE MOUNTED

# DRAWINGS AND DIMENSIONS





## MOUNTING

