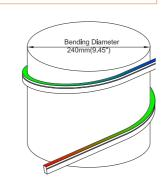


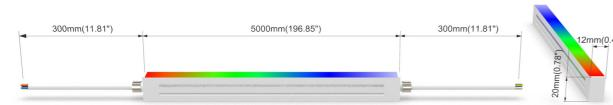
UNIO NEON 1220 SV RGB

- -Side view, horizontal bending with radius of 120mm / 4.72".
- -DC24V,Cross section size 12mm x 20mm /0.47" x 0.79" (W x H).
- -IP67 protection with high performance silicone, UV resistant, solvents resistant.
- -30M/reel maximum. Max. Run length refers to single side feed in serial connection.
- -Easy to be cut and reconnected at project sites. Custom length are available as well.
 -Offer millions of colors using red-green-blue color mixing.

Product Benefits:

- -Homogeneous light effect & high light efficiency.
- -Extremely durability and flexibility thanks to high performance materials.
- -Not just good-looking but also weatherproof.





Electrical data

Voltage	DC24V (23.5V _{min} , 24.5V _{max})
LED PIN Temperature	Max. 59.4°C /138.92°F
Storage Temperature	-25°C /-13°F _{min} , 60°C /140°F _{max}
Ambient Temperature	Ta _{min} =-25°C /-13°F; Ta _{max} =35°C /95°F@11W
	Ta _{max} =50°C /122°F@3.75W(Single Color)
Power(W/m W/ft)	11/3.4
Efficacy(lm/W)	18.2

ССТ	LM/Mtr	Max. Watt (W/M)	Max. Run Length (M)	Unit Cut (MM)
R	41	3.7	13	62.5
G	140	3.7	13	62.5
В	23	3.7	13	62.5
RGB	200	11	13	62.5



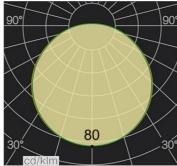













Important notice

- -The given data are typical values due to the tolerances of the production process and the electrical components, values for light output and electrical power can vary up to 10%.
- -The given color temperature is neon flex (after extrusion) color temperature. -Standard cable length is 30cm, if longer cable required, please contact us.
- -Male and female connectors are available if needed.
- -It is IK08 rated. Please use protection materials if it is walk over application.



Order code

SERIES NAME	COLOR	LENGTH	POWER	CABLE ENTRY
LNS RGB	RGB	05000=5M/196.85"	011=11W	F=FRONT
				S=SIDF



Front Cable Entry

Suitable for power feed in or straight connection. Do not bend down or aside too sharp.

Side Cable Entry

It can achieve perfect seamless light connection if the cabling space is allowed on the side.



Bottom Cable Entry It can achieve perfect seamless light connection if the cabling

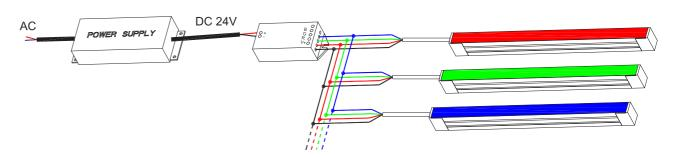
Eg: LNS RGB-03500-015-F: LINIO NEON 1220 SV RGB, 3.5M/ reel,15W/M,Front cable entry.

Accessories

Art.#	Description	Picture	Art.#	Description	Picture
SC002	1m anodized aluminium channel for LINIO NEON 1220 SV		MF019	Extension connectors, 1m IP67, 4PIN	20
M0003	Clips 20mm 316L (Clip required every 25cm, stainless steel)		MF020	Extension connectors, 5m IP67, 4PIN	
E0004	End cap with 30cm cable 4PIN for LINIO NEON 1220 SV RGB	1	XLG-150- 24-A	PSU 24V/150W IP67, Non- dimmable, White, 100-305V supply	
E0005	Closed end cap for LINIO NEON 1220 SV RGB		ELG-150- 24B	PSU 24V/150W IP67, 3 in 1 dimming function, White, 100- 305V supply	
G0002	Silicone glue		ELG-150- 24DA	PSU 24V/150W IP67, DALI control technology, White, 100- 305V supply	
MF018	Male and female connectors, 30cm IP67, 4PIN		M6+M3- 3A	RGB Controller, DC24V, 3A*3Channel, Max 9A IP20, Support remote control	

B=BOTTOM

Wiring connection



Application



Where to use the product?


LINIO NEON 1220 SV RGB lets you open up a word of colors possibilities through red-green-blue color mixing, allowing for an endless number of possibilities. A extremely flexible, cuttable Neon flex of LEDs, it provides with diffused light without visible spots, leaving you free to follow your light inspiration and create all kinds of shaped lighting with ease.

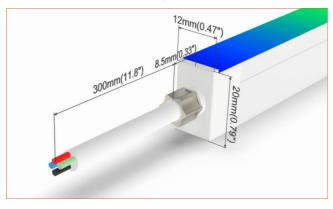
This is an awesome product for commercial, residential, architectural, and decorative purposes. You can use it in Restaurants, Airports, homes, shopping malls, custom signage, handrails......countless application places, open up your imaginations!!!

2


Beamever

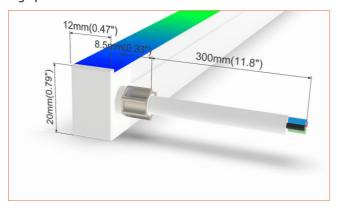
Front Cable Entry
Suitable for power feed in or straight connection. Do not bend down or aside too sharp.






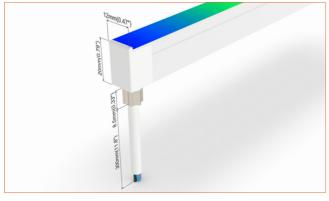
Side Cable Entry It can achieve perfect seamless light connection if the cabling space is allowed on the side.






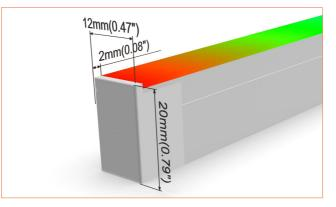
Bottom Cable Entry It can achieve perfect seamless light connection if the cabling space is allowed from the bottom.






Closed end cap Elegant injecting closed end cap in same size as neon flex body.





cable entry.



Front double wire end: 30cm cable from two ends, front


Front single wire end: 30cm cable from one end, front cable entry.



Side double wire end: 30cm cable from two ends, side cable entry.




Side single wire end: 30cm cable from left one only (side cable entry), other end with closed end cap.



Bottom double wire end: 30cm cable from two ends, bottom cable entry.

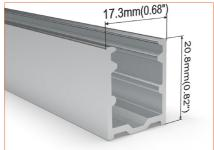


Bottom single wire end: 30cm cable from left one only (bottom cable entry), other end with closed end cap.



Beamever





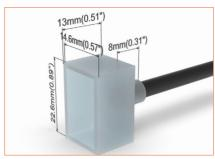
SC002 Straight aluminium channel Length 1mtr





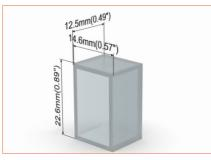
M0003 Stainless steel mounting clip





E0004 End cap with 30cm cable





E0005 Closed end cap

