Ameron™

Contemporary Series 1C6 / 0C6 Round Poles

Available in base plate and embedded styles

Our 1C6 and 0C6 poles are ideal for street lighting, recreation areas, parking lots, walkways and security lighting. Application can be post top or side mounted.

Features and Benefits

- Prestressed steel and highest quality concrete are centrifugally cast for ultimate strength, durability, and vibration resistance
- Natural stone and terrazzo aggregates maintain a like-new appearance with virtually no maintenance
- Conforms to applicable sections of ACI, AASHTO, ASTM and IBC standards
- Exclusive 10-year warranty

Colors and Finishes

A wide range of standard, pre-formulated and custom colors are available. The concrete shafts are lightly blasted to expose the texture and color of the natural stone. See separate Aggregates and Finishes sheet for details. We offer Amershield™, a premium graffiti-resistant coating, as well as other durable sealers and protectants that further enhance colors, protect the concrete surface and aid in the removal of graffiti.

Durability with a classic touch.

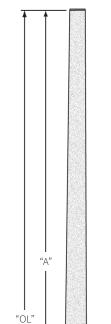


For further information contact us at: 1.800.552.6376



Ameron™ Contemporary Series 1C6 / 0C6 Round Poles

Top O.D.



Base Plate Style - Information

Catalog Number	Pole Height "A"	Top O.D.	Base O.D.	Anchor Bolt	Bolt Circle	Base Plate (SQ)	Ultimate G.L. Moment (ft. Lbs.)	Pole Weight (lbs.)
1C612	12'-1"	4%16"	63/16"	3/4" x 18" x 4"	9¾"	10"	8,800	285
1C613	13'-1"	43/8"	63/16"	3/4" x 18" x 4"	9¾"	10"	8,800	335
1C614	14'-1"	41/4"	63/16"	3/4" x 18" x 4"	9¾"	10"	8,800	345
1C616	16'-1"	4"	6¾16"	3/4" x 18" x 4"	9¾"	10"	8,800	370
1C618	18'-1"	4"	6½"	3/4" x 18" x 4"	9¾"	10"	10,000	420
1C620	20'-1"	43/8"	6¾"	3/4" x 18" x 4"	9¾"	10"	11,200	490
1C623	23'-1"	4"	73/16"	1" x 36" x 4"	12½"	12"	13,000	560

Embedded Style - Information

Catalog Number	Pole Height "A"	Top O.D.	Bottom Dia.	Embedded Depth "B"	Overall Length "OL"	Ultimate G.L. Moment (ft. Lbs.)	Pole Weight (lbs.)
0C612	8'-9"	49/16"	6¾16"	3'-3"	12'-0"	7,400	265
0C613	9'-9"	43/8"	6¾16"	3'-3"	13'-0"	7,400	315
0C614	10'-9"	41/4"	6¾16"	3'-3"	14'-0"	7,400	325
0C616	12'-6"	4"	6¾16"	3'-6"	16'-0"	7,400	350
0C618	14'-0"	4"	6½"	4'-0"	18'-0"	8,050	400
0C620	16'-0"	43/8"	6¾"	4'-0"	20'-0"	9,000	420
0C623	18'-9"	4"	73/16"	4'-3"	23'-0"	10,500	540
0C628	23'-1"	41/4"	81/8"	5''-0"	28'-1"	14,100	640

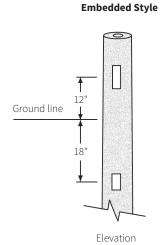
Specifications: Use Contemporary Specifications.

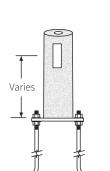
Colors and finishes: Fillmore mix colors.

Luminaire mounting: See technical-mounting options section for more information.

Anti-graffiti and sealer: Optional coatings available for added protection.

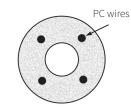
Ground line "B" Single cable entrance



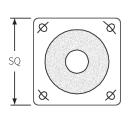


Base Plate Style

Elevation See recommended "capping details"



Shaft cross section detail



Slotted base plate prestressed to pole

For further information contact us at: 1.800.552.6376

