
KURV-BK-RGBW Q-CAP Flexible Fixtures







R@HS

Designed to be discreet. Bring dark surfaces to light with a flexible light source that blends in.

- · The fully encapsulated black exterior provides optimal concealability for façade, ceiling, and outdoor applications
- Features a disguised appearance with the same superior results as the standard KURV
- A 10" side bend radius allows for even greater continuous lines of light perfect for illuminating dark contours and curves
- Features a parabolic curve, which distributes asymmetrical light with an internal reflector
- Perfect for interior and exterior applications
- Compatible with precision-engineered black plastic clips and mounting channels
- Encapsulation is available in a clear or translucent polyurethane

Output [Calculated L70 = 40000 hours]

Tested for KURV-BK-RGBW-PL-DRY

SO Standard Output

ССТ	LM/FT	Wavelength	Circuit Wattage
Red	32	633	1.3
Green	95	513	1.5
Blue	28	464	1.5

ССТ	LM/FT	CRI Ra	CRI R9	TM30 Rf	TM30 Rg	Circuit Wattage
2700K	85	92	67	87	105	1.7
3000K	93	93	69	89	102	1.7

Dimensions



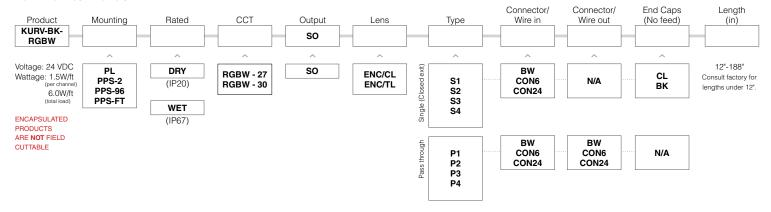
Profile (Standard)

Wiring Detail



Available in 4" increments from 12"-188"

Part Number Builder



- BW comes in standard 24"- request custom length (Max 120") by writing it in inches next to "BW" in the order code box (ex. BW48)
- Connector/Wire In or Out not needed to specify product. Standard configuration is type S1, Connector/Wire In: BW & Connector/Wire Out: N/A with black end caps (BK)



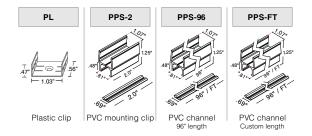
- 5 year warranty
- Field modifications are not covered under Q-Tran warranty
- Side Bend

- IK10 impact rated
- Data subject to change, all data has +/- 5% tolerance
- PPS-FT is to be cut at Q-Tran to requested length

KURV-BK-RGBW Q-CAP Flexible Fixtures

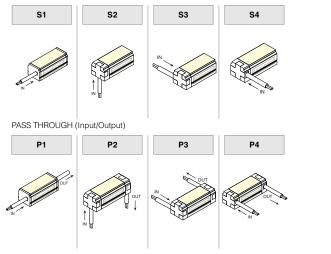


Mounting NOTE: 2 plastic clips provided per first 12", 1 for each additional 12". Other mounting styles incur additional charge, see price guide for details.





SINGLE (Input only)

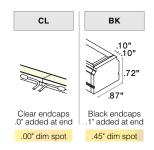


Bend Radius

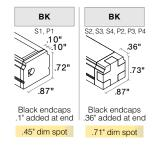


Side bend 10" bending radius

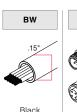
End Caps (No Feed)



End Caps (With Feed)



Connector/Wire - In/Out



CON6 Black Connector 6"



