

RLW

REVALUME™ LINEAR WRAP

DATE:	LOCATION:
TYPE:	PROJECT:
CATALOC #:	
CATALOG #:	

FEATURES

- Uninterrupted ribbon of light for single or row mount applications
- Optional integral emergency battery pack
- · Decorative injection molded ABS material endcaps
- Modular replaceable LED boards and driver accessible for future maintenance or upgrades
- · Surface mount, stem mount or cable mount
- DLC® (Design Lights Consortium) Qualified, with some Premium Qualified configurations - see www.designlights.org









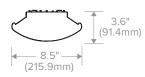




CONTROLS TECHNOLOGY







END VIEW (ALL SIZES)

SPECIFICATIONS

CONSTRUCTION

- Housing, and wireway are formed from code-gauge steel
- Back of housing knockouts are provided for electrical access and mounting
- Decorative injection molded ABS material endcaps

SHIELDING

 Round frosted acrylic lens offers a smooth appearance and even light distribution

FINISH

 White painted parts are treated with a five-stage phosphate bonding process and finished with high reflectance baked enamel

ELECTRICAL

- Long-life LEDs are rated for 60,000 hours at L80 lumen maintenance
- Driver options include fixed output for on/ off function, step dimming (high/low/off), or continuous 0–10V dimming
- Superior drivers and long-life LEDs provide quality illumination for prolonged service life. Drivers < 10% THD at 120V, power factor > 0.95

CONTROLS

- Optional SpectraSync[™] offers two modes of tunable white solutions and integrates seamlessly into a variety of control systems
- NX Lighting Controls provides options for standalone and networked integrated sensor with wired or wireless connectivity for NX system deployments

CERTIFICATION

- All luminaires are built to UL 1598 and 2108 standards, and bear appropriate CSA labels.
- · Damp location labeling is standard
- CSA certified to UL 924 standards with battery pack or DTS (Dimming Bypass Module) options
- Adheres to LM79, LM80, and TM21 industry standards
- The DTS, Dimming Bypass Module, is for emergency circuit control loads including sensors and wireless systems CSA certified to UL 924. See page 6 for wiring diagram.

CERTIFICATION (CONTINUED)

 This product qualifies as a "designated country construction material" per FAR 52.225-11 Buy American-Construction Materials under Trade Agreements effective 06/01/2020.

WARRANTY

• 5 year warranty

KEY DATA				
Lumen Range	1513–14711			
Wattage Range	12–112			
Efficacy Range (LPW)	115–144			
Reported Life (Hours)	L80/60,000			







REVALUME™ LINEAR WRAP

DATE:	LOCATION:
TYPE:	PROJECT:
CATALOG #	

Example: RLW4-40ML-FAW-EDU

ORDERING GUIDE

CATALOG #

RLW				_					_	FA	w
Mode	ı	Si	ze		Color To	emp	Nomir	nal Lumens²		Shielding	Distribution
RLW	Revalume™	2	2'		30	3000K	XW	4' (2700), 8' (5400)³		FA Frosted Acrylic	W Wide
	Linear	4	4'		35	3500K	VW	2' (1600), 4' (3400), 8' (6800) ³			
	Wrap	8	8'		40	4000K	MW	2' (2200), 4' (3800), 8' (7700) ³			
					50	5000K	LW	2' (2600), 4' (4200), 8' (8500) ³			
					2750T	2700K–5000K SpectraSync™ Tunable White¹	ML	2' (3400), 4' (5300), 8' (9800) ³			
					2765T	2700K-6500K SpectraSync™ Tunable White¹	HL	2' (3800), 4' (6000), 8' (11,800) 4			
							VL	2' (4500), 4' (7800), 8' (14,200) 4			

				_				
Driver		Volt	age		Option	s	Control O	ptions ²⁴
E	Fixed Output	U	120-277V		ELL14	Emergency Battery Pack, 1400 Lumens ^{6, 24}	BTSMP St	<u>andalone</u>
ED	0-10V Dimming	347	347V		GTD	Generator Transfer Device 7	BTSO12F	Bluetooth® Programmable, BTSMP-OMNI
ED1	0-10V 1% Dimming				DTS	Dimming Bypass Module ⁸		PIR Occupancy Sensor with Automatic Dimming Photocell and 360° Lens
EDD	0-10V Dim-to-Off				GLR	Fast Blow Fuse	NY Conne	ect Wireless
ESD	Step Dimming				INT	Intermediate (provides ends with wiring access for	NXCS	NX Connect NXC-WI720 Wireless Indoor
LUTH	Hi-lume 1% EcoSystem					continuous row mounting) 9, 10, 11, 12, 13	IVACS	Occupancy & Photocell Sensor 22, 23
	LED driver with Soft- on, Fade-to-Black				EOR	End of Row (provides end wiring access for continuous row mounting) 10,11,12,13	NX Wirele	<u>ss</u>
	dimming technology				MST	MASTER fixture that controls one or more SATELLITE	NXWOM	NX Networked Wireless Enabled Integral
DALIP	DALI Power Bus 5					fixtures in a continuous row application 10,11,12,14,15,16,17,		NXSMP2-OMNI PIR Occupancy Sensor with Automatic Dimming Photocell and
					SAT	SATELLITE fixture controlled by MASTER fixture in a		Bluetooth Programming 18
						continuous row application ^{10, 11, 12, 15, 16, 17, 18}	Third-Part	y Control Options
							LVR	Lutron Vive Integral Fixture Control DFCSJ-OEM-RF (RF only) 19, 20, 21
							LVS	Lutron Vive Integral Fixture Control
Access	ories (Order Separately)							DFCSJ-OEM-OCC (RF with daylight and occupancy sensing) 19, 20, 21
RLV	WWG2 2' Wire Gua	d					ODPG	Occupancy and Daylight Sensors
RL	WWG4 4' Wire Guar	d						w/ Grouping, Philips SNS200 19, 21
S18	18" Stem, Ca	nopy						

Notes:

SS18

- Only available with FD driver
- Nominal Lumens. Refer to performance tables for exact values and available lumen outputs for fixture
- RLW4' & RLW8' lumen packages XW ML qualified up to 40°C
- RLW4' & RLW8' lumen packages HL & VL qualified up to 35°C
- DALIP only available when LVS, LVR or ODPG control options are selected

18" Swivel Stem-45°Swivel CM24SCF3-KIT 24" Adjustable Cable Mounting Kit, 3-wire feed CM48SCF3-KIT 48" Adjustable Cable Mounting Kit, 3-wire feed

- For compatibility with Dual-Lite LiteGear® inverters in lieu of installed battery pack, contact Lighting 6 representative. Not available with 2'
- Available for universal voltage and fixed output driver options only
- For emergency circuit control loads including sensors and wireless systems CSA certified to UL 924. Only available with 0-10V drivers. Universal voltage only. See page 6 for wiring diagram 8
- Suspension support required at every fixture coupling; see Mounting Accessories Guide
- 10 Not available with DTS, GTD or ATSD
- 11 All fixtures in a row must be the same driver type and voltage
- Includes quick-connect wiring harness

- 13 A row-connector kit will be included with each fixture when EOR or INT is selected
- 14 MST option not available with INT row position
- 15 Multiple SAT fixtures can be controlled by one MST fixture. Any one SAT fixture can have no more than one connected MST fixture
- 16 NX is supported for this application, consult Brand for use with other controls systems
- 17 Not available with LUTH

NX In-Fixture Control Options:

18 Only available with ED and ED1 drivers. Universal voltage only

Third-Party Control Options:

- 19 LVS, LVR and ODPG only available with DALIP driver option
- 20 VIVE is a trademark of Lutron Electronics Co., Inc.
- 21 Not available with SpectraSync (2750T or 2765T)

NX Connect Wireless

- 22 NX Connect devices can be configured using the NX Connect Mobile App, available on Apple App Store
- 23 NX Connect devices are not compatible with NX Wireless and NX Wired Options

All Controls

24 Minimum ambient temperature: 0°C (32°F)







DATE:	LOCATION:
TYPE:	PROJECT:
CATALOG #:	

CONTROLS

 $\underline{SpectraSync^{\tiny{\texttt{M}}}\ Color\ Tuning\ Technology:}$ Control your space based on the needs of the application, specific activities throughout the day and preferences of the occupants with distinct SpectraSync™ Color Tuning Technologies.



SPECTRASYNC COLOR TUNING TECHNOLOGY				
Mode	Kelvin Range	Description		
Tunable White	2700K-5000K 2700K-6500K	Offers users the ability to tailor CCT to their personal preference, enhancing task visibility, material and colors or the aesthetics of the space		







DATE:	LOCATION:
TYPE:	PROJECT:
CATALOG #:	

DELIVERED LUMENS

FIXTURE	COLOR	LUMENS	WATTS	LPW
	3000K	1513	11.6	130
	3500K	1541	11.6	133
RLW2-VW	4000K	1559	11.6	134
	5000K	1612	11.6	139
	3000K	2020	16.3	124
	3500K	2057	16.3	126
RLW2-MW	4000K	2082	16.3	128
	5000K	2152	16.3	132
	3000K	2553	22.1	116
	3500K	2600	22.1	118
RLW2-LW	4000K	2631	22.1	119
	5000K	2720	22.1	123
	3000K	3297	26.6	124
	3500K	3357	26.6	126
RLW2-ML	4000K	3397	26.6	128
	5000K	3511	26.6	132
	3000K	3594	29.5	122
	3500K	3660	29.5	124
RLW2-HL	4000K	3704	29.5	126
	5000K	3828	29.5	130
	3000K	4354	37.2	117
	3500K	4434	37.2	119
RLW2-VL	4000K	4487	37.2	121
	5000K	4638	37.2	125
	3000K	2711	19.5	140
	3500K	2673	19.4	138
RLW4-XW	4000K	2705	19.4	139
	5000K	2755	19.4	142
	3000K	3275	25.2	130
RLW4-VW	3500K	3335	25.2	132
RLVV4-VVV	4000K	3375	25.2	134
	5000K	3488	25.2	138
	3000K	3854	28.8	134
RLW4-MW	3500K	3925	28.8	136
KEVV4-IVIVV	4000K	3972	28.8	138
	5000K	4106	28.8	143
	3000K	4174	33.9	123
RLW4-LW	3500K	4251	33.9	125
	4000K	4302	33.9	127
	5000K	4447	33.9	131
	3000K	5128	40.4	127
RLW4-ML	3500K	5222	40.4	129
	4000K	5285	40.4	131
	5000K	5462	40.4	135







DATE:	LOCATION:
TYPE:	PROJECT:
CATALOG #:	

DELIVERED LUMENS

FIXTURE	COLOR	LUMENS	WATTS	LPW
	3000K	5553	48.1	115
DIWA III	3500K	5655	48.1	118
RLW4-HL	4000K	5723	48.1	119
	5000K	5915	48.1	123
	3000K	7510	55.9	135
DIMANI	3500K	7645	55.9	137
RLW4-VL	4000K	7767	55.9	139
	5000K	8024	55.7	144
	3000K	4989	39	128
DI WO VW	3500K	5080	38.8	131
RLW8-XW	4000K	5141	38.8	132
	5000K	5314	38.8	137
	3000K	6397	50.4	127
RLW8-VW	3500K	6514	50.4	129
KLVV8-VVV	4000K	6592	50.4	131
	5000K	6814	50.4	135
	3000K	7157	57.6	124
DI WO MW	3500K	7288	57.6	127
RLW8-MW	4000K	7375	57.6	128
	5000K	7623	57.6	132
	3000K	8349	67.8	123
RLW8-LW	3500K	8502	67.8	125
KLVVO-LVV	4000K	8604	67.8	127
	5000K	8893	67.8	131
	3000K	9525	80.8	118
RLW8-ML	3500K	9700	80.8	120
KLVVO-IVIL	4000K	9816	80.8	121
	5000K	10146	80.8	126
	3000K	11106	96.2	115
RLW8-HL	3500K	11310	96.2	118
KLVVO-FIL	4000K	11446	96.2	119
	5000K	11830	96.2	123
	3000K	13811	111.8	124
RLW8-VL	3500K	14064	111.8	126
WEAAO-AE	4000K	14233	111.8	127
	5000K	14711	111.4	132







REVALUME™ LINEAR WRAP

DATE:	LOCATION:
TYPE:	PROJECT:

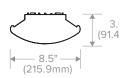
CATALOG #:

DIMENSIONS

FIXTURE HEIGHT (ALL SIZES)



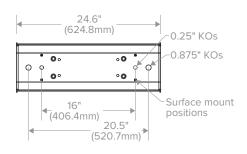
END VIEW (ALL SIZES)



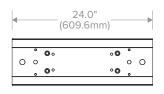
KOs (ALL SIZES)

- 0.25" (1/4") KOs are for CM (Cable Mount) Kits
- 0.875" (1/2") KOs are for wiring and stem mounting

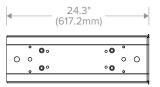
2' SINGLE ASSEMBLY



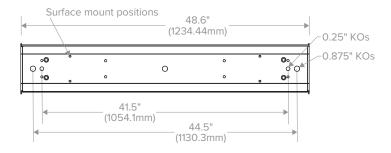
2' INTERMEDIATE ASSEMBLY



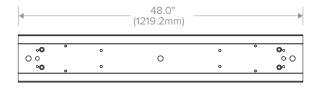
2' END OF ROW ASSEMBLY



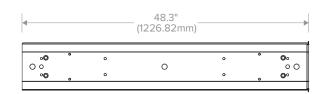
4' SINGLE ASSEMBLY



4' INTERMEDIATE ASSEMBLY



4' END OF ROW ASSEMBLY





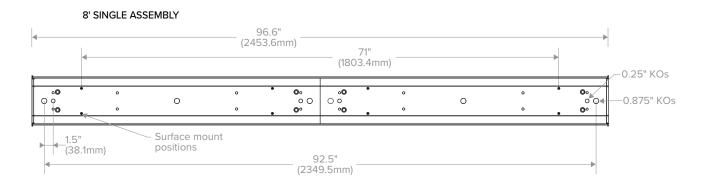




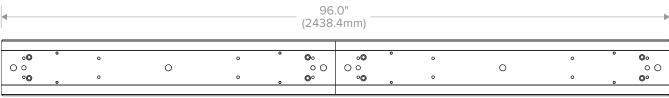
DATE: LOCATION:

TYPE: PROJECT:

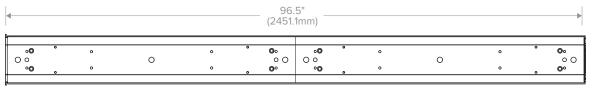
CATALOG #:





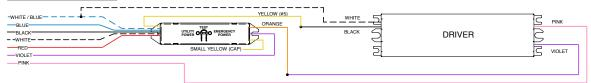


8' END OF ROW ASSEMBLY



ADDITIONAL INFORMATION

DTS WIRING DIAGRAM (0-10V DIMMING DRIVER SHOWN)



WHITE/BLUE	Emergency Neutral
BLUE	Emergency Line
BLACK	Utility Line (Unswitched Hot)
WHITE	Utility Neutral
RED	Switched Hot
VIOLET	Dimming
PINK	Dimming





REVALUME™ LINEAR WRAP

DATE:	LOCATION:
TVDE-	PRO IECT:

CATALOG #:

PHOTOMETRY

RLW4-30XW-FAW-EDU

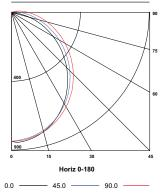
LUMINAIRE DATA

Test No.	18.01231	
Description	Revalume Linear Surface, Wraps 8.5" x 48" with frosted acrylic refractor	
Delivered Lumens	2502	
Watts	19.5	
Efficacy	128	
Mounting	Surface	
Spacing Criterion	0° = 1.21 90° = 1.25	

ZONAL LUMEN SUMMARY

Zone	Lumens	% Lamp	% Fixt.
0-30	646	25.8	25.8
0-40	1051	42.0	42.0
0-60	1841	73.6	73.6
0-90	2431	97.1	97.1
0-180	2502	100.0	100.0

POLAR GRAPH



RLW4-35VW-FAW-EDU

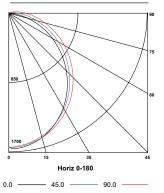
LUMINAIRE DATA

Test No.	18.01221	
Description	Revalume Linear Surface, Wraps 8.5" x 48" with frosted acrylic refractor	
Delivered Lumens	3234	
Watts	40.4	
Efficacy	128	
Mounting	Surface	
Spacing Criterion	0° = 1.21 90° = 1.25	

ZONAL LUMEN SUMMARY

Zone	Lumens	% Lamp	% Fixt.
0-30	1263	25.8	25.8
0-40	2056	42.0	42.0
0-60	3607	73.6	73.6
0-90	4755	97.0	97.0
0-180	4901	100.0	100.0

POLAR GRAPH



RLW4-50VL-FAW-EDU

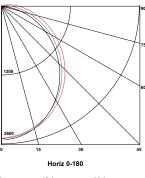
LUMINAIRE DATA

Test No.	18.01234		
Description	Revalume Linear Surface, Wraps 8.5" x 48" with frosted acrylic refractor		
Delivered Lumens	7476		
Watts	55.7		
Efficacy	134		
Mounting	Surface		
Spacing Criterion	0° = 1.21 90° = 1.25		

ZONAL LUMEN SUMMARY

Zone	Lumens	% Lamp	% Fixt.
0-30	1914	25.6	25.6
0-40	3118	41.7	41.7
0-60	5479	73.3	73.3
0-90	7241	96.9	96.9
0-180	7476	100.0	100.0

POLAR GRAPH



- 45.0 **---**90.0 — 0.0 -

