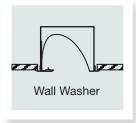




RECESSED Display Wall Wash/Grazer for Plaster or Drywall







Ideal placement is 8" to 12" from the front edge of the fixture to the surface you are lighting, for 8' to 10' ceilings.

## System

Narrow, wall wash/grazer fixtures specifically designed for close placement to the surface to be illuminated (less than 2). The formed, one piece reflectors supply a strong vertical throw of light to smooth the brightness at the top of the wall and provide even, unscalloped illumination.





CATALOG #:

RECESSED Display Wall Wash/Grazer for Plaster or Drywall

## **Specifications**

Narrow, recessed LED wall wash/grazer for Drywall installations. The 2' fixture utilizes two high efficacy, LED modules at 22 watts. The 3' utilizes three modules at 33 watts, the 4' has four modules at 44 watts and the 8' fixture has eight modules at 88 watts. Fixtures utilize Osram PrevaLED® arrays that are 80+ CRI and rated greater than 60,000 hours. Strong vertical throw of light allows the fixture to be placed closer to the wall than a typical wall wash/grazer unit. Use only if you are restricted to close placement to the wall. The one piece, formed reflector is TGIC polyester powder coated in high reflectance matte white. It is easily removable without tools for access to the driver and wiring. The indirect reflector design provides even unscalloped illumination with no glare or view of LEDs from any angle. TGIC polyester powder coated housing is post painted and made of 22 gauge CRS with cover and knock-outs that provide quick wire access to the side or back of the fixture for through wiring. All fixtures are supplied with Luminaire Disconnect. The fixture has extruded aluminum trim.

Continuous Mount - If the drywall fixtures are being mounted in a continuous row add "CC" to the catalog number and provide row configuration, so proper trims may be provided, i.e.: (18) 444W1DW-35-CC for (6) 12' rows.

Rough-In Dimensions = (Entire length of row, add all "B" lengths + 1/2") x 6-5/8"

Dimensions do <u>not</u> apply to Trimless installations. c/CSA/us Damp Location Listed, IC Rated - Made in the USA

## U.S. Patent #9.726.337

## **Options**

120/277 0-10 volt, Osram OT True 1% Dim (Standard) With End Of Life Indicator -EOL With Soft Start -SFT

With Dim To Off -DTO

For Alternate Dimming:

3-wire/Digital, Lutron ECO Systems L3D 1% -DM6 Digital, Lutron LDE 1% -DM8

LDE Standard Features include Soft-On. Fade to Black and Guaranteed 1% Dimming Lower Lumen Output (All Driver Options) -LL\*\*

Osram Sylvania Connected Lighting Module -WLMS\*\*\* Wireless

LFD Must Specify \*

Finish

2700K -27K (90+CRI)

3000K -30K 3500K -35K 4000K -40K 5000K -50K\*\*\*

White (Standard) Anti-Microbial White -MB Custom -Custom

Clear Mini Lens -ML Lens Frosted Mini Lens -MLF Clear Full Lens -FL\*\* † Frosted Full Lens -FLF \*\* † Full Face Clear Lens Plate -FFLP ‡

w/Captive Screws for -FFLP-WS ‡ Diffuse Silver Parallel Blade -LV Louver Mounting

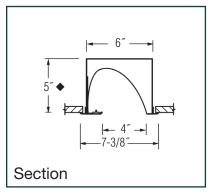
Individual Recessed (Standard) Continuous Gypsum Row (see above) -CC Continuous Slot (no corners) -SLOT

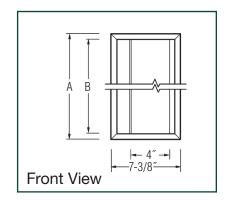
Continuous Slot above ceiling (no corners) -RSLOT (Call factory for custom "recess" height) (Continuous requires row lengths, i.e. (6) 12' Rows)

Reflector Painted White (-W Standard) Gvpsum/Drvwall Installation -TLD Trimless Plaster Installation -TLP

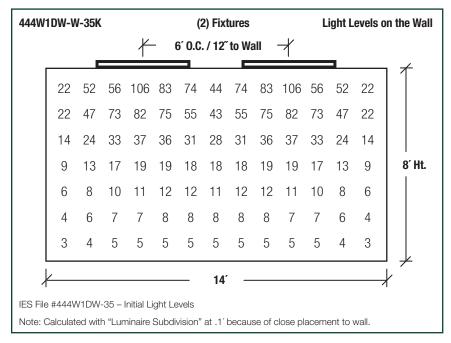
(See TRIMLESS sheet for dimensions)

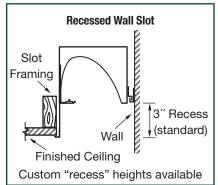
Hospital Grade Features -HG Hospital (FFLP Lens, Gasket; Anti-Microbial Paint)





Model No.	Α	В	Rough-In 6-5/8"x	Lamp ***	*Fixture Lumens
222W1DW-W-(*K)	24-5/16"	22-15/16	" 23-1/2"	(2) 10.8w LEDs	1886
333W1DW-W-(*K)	37-3/8"	36″	36-1/2"	(3) 10.8w LEDs	2829
444W1DW-W-(*K)	48-5/16"	46-15/16	" 47-1/2"	(4) 10.8w LEDs	3772
888W1DW-W-(*K)	97-3/8"	96″	96-1/2"	(8) 10.8w LEDs	7544





- Full Lens Option is held with screws for Continuous Mount and not available for Trimless option.
- \*\*\* Consult Factory.
- † Adds 1/8" to overall Length & Width dimensions.
- ‡ Adds 1" to overall Length & Width dimensions and is not available for Continuous Mount or Trimless.
- ▲ Fixtures are California Title 24 compliant with 2700K LEDs.
- ◆ 6" ht. if provided continuous with DL Series. Note: All LED luminaires are provided standard with dimming and have a 5 year warranty.