louis poulsen

PH 3/2 GLASS TABLE

Designed by Poul Henningsen



Description

The fixture is designed based on the principle of a reflective three-shade system, which directs the majority of the light downwards. The shades are made of hand blown opal three-layer glass, which is glossy on top and sandblasted matte on the underside, giving a soft and diffused light distribution.

Variants	VARIANT NUMBER	COLOR, RAL	W / H / L (IN) / W (LB)
	5744901350	HIGH LUSTRE CHROME PLATED, 900	11.4 / 18.6 / 11.4 IN / 6.5 LB
	5744901512	BLACK METALIZED, 906	11.4 / 18.6 / 11.4 IN / 6.6 LB
	5744901826	BRASS METALLISED	11.4 / 18.6 / 11.4 IN / 6.6 LB

Materials & Finishes

MATERIALS

Base: Black metalized or high lustre chrome plated, brass. Shades: Hand blown white opal glass. Top plate: Black metalized or high lustre chrome plated, spun brass. Stem: Black metalized or high lustre chrome plated, brass.

FINISHES

Black metalized or high lustre chrome plated. White opal glass.

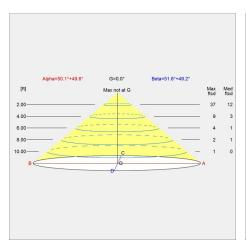
louis poulsen

Mounting

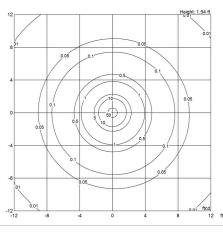
Cord type: Black. Cord length: 10'. Switch: In-line on/off switch provided. For mounting instructions, see download section on the product detail page.

Light distribution diagrams

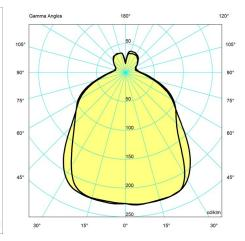
CARTESIAN



ISOLUX



POLAR



Variant Options

For particular variant options, please check our online Product Variants Configurator on the product detail page.

VARIANT NO.	LIGHT SOURCE	VOLTAGE/FRQ	LUMEN	FEATURES	CABLE
5744901350	1x10W G16.5/candelabra	120V	538	-	Black cord
5744901512	1x10W G16.5/candelabra	120V	538	-	Black cord
5744901826	1x10W G16.5/candelabra	120V	538	-	White cord