

Manufactured in the USA - IBEW

PRODUCT LISTED BY A NATIONALLY RECOGNIZED TESTING LABORATORY





Features

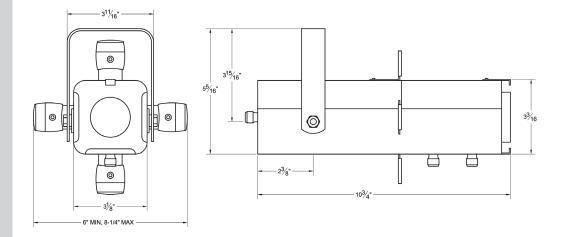
- Long life LED source
- 4-way adjustable framing shutters
- Zoom lens system
- Built-in pattern slot
- · Fully dimmable
- Stock or custom, glass or steel patterns
- Numerous mounting options and accessories
- Weight: 3.6 lbs

LED9P 9W LED Projector



The LED9P is a compact pattern projector that produces intense, sharp or soft edged beams of light. Utilizing an energy efficient LED source, this unit features a unique zoom focusing system that creates various spreads within the same fixture housing. Built-in pattern slots make this unit capable of projecting stock and custom, steel or glass patterns. Available in black, white and silver finishes. Custom colors available by request and at an additional charge.

5 Holt Drive, Stony Point, NY 10980 845-947-3034 www.tslight.com



Replacement LED

LED9P26P 9W; 50,000Hrs; 3000°K Color Temp

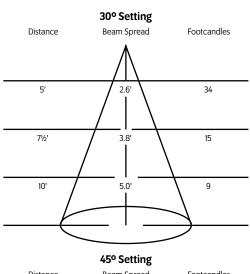
Ordering Matrix

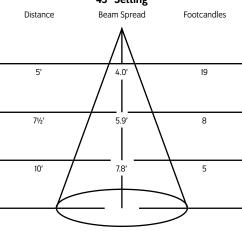
Model	Finish	Mounting	Accessories
LED9P	B = Black W = White S = Silver CC = Custom Color	See Mounting Options	See Accessory Options

Example: LED9P-B-MN-PHE

LED9P -_____ - ____ -

Photometric Data





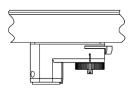
Mounting Options

AD1 Track adapter for commercial grade 1 & 2 circuit track. 120V. For use with Lightweight fiixtures.

DT2 Track adapter for SpecTrack 2-Circuit data track.

TA2 Track adapter for G-Series specification grade 2-circuit track. 120V

TA3 Track adapter for G-Series specification grade 3-circuit track. 120V.



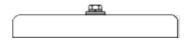
CM4 Canopy mount.



US1 6 5/8" x 11/2" Unistrut adapter.



TB4 6 1/4" Portable wall mount/table base floor, wall or table use.



MC Light duty pipe clamp for small fixtures. For pipes up to 15/16" O.D.



MN Medium duty pipe clamp for small to large fixtures. For pipes up to 2" O.D.



PC9M Heavy duty pipe clamp for large, heavy fixtures. For pipes up to 2" O.D.

Accessories

PH6 PDE SPE CPE GPE	Pattern Holder Pattern Donut Stock Pattern Steel Custom Pattern Steel Custom Pattern Glass
	Black and White
GPE2	Custom Pattern Glass 2-Color
GPE4	Custom Pattern Glass 4-Color
CF4	Color Frame
GF4	Glass Color Filter
DF4	Dichroic Color Filter
GF4-702	UV Blocking Filter
CC18	Coiled Cord
21	Iris

Extension Wands

SP 12	12" Stem
SP 18	18" Stem
SP 24	24" Stem
SP X	Custom Length

Finish

В	Black	
W	White	
S	Silver	
cc	Custom Color	

Patterns

For standard and custom patterns please see the pattern specification sheet.



Click here to download pattern datasheet.