

Manufactured in the USA - IBEW

PRODUCT LISTED BY A NATIONALLY RECOGNIZED TESTING LABORATORY

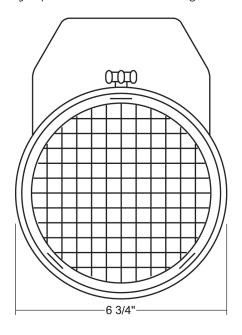
SB56 300-500W PAR56

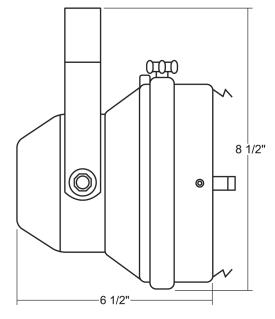


The SB56 is designed for medium to long throw applications including malls, retail stores, display and exhibit areas, galleries, museums and installations that require a high intensity, compact fixture. This unit accepts 300 to 500-watt PAR56 lamps in a variety of beam spreads.

5 Holt Drive, Stony Point, NY 10980 845-947-3034 info@tslight.com

The SB56 features a wrench-lock yoke and accessory-retaining clips that accept louvers, barndoors, hoods and filters. Its hinged front makes re-lamping easy and rotates the lamp for precise beam orientation. Equipped with a lamp safety shield. Available in standard black, white and silver finishes. Custom colors are available by request and at an additional charge.





Lamp Types

300PAR56/NSP 300PAR56/MFL 300PAR56/WFL Q500PAR56/NSP Q500PAR56/MFL Q500PAR56/WFL 300W; 2000Hrs; 8°x10° Beam; 68000 CBCP; 2750°K Color Temp 300W; 2000Hrs; 11°x23° Beam; 24000 CBCP; 2750°K Color Temp 300W; 2000Hrs; 18°x37° Beam;11000 CBCP; 2750°K Color Temp 500W; 4000Hrs; 8°x13° Beam; 96000 CBCP; 2950°K Color Temp 500W; 4000Hrs; 10°x26° Beam; 43000 CBCP; 2950°K Color Temp 500W; 4000Hrs; 20°x44° Beam; 19000 CBCP; 2950°K Color Temp

Ordering Matrix

Model	Finish	Mounting	Accessories
SB56	B = Black W = White S = Silver CC = Custom Color	See Mounting Options	See Accessory Options

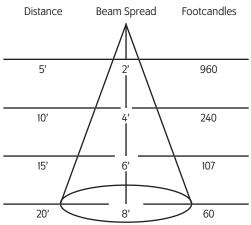
Example: SB56-B-T1-LV7

SB56-____-

Photometric Data

300PAR56/NSP 8°x10° Distance Beam Spread Footcandles 5' 1' 2720 10' 2' 680 15' 3' 302

300PAR56/MFL 11°x23°



Mounting Options

AD1

Track adapter for commercial grade 1 & 2 circuit track. 120V. For use with Lightweight flixtures.

T1

Track adapter for commercial grade 1 $\&\,2$ circuit track. 120V. For use with larger, heavier fixtures.

TA2 / HTA2 (277)

Track adapter for G-Series specification grade 2-circuit track. 120V or 277V.

TA3

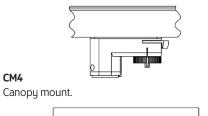
Track adapter for G-Series specification grade 3-circuit track. 120V.

TA1 / TE2 (2 circuit)

Track adapter for E-Series specification grade track. 1 or 2 circuit. 120V.

STZ

2 circuit track adapter for Data Bus. Specification grade track. 120V.





65/8" x11/2" Unistrut adapter.



TB4

61/4" Portable wall mount/table base floor, wall or table use.

TB8

8" x 8" Portable table base for floor or table use.



МС

Light duty pipe clamp for small fixtures. For pipes up to 15/16" O.D.

MN

Medium duty pipe clamp for small to large fixtures. For pipes up to 2" O.D.

PC9M

Heavy duty pipe clamp for large, heavy fixtures. For pipes up to 2" O.D



Accessories

LV9	Louver
LV9BD	Louver (for use with BD9)
BD9	Barndoor
HD9	Hood
XH9	Cross Baffle Hood
CF9	Color Frame
GF9	Glass Color Filter
DF9	Dichroic Color Filter
GF9-600	5°x50° Linear Lens
GF9-601	Beam Softener
GF9-673	50°x50° Spread Lens
GF9-702	UV Blocking Filter
CC18	Coiled Cord
SC-24	Safety Cable

Extension Wands

SP 12	12" Stem
SP 18	18" Stem
SP 24	24" Stem
SP X	Custom Length

Finish

В	Black
W	White
S	Silver
CC	Custom Color





