


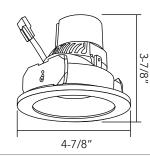
# **RFL4A SERIES**

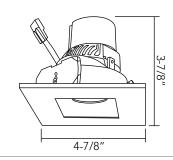
4" LED Adjustable Recessed Module

PROJECT:		
MODEL #:		
LOCATION:		
CONTACT:		



# DIMENSIONS









### USE OF PRODUCT

USE OF PRODUCT The Versatrim RFL4A Series is the ideal product for energy efficient lighting in existing retrofit, remodel, or new construction housings. This product may be used in hospitality, health care, commercial, retail, and residential applications where lights needs to be controlled such as to focus on artwork, displays, objects, etc. The Versatrim Adjustable will reduce energy consumption, emits little heat, and reduces cooling loads for added costs savings. Approximately 75% in energy savings compared to incandescent light source.

### VERSATRIM FEATURES



- Watts: 11W
- Lumens: 900 Lumens
- Voltage: (120V standard); 120-277V (with optional 0-10V dimming driver)
  - Color Temperature: 2700K, 3000K, 3500K, or 4000K
- Beam Angle: 18°, 38°, 60°
- Color Rendering Index: 93+ CRI Typical
- R9 Value: 85 LED Life: 50,000 hours

### - LED Type: Cree LED for maximum light output

- Versatility: Interchangeable trim in round and square EM Battery: 90 min
- Warranty: 5 Year Limited Warranty

### LED DRIVER

Durable 120V dimmable driver provides high power factor with the optimum thermal management to prevent damage caused by high temperature. Driver protections include: output open load, over-current and short circuit, and over temperature with auto recovery.

### DIMMING

Available in 8 driver selections. Standard Triac/ELV, 120V. (019) 0-10V dimming in 900 lumens, 120-277V. (PEQ0) Lutron Hi-Lume Premier Ecosystem 0.1% w/soft on, fade to black dimming, 120-277V. (LDE1) Lutron Hi-Lume 1% Ecosystem with soft on, fade to black dimming, 120-277V. (LTE) Hi-Lume 1% 2-wire, 120V. (L3DA) Hi-lume 1% EcoSystem/3-Wire L3D Driver (EEI) eldoLED Eco 1% Dim (0-10V), 120-277V. (EDIO) eldoLED Solo 0.1% Dim(0-10V), 120-277V. (EDID) eldoLED Solo 0.1% Dim(DALI), 120-277V.

### FILTER ACCESSORIES

A multitude of filter accessories are available to achieve a particular light effect. Available in frosted, honeycomb, or solite filter options.

EMERGENCY BATTERY
Optional emergency battery with up to 90 minute illumination time.

### MOUNTING

Torsion clips supplied for convenient mounting to existing, remodel, or new construction housing.

- LABELS/COMPLIANCE
   CSA Classified for damp location
- -JA8 certified

### ORDERING INFO

RFL4A	9L						-
Series	Lumens	Color Temp.	Lens Holder Finish	Beam Angle	Reflector	Trim	Dimming
Optio SBA - Screw EM3 - Emerge SDT3 - Step d	ons adapter	27 - 2700K 30 - 3000K 35 - 3500K 40 - 4000K  1. Standard beam angle. 2. 120V only. 3. Requires dedicated Rayon housing I. Must specify logarithmic or linear eldoLED diver.	HW - White HB - Black HS - Silver	18 - 18° 38¹ - 38° 60 - 60°	4ARLW - White 4ARLB - Black 4ARLCH - Chrome 4ARLH - Haze 4ARLBZ - Bronze 4ARLSN - Satin Nickel 4ARLCX - Custom	ROUND  4TLW - White  4TLC - Copper  4TLB - Black  4TLH - Haze  4TLSN - Satin Nickel  4TLBZ - Bronze  4TLCX - Custom  SQUARE  4STLW - White  4STLB - Black  4STLH - Haze  4STLSN - Satin Nickel  4STLSN - Satin Nickel  4STLSN - Custom	Leave blank <sup>2</sup> - Triac/ELV  019 <sup>3</sup> - 0-10V Dimming  LDE1 <sup>3</sup> - Lutron Hi-Lume 1% Ecosystem with soft on, fade to black dimming  PEQ0 <sup>3</sup> - Lutron Hi-Lume Premier Ecosystem 0.1% w/soft on, fade to black dimming  LTE <sup>2,3</sup> - Hi-Lume 1% 2-wire  L3DA - Hi-lume 1% EcoSystem/3-Wire L3D Drive  EEI <sup>3,4</sup> - eldoLED Eco 1% Dim (0-10V)  EDIO <sup>3,4</sup> - eldoLED Solo 0.1% Dim (0-10V)  EDID <sup>3,4</sup> - eldoLED Solo 0.1% Dim (DALI)

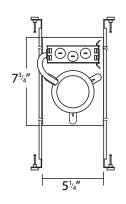


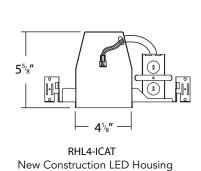
H - Honeycomb filter F - Frosted filter S - Solite filter

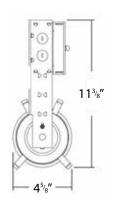


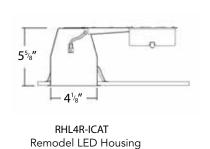
PROJECT:		
MODEL #:		
LOCATION:		
CONTACT:		

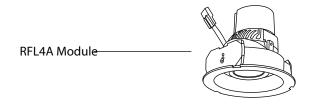
# NEW CONSTRUCTION/REMODEL DIMENSIONS





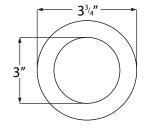






# REFLECTOR/TRIM DIMENSIONS

**REFLECTOR** 

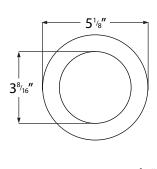


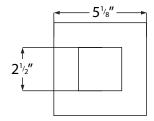



**Round Trim** 

Square Trim

**TRIM** 









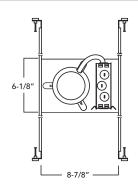
# RHL4-ICAT 4" IC Air-tight New Construction LED Housing

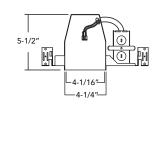
PROJECT:		
MODEL #:		
LOCATION:		
CONTACT:		





DIMENSIONS





### **USE OF PRODUCT**

The RHL4-ICAT is the ideal product for general purpose recessed LED housing for residential, commercial, hospitality, health care, restaurant and retail applications. This product is compatible with the Versatrim RFL4 Series in round or square in various baffle, reflector, and trim ring color selections to achieve a particular look.

### CONSTRUCTION

- Minimum Clearance Rated for IC/ Non IC application. "IC" or insulated ceiling housings are rated for direct contact with insulation. No minimum clearance is required.
- Ceiling Thickness Up to 11/4.
- Bar Hangers Bar Hangers are adjustable from 13-5/8 to 25" and can be repositioned to 90° on plaster frame. Pre-installed"real nail" easily installs in regular lumber, engineered lumber
- Junction Box Junction box is listed for through branch circuit wiring and contains seven 7/8" knockouts and four ROMEX pryouts with Romex cable clamp. Ground wire provided on J-Box.
- New Construction Frame Galvanized steel construction.
- Connection Quick connect provided for easy connection to VersaTrim RFL4 Series LED module

to meet non-screw base socket requirements per California Title 24.

### **EMERGENCY**

Optional emergency back-up may be ordered separately. Unit operates for 90 minutes with LED modules up to 20 Watts and is Damp location rated , 120/277AC operational.

### MODULE COMPATIBILITY

RHL4-ICAT is compatible with the Versatrim RFL4 Series in round or square in various baffle, reflector, and trim ring color selections to achieve appearance of choice.

### LABELS/COMPLIANCE

cUL listed for Wet location Certified under ASTM-283 for Air-Tight Construction Title 24 Compliant

## ORDERING INFO

**RHL4-ICAT** 

Series Options

RHL4-ICAT - 4" IC Air-Tight New Construction LED Housing

EM - Emergency battery 019 - 0-10V (900 Lumens) 277SDT - 277V Step down transformer 347SDT - 347V Step down transformert

# 4" IC Air-Tight Remodel LED Housing

# RHL4R-ICAT

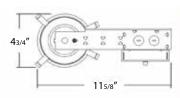
4" IC Air-tight Remodel LED Housing

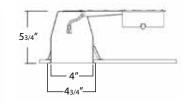
PROJECT:		
MODEL #:		
LOCATION:		
CONTACT:		











### **USE OF PRODUCT**

The RHL4R-ICAT is the ideal product for general purpose recessed LED housing for residential, commercial, hospitality, health care, restaurant and retail applications. This product is compatible with the Versatrim RFL4 Series in round or square in various baffle, reflector, and trim ring color selections to achieve a particular look.

### CONSTRUCTION

- Minimum Clearance "IC" or insulated ceiling housings are rated for direct contact with insulation. No minimum clearance is required.
- CEILING THICKNESS Up to 11/4.
- BAR HANGERS Bar Hangers are adjustable from 13-5/8" to 25" and can be repositioned to 90° on plaster frame. Pre-installed "real nail" easily installs in wood or composite joists.
- JUNCTION BOX Junction box is listed for through branch circuit wiring and contains seven 7/8 knockouts and four ROMEX pryouts with Romex cable clamp. Ground wire provided on J-Box.
- REMODEL FRAME Galvanized steel construction
- CONNECTION Quick connect provided for easy connection to Versatrim RFL4 Series LED module to meet non-screw base socket requirements per California Title 24.

### **EMERGENCY**

Optional emergency back-up may be ordered separately. Unit operates for 90 minutes with LED modules up to 20 Watts and is Damp location rated , 120/277AC operational.

### MODULE COMPATIBILITY

RHL4R-ICAT is compatible with the Versatrim RFL4 Series in round or square in various baffle, reflector, and trim ring color selections to achieve appearance of choice.

### LABELS/COMPLIANCE

cUL listed for Wet location Certified under ASTM-283 for Air-Tight Construction Title 24 Compliant

# ORDERING INFO

**RHL4R-ICAT** 

**Series** 

**Options** 

RHL4R-ICAT - 4" IC Air-Tight Remodel LED Housing

EM - Emergency battery
019 - 0-10V (900 Lumens)

**277SDT** - 277V Step down transformer **347SDT** - 347V Step down transformert