
## Microlinea<sup>™</sup> Ceiling Mount Series 3 - Wet Location-IP54

Lighted 90 Degree Corner Specifications



S	Ρ	Ε	C	F	C	Α	Т	0	Ν	S

#### Housing

One piece extruded aluminum, mitered and secured together to form a nominal 2' x 2' continuously lit 90° corner.

#### **Optical Control**

(Lenses are mitered to provide a continuous transition through the corner.)

(LOH) LED optimized high transmittance acrylic snap-in lens.

#### Gasketing

Fixture Side Gasket: Extruded silicone rubber - continuously run along both sides of fixture.

#### **Moisture Shield**

.030" thick clear polycarbonate (Required on 90 degree corners and continuous rows only.)

#### **Reflector/Heat Sink**

.040" thick die-formed aluminum finised with a high reflectance white enamel.

#### **Integral Controls**

Contact factory for daylight and/or occupancy sensor controls.

#### Wiring

All fixtures intended for continuous rows are provided w/factory installed quick-connect wiring.

W

H 0

#### Driver

LED power supply is UL/CUL recognized, 0-10V dimming available, 120-277 universal voltage. 347V is available.

#### Light Engine

LED light source available standard for 3000K, 3500K and 4000K CCT, in high and medium light outputs, and 80 or 90 CRI. Standard outputs: **H0** - High Output

\*746 Total Delivered Lms. and 7.3 Watts/Ft MO - Medium Output

\*463 Total Delivered Lms. and 4.3 Watts/Ft (\*All values using 3500K LED modules)

#### Circuitry

All fixtures are factory pre-wired for a single circuit. Provision for multiple switching/circuiting is optional.

\*Due to continued advancement in LED technology, lumen pe rformance is subject to change. Please visit our website for the most up-to-date information.

#### Certification

0 R D E

0

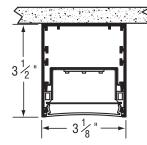
Fixtures are ETL listed for use in recessed 'Wet Locations.' Ambient operating temperature rated from -30°C up to 50°C, and 0°C up to 50°C with battery back-up. IP54 (Ingress Protection)

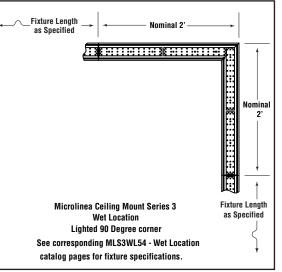
R

Lighted Horizontal Corner - (Ceiling Mt.) - Wet Location-IP54 (\*Covered Ceiling Only)

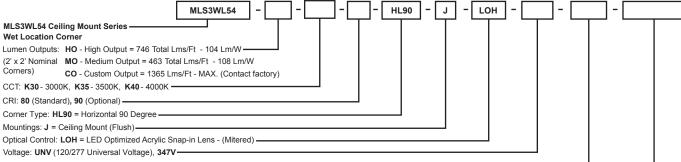


Extruded aluminum 90° mitered corners are available when ceiling mounted patterns are desired. Corners are available in nominal 2' x 2' long continuously lighted configurations.





## Sample Catalog Number: MLS3WL54 - HO - K40 - 80 - HL90 - J - LOH - UNV - DIM1 - OPTIONS



= Fused Drive



Precision Architectural Lighting 4830 Timber Creek Drive Houston, Texas 77017 Tel 713.946.4343 Fax 713.946.4441 www.pal-lighting.com



Catalog Number

Туре

Project Name

# Microlinea Ceiling Mount Series 3 - Wet Location - IP54

### **Standard Fixture Lengths and Mounting Centers**

Ceiling Mounting	FEED ENTRY	← DIM 'A' →		DIM 'A' 'C' ↓ ↓	— DIM 'C' — –
		NOM. FIXTURE LENGTH	0.A. FIXTURE LENGTH	MOUNTING CENTERS	MOUNTING CENTERS
			DIM 'A'	DIM 'B'	DIM 'C'
		24"	24 13/16"	17 13/16"	
		36"	36 13/16"	18 13/16"	
		48"	48 13/16"	30 13/16"	
		72"	71 5/8"	53 5/8"	
		96"	95 5/8"	77 5/8"	
		144"	142 7/16"		62 7/32"



PAL RESERVES THE RIGHT TO CHANGE PRODUCT DESIGN AND SPECIFICATIONS. CONTACT FACTORY FOR MOST RECENT PRODUCT INFORMATION.