C-FL-B-RD Series LED Bullet Light | Narrow, Medium and Wide Flood Light Replaces up to 100W PSMH

A VERSATILE INSTALL

Our cULus Listed Bullet LED Flood Light features a 1/2-inch adjustable fitter mount and a narrow, medium or wide light distribution for precise aiming. It delivers either 2800 or 5000 lumens and is available in 4000K and 5000K.

PRODUCT SPECIFICATIONS

OVERVIEW

- Initial Delivered Lumens: 2800 Lumens (2L), 5000 Lumens (5L)
- CRI: ≥70
- CCT: Neutral White (4000K), Cool White (5000K)
- Input Power: 22W (2L), 40W (5L)
- Dimmable: Yes, O-10V
- Distribution: Narrow (20°), Medium (40°) or Wide (75°)



- Operating Temperature Range: -40°F to 95°F (40°C to 35°C)
- Lifespan: Estimated > 50,000 Hours
- Power Factor: > 0.9
- Total Harmonic Distortion: < 20%
- Limited Warranty: 5-Year*
- Replaces 70W MH (2L), 100W PSMH (5L)

VERSATILE	RECOMMENDED USE	INPUT VOLTAGE
 Come equipped with a threaded 1/2" NPT adjustable fitter mount for versatile install Narrow, medium or wide distribution Small, sleek design blends right into any application FCC Part 15, Subpart B, Class A limits for conducted and radiated emissions 	 Building facades Landscape Signs & Monuments 	• Universal (120V - 277V)

ORDERING INFORMATION

Example SKU: C-FL-B-RDN-2L-40K-DB

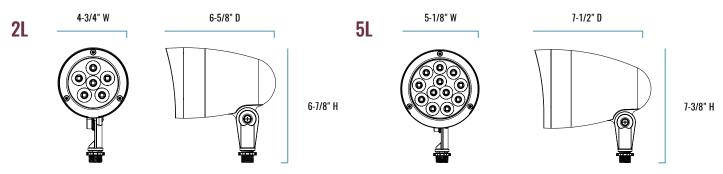
C-FL	В				DB
PRODUCT	SERIES	DISTRIBUTION	LUMENS	CCT	HOUSING COLOR
C-FL	В	RDN Narrow Distribution (20°) RDM Medium Distribution (40°) RDW Wide Distribution (75°)	2L 2800 Lumens 22W 5L 5000 Lumens 40W	40K Neutral White (4000K) 50K Cool White (5000K)	DB Dark Bronze

CERTIFICATIONS:



CA RESIDENTS WARNING: Cancer and Reproductive Harm www.p65warnings.ca.gov

C-FL-B-RD Series



SERIES OVERVIEW

DIMENSIONS	PRODUCT WEIGHT	MOUNTING HEIGHT	SPACING
6-5/8" D x 4-3/4" W x 6-7/8" H (2L) 7-1/2" D x 5-1/8" W x 7-3/8" H (5L)	1.78 lbs. (2L) 2.70 lbs. (5L)	Ground mounting	Space and aim as needed

FIXTURE SPECIFICATIONS

HOUSING	Heavy duty die-cast aluminum			
LENS ASSEMBLY	Tempered glass lens			
MOUNTING	Includes a 1/2" adjustable fitter, 6-inch wires coming out from the bottom of adjustable fitter			

LUMINAIRE AND ELECTRICAL PERFORMANCE

OPERATING TEMPERATURE RANGE	ESTIMATED L ₇₀ LIFETIME @ 25°C (77°F)	POWER FACTOR	TOTAL HARMONIC Distortion
-40°F to - 95°F (-40°C to 35°C)	> 50,000 Hours	> 0.9	< 20%

0//11		COLOR LUMEN		COLOR	SYSTEM	CU	RRENT DI	RAW (AMI	PS)
SKU	DISTRIBUTION	TEMP			120V	208V	240V	277V	
C-FL-B-RDN-2L-40K-DB	Narrow Beam (20°)	4000K	4000K						
C-FL-B-RDM-2L-40K-DB	Medium Beam (40°)								
C-FL-B-RDW-2L-40K-DB	Wide Beam (75°)		20001	0014	0 107	0 110	0 10 0	0.004	
C-FL-B-RDN-2L-50K-DB	Narrow Beam (20°)		2800 L	22W	0.187	0.113	0.102	0.094	
C-FL-B-RDM-2L-50K-DB	Medium Beam (40°)	5000K							
C-FL-B-RDW-2L-50K-DB	Wide Beam (75°)								
C-FL-B-RDN-5L-40K-DB	Narrow Beam (20°)								
C-FL-B-RDM-5L-40K-DB	Medium Beam (40°)	4000K 5000K	4000K						
C-FL-B-RDW-5L-40K-DB	Wide Beam (75°)		F0001	4014	0 000	0 101	0.100	0 147	
C-FL-B-RDN-5L-50K-DB	Narrow Beam (20°)		5000 L	40W	0.333	0.191	0.166	0.147	
C-FL-B-RDM-5L-50K-DB	Medium Beam (40°)								
C-FL-B-RDW-5L-50K-DB	Wide Beam (75°)								

* For more information on the IES BUG (Backlight-Uplight-Glare) Rating visit: https://www.ies.org/wp-content/uploads/2017/03/TM-15-11BUGRatingsAddendum.pdf. Valid with no tilt.

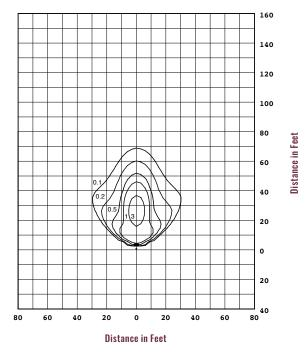


C-FL-B-RD Series

ISO PLOT CHART

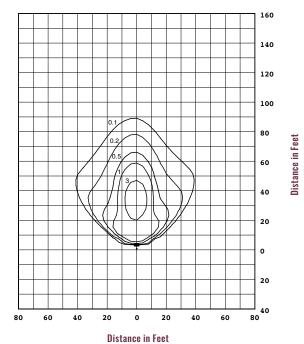
C-FL-B-RDN-2L-40K

Mounting Height: 15' Fixture Tilt: 60°



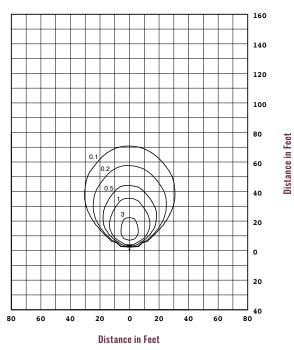
C-FL-B-RDN-5L-40K

Mounting Height: 20' Fixture Tilt: 60°



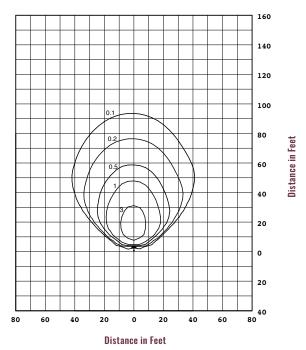
C-FL-B-RDM-2L-40K

Mounting Height: 15' Fixture Tilt: 60°



C-FL-B-RDM-5L-40K

Mounting Height: 20' Fixture Tilt: 60°



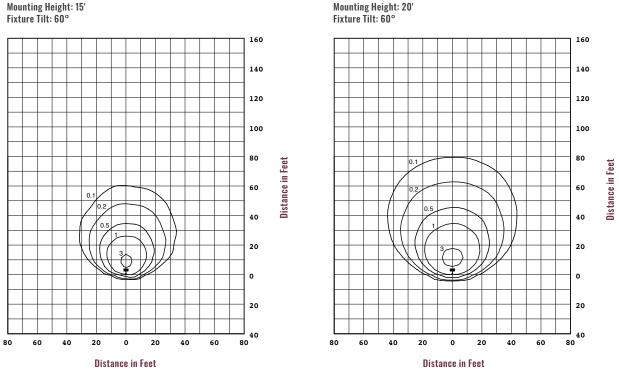


C-FL-B-RD Series

ISO PLOT CHART

C-FL-B-RDW-2L-40K

Mounting Height: 15'



C-FL-B-RDW-5L-40K

Note: All published photometric testing performed to IES LM-79-08 standards. Fixture photometry was completed on a single representative fixture. Foot candle levels are noted inside graph.

WARRANTY AND CERTIFICATIONS

WARRANTY	cULus LISTED	DLC
5-Year Limited*	Wet Location	Premium, 5.1

ACCESSORIES



Dark bronze 4-inch Round Weatherproof J-Box Cover with 1/2 inch NPT Threaded Knockout SKU: E-ACC-MP4-DB Use: For use with the 1/2-inch adjustable fitter mounts. Dimensions: 4-1/2" D x 7/8" H Construction: Dark bronze, powder coated diecast aluminum housing



White 4-inch Round Weatherproof J-Box Cover with 1/2 inch NPT Threaded Knockout SKU: E-ACC-MP4-WH Use: For use with the 1/2-inch adjustable fitter mounts. Dimensions: 4-1/2" D x 7/8" H Construction: White, powder coated die-cast aluminum housing

© 2022 Cree Lighting, A company of IDEAL INDUSTRIES. All rights reserved. For informational purposes only. Content is subject to change. Patent www.creelighting.com/patents. C-Lite and the C-Lite logo are registered trademarks of Cree Lighting. The cULus logo is a registered trademark of ULLLÖ. The DLC QPL logo and the DLC QPL Premium logo are registered trademarks of Northeast Efficiency Partnerships, Inc.

