C DAY-O-LITE

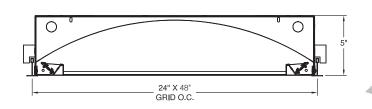
New Age Series | NASL-2821 2x4

Notes

Туре Qty

Date

Project



Features

Steel housing and reflector with a 5-stage baked enamel finish.

The open concave reflector is indirectly illuminated by LEDs creating a very smooth, glare free look.

LED Optimized diffuse dust covers in an open reflector housing.

For installation in a wide variety of suspended grid ceilings, including Slot Grid and Tegular.

High efficiency driver for custom lumen packages. 0-10V dimming to 1% standard.

High efficacy LEDs in 80 or 90 CRI; two or three channel tunable white; tunable color.

Ordering Guide

MODEL	OPTICS	CCT1	LUMENS ²	SIZE	MOUNTING ³	FINISH	OPTIONS
NASL-2821-D	DC		•	24			
NASL-2821-D Direct	DC = LED Optimized diffuse dust covers in an open reflector housing.	27 = 2700K 80CRI 30 = 3000K 80CRI* 35 = 3500K 80CRI* 40 = 4000K 80CRI* 50 = 5000K 80CRI* 90 CRI add '9' Ex: 940 = 4000K @ 90 CRI TUNABLE WHITE & COLOR' 2-Channel White 2DIM10 = for 0-10V 2DALI = for DALI 2DMX = for DALI 2DMX = for Signify 2CAS = for Casambi 3-Channel White 3DLM = for DLM 3-Channel Color RGB 4-Channel Color/White RGBWW	LO = 3540L (42W, 84LPW) SO = 4724L (56W, 84LPW) HO = 5900L (70W, 84LPW) Consult factory for additional lumen packages. All values are nominal.	24 = 2x4	G = Grid MG = Mini Grid S = Slot Grid S = Surface F = Flange See all mount- ing options page 2.	W = White CC = Custom Color AMW = Anti-Microbial White	DIMMING DRIVERS DIM10 = 0-10V (1.0%) - Standard DIMSR = 0-10V (5.0%) Sensor Ready DIMST = Step Dimming (40%/100%) DALI = DALI (5.0%) LUTRON™ DIMMING DRIVERS LDE1 = Hi-Lume™ 1% EcoSystem™ L3DA3W = Hi-Lume™ 1% 3-Wire LTEA2W = Hi-Lume™ 1% 2-Wire 120V EMERGENCY EMC = Emergency Circuit GTD = Generator Transfer Device EPC4 = 4W Emergency Battery Pack EPC7 = TW Emergency Battery Pack EPC12 = 12W Emergency Battery Pack

¹Tunable white, tunable color and RGB/W options detailed on page 3.

²²Delivered Lumens are at 80+CRI 3500K CCT. Use multipliers to estimate delivered lumens at other CCTs: 2700K = 0.96, 3000K = 0.98, 4000K = 1.02, 5000K = 1.04.

³See page 2 for ceiling mounting options details and full specifications.

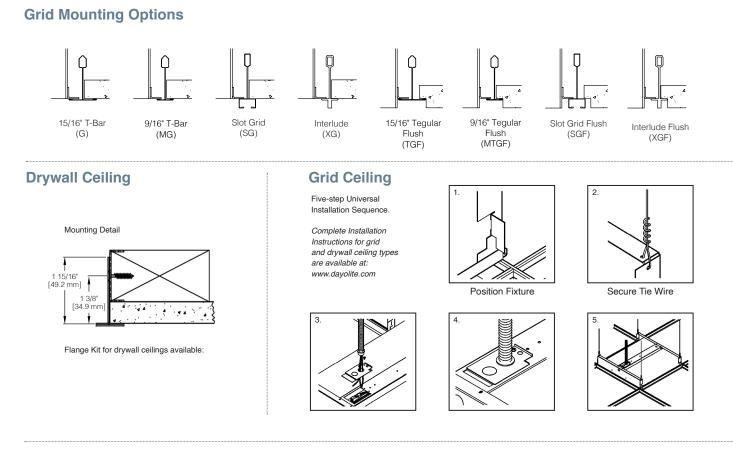




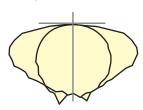
Also available as 2x2 shown above.



OAY-O-LITE



Photometry



NASL-2821-D-SI-35-LO-24

CCT: 3500K WATTS: 42 LUMENS: 3540 LPW: 84 Distribution: 100% Direct

NASL-2821-SI-35-SO-24

CCT: 3500K WATTS: 56 LUMENS: 4724 LPW: 84 Distribution: 100% Direct

NASL-2821-D-SI-35-HO-24

CCT: 3500K WATTS: 70 LUMENS: 5900 LPW: 84 Distribution: 100% Direct

Specifications

CONSTRUCTION: 20 gauge CRS housing and internal components. Extruded Aluminum divider rails with specular aluminum inserts.

REFLECTOR: 20 gauge CRS finished in highly reflective baked white enamel with pre-finished reflective LED tray.

OPTICS: LED Optimized diffuse dust covers (DC) in an open reflector housing.

LED: LED modules in 30/35/40 & 50K CCT, 80 CRI (90CRI available). L₇₀= 50,000 hours. 3 SDCM color consistency: field replaceable.

DRIVER Standard driver is Class 2 AOC 0-10V to 1%, 120/277V input, PF > 90%, THD < 20 @ 120V. Additional dimming protocols available. All drivers prewired from factory for connection to control system (by others). Field replaceable.

MOUNTING: Standard installation is in an exposed inverted T-bar ceiling. Fixtures are supplied with four support brackets for additional support to T-bar. May also be installed in a plaster ceiling (F/TRL mounting option with Flange); field replaceable.

FINISH: Housing and components finished in baked white enamel.

CERTIFICATION: Luminaires are cETLus listed conforming to UL STD. 1598 and certified to CSA STD C22.2 NO. 250.0. Suitable for dry & damp locations. Union Made in the United States of America. I.B.E.W. RoHS compliant.

Day-O-Lite, a division of SCW Corporation. All rights reserved. The Day-O-Lite logo is a registered trademark of SCW Corporation. Day-O-Lite reserves the right to change specifications without notice for product improvement.



Day-O-Lite offers a variety of tunable white and tunable color options for a range of human centric applications and budgets. It is recommended that a recognized authority on the benefits and best practices of tunable white be consulted prior to specification. As a rule, fewer channels will provide a basic level of performance for budget conscious applications. Conversely, an increased number of channels, a wider CCT range, higher CRI and more precise color consistency may be more appropriate depending on the application and desired results.

HOW TO SPECIFY

Select from the various channel/control options below and insert desired **Ordering Code** into the **COLOR TEMP** column of the Ordering Guide on page 1. No need to add a dimming option as the codes include the chosen protocol.

2-CHANNEL TUNABLE WHITE OPTIONS	Ordering Codes		
2700K - 6500K CCT range	2DIM10 for 0-10V control		
1000L/ft LED modules @ 4000K	2DALI for DALI control 2DMX for DMX control		
80+ CRI w/3SDCM color accuracy	2PSQ for Lutron Quantum control		
10W/ft. nominal power	2SNS for control via Signify SNS sensors2CAS for control via Casambi BLE wireless devices		

LEGRAND BLANCO MULTI-CHANNEL OPTIONS

Blanco-2

Blanco-2 mixes two channels of white LEDs to approximate the blackbody curve for tunable white applications. CCT and intensity may be adjusted with controls by others.

3000K-5000K CCT range

1000L/ft LED modules @ 4000K

90+ CRI w/2SDCM color accuracy

10W/ft. nominal power

Ordering Codes

B2DLM for DLM control

RGB & RGBW TUNABLE COLOR

RGB = Red, Green, Blue color mixing LEDs RGB/W = Red, Green, Blue + White of chosen CCT Dimming form 100% to 1%. 90+ CRI w/3SDCM color accuracy

10W/ft. nominal power

Notes:

RGB requires an RGB DMX or DALI controller (by others)

RGBW requires an RGBW DMX or DALI controller (by others)

All channels on one driver is standard, if isolating the White from the RGB channels is desired please consult factory.

RGB and RGBW are not recommended for tunable white applications.

5-CHANNEL TUNABLE WHITE AND COLOR

RGBWW = Red, Green, Blue, Warm White, Cool White.

Consult factory for RGBWW tunable white/color options.

Day-O-Lite makes no claims as to the psychological or physiological efficacy of the white color tuning options offered herein.

Ordering Codes

Ordering Codes

B3DLM

2700K-6500K CCT range

10W/ft. nominal power

1000L/ft. LED modules @ 4000K

90+ CRI w/2SDCM color accuracy

for DLM control

Blanco-3

RGBfor DMX controlRGB27for DMX control w/2700K whiteRGB30for DMX control w/3000K whiteRGB35for DMX control w/3500K whiteRGB40for DMX control w/4000K whiteRGB50for DMX control w/5000K whiteRGB65for DMX control w/6500K whiteAdd Suffix DAL for DALI Control to codes above.

Blanco-3 mixes three channels of white LEDs across a wider range of color temperatures for more demanding tunable white applica-

tions. CCT and intensity may be adjusted with controls by others.