# **DAY-O-LITE** Orbit Series | ORBL-23-D/I

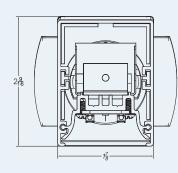
Date	

Notes

Project

Туре

Qty



0

Indirect

# **Features**

Unique 4-way "Orbits" for creating angular or grid patterns. Orbit-23 may be assembled as a suspended direct or indirect fixture. LED optimized optics for maximum efficiency in all commercial applications. High efficiency programmable driver for custom lumen packages. 0-10V dimming to 1%. High efficacy LEDs in 80 or 90 CRI; two or three channel tunable white; five channel tunable color.

# **Ordering Guide**

Direct

MODEL	OPTICS	CCT <sup>1</sup>	LUMENS <sup>2</sup>	LENGTH <sup>3</sup>	MOUNTING⁴	FINISH	OPTIONS
ORBL-23-D/I							
Orbit-23-D/I May be assembled for Direct or Indi- rect Distribution	ACR = LED Opto- mized Acrylic CA = Clear Acrylic dust covers (for Indirect applica- tions if desired).	27 = 2700K 80CRI 30 = 3000K 80CRI 35 = 3500K 80CRI 40 = 4000K 80CRI 50 = 5000K 80CRI 90 CRI add '9' Ex: 940 = 4000K @ 90 CRI <b>TUNABLE WHITE</b> & COLOR' 2-Channel White 2DIM10 = for 0-10V 2DALI = for DALI 2DMX = for DALI 2DMX = for Casambi 3-Channel White 3DML = for DLM 3-Channel Color RGB 4-Channel Color/White RGBW 5-Channel Color/Warm White/Cool White RGBWW	LO = 375/ft (4W/ft, 111LPW) SO = 500/ft (5W/ft, 111LPW) Consult factory for additional lumen packages. All values nominal.	2 = 2 ft 3 = 3 ft 4 = 4 ft 5 = 5 ft 6 = 6 ft 7 = 7 ft 8 = 8 ft For other enter row length (e.g., 48 = 48 ft)	AC = Aircraft Cable	W = White CC = Custom Color AMW = Anti-Microbial White	DIMMING DRIVERS DIM10 = 0-10V (1%) - Standard DIMSR = 0-10V (5.0%) Sensor Ready DIMST = Step Dimming (40%/100%) DALI = DALI (5.0%) LUTRON™ DIMMING DRIVERS LDE1 = Hi-Lume™ 1% EcoSystem™ LDE5 = 5-Series 5% EcoSystem™ L3DA3W = Hi-Lume™ 1% 3-Wire LTEA2W = Hi-Lume™ 1% 3-Wire LTEA2W = Hi-Lume™ 1% 3-Wire SENS = Philips™ EasySense DAY = Daylight Harvesting OCC = Occupancy Sensor CAS = Casambi Bluetooth control VDO = Vive Sensor by Lutron EMERGENCY EMC = Emergency Circuit GTD = Generator Transfer Device EPC4 = 4W Emergency Battery Pack EPC7 = TW Emergency Battery Pack EPC12 = 12W Emergency Battery Pack EPC12 = 12W Emergency Battery Pack EPC12 = 12W Emergency Battery Pack

<sup>1</sup>Tunable white, tunable color and RGB/W options detailed on page 5.

<sup>2</sup>Delivered Lumens are Standard Ouput (SO) and Low Output (LO) at 80+CRI 4000K CCT. Use the following multiplier to estimate delivered lumens at other CCTs: 2700K = 0.94, 3000K = 0.96, 3500K = 0.98, 5000K = 1.02. All values nominal. See page 3 for photometry.

<sup>3</sup>See page 2 for actual fixture lengths and suspension locations.

<sup>4</sup>See page 3 for suspension details.

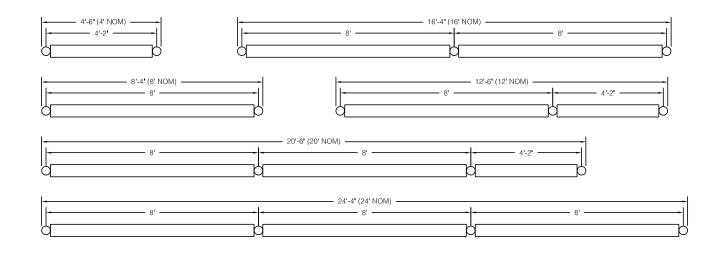


# **Linear Sections and Suspension Location**

NOMINAL LENGTH				
4'	4' 6"	4' 2"		
8'	8' 4"	8'		
12'	16' 6"	8'	4' 2"	
16'	16' 4"	8'	8'	
20'	20' 6"	8'	8'	4' 2"
24'	24' 4"	8'	8'	8'

Individual fixtures and rows are joined with included aligner hardware. Fixtures to 8' and rows to 24', and suspension locations are shown below.

Continuous rows longer than 8' and patterns, including EPC/EMC and sensor locations must be approved prior to manufacturing. See page 4 for pattern suggestions.



# **EPC/EMC** Locations

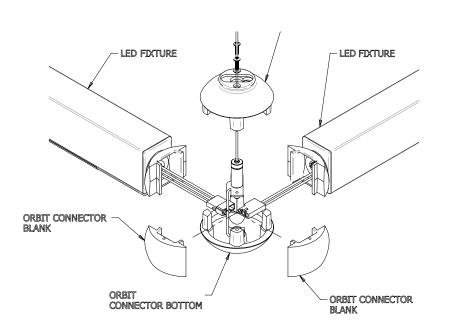
EPC will control entire length of individual fixtures. Individual fixtures of differing lengths will deliver the same lumens under EPC power (a 4' fixture will deliver the same total lumens over half the length of an 8' fixture). EMC controlled individual fixtures will deliver lumens per foot as originally specified, unless dimmed at time of power loss. Consult factory for EMC dimming override device.

0 4' Individual		
	0 8' Individual	
For individual fixtures to 8' EPC/EMC will por	wer entire fixture.	
	þ)	pp
24' Row (3x8') For continuous rows longer that	an 8' one EPC/EMC will be located in the feed	section (end-left) of the row as shown below.
	þ)	
24' Row (3x8') If two EPC/EMC's are required	their default locations will be in the feed section	on (end-left) and last section (end-right) as below.
0		pp

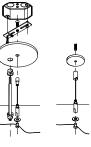
24' Row (3x8') Custom placement of one or more EPC/EMC's must be clearly identified during ordering.



# **Assembly & Suspension Detail**

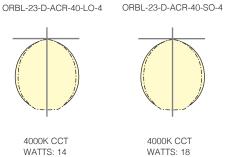


Standard suspension options include adjustable self-locking aircraft cables (AC) and rigid pendant stems (PD). AC assembly is 48" x 1/16" with a 5" feed canopy and 2" suspension canopies. 60" 18 gauge power and 22 gauge dimming control SJT feed.



AC = Aircraft Cable

# **Photometry**



LUMENS: 1500 LPW: 111 Distribution: 100% Direct



4000K CCT WATTS: 18 LUMENS: 2000 LPW: 111 Distribution: 100% Direct

ORBL-23-I-ACR-40-LO-4

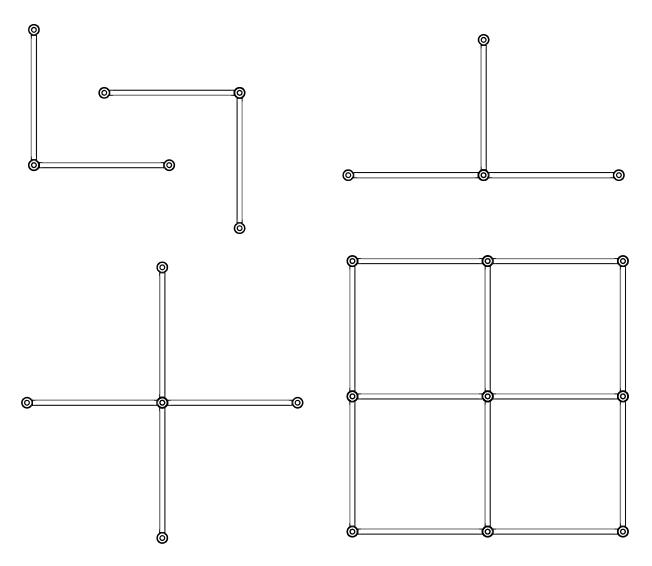
4000K CCT WATTS: 14 LUMENS: 1500 LPW: 111 Distribution: 100% Indirect



ORBL-23-I-ACR-40-SO-4

4000K CCT WATTS: 18 LUMENS: 2000 LPW: 111 Distribution: 100% Indirect

# Pattern Suggestions



# **Specifications**

CONSTRUCTION: Extruded aluminum housing w/cast aluminum "Orbits".

REFLECTOR: Die-formed steel finished in highly reflective baked white enamel.

OPTICS: LED optimized Acrylic (ACR) lens is standard. Clear Acrylic (CA) dust covers also available for indirect applications.

LEDS: LED modules in 30/35/40 & 50K CCT, 80 CRI (90CRI available). Lumen maintenance minimum L<sub>70</sub>= 1000,000 hours. 3 SDCM color consistency.

**DRIVER** Standard driver is Class 2 AOC 0-10V to 1%, 120/277V input, PF > 90%, THD < 20 @ 120V. Additional dimming protocols available. All drivers prewired from factory for connection to control system (by others). Field replaceable.

**MOUNTING** Standard options include adjustable self-locking aircraft cables (AC). Assembly is 48" x 1/16" with a 5" feed canopy and 2" suspension canopies. 18 gauge power and 22 gauge dimming control SJT feed.

FINISH: Housing and components finished in baked white enamel. Canopies and pendant stems are white enamel unless otherwise specified.

**CERTIFICATION**: Luminaires are cETLus listed conforming to UL STD. 1598 and certified to CSA STD C22.2 NO. 250.0. Suitable for dry locations. Union Made in the United States of America. I.B.E.W. RoHS compliant.

Day-O-Lite, a division of SCW Corporation. All rights reserved. The Day-O-Lite logo is a registered trademark of SCW Corporation. Day-O-Lite reserves the right to change specifications without notice for product improvement.

# Tunable White & Tunable Color

Day-O-Lite offers a variety of tunable white and tunable color options for a range of human centric applications and budgets. It is recommended that a recognized authority on the benefits and best practices of tunable white be consulted prior to specification. As a rule, fewer channels will provide a basic level of performance for budget conscious applications. Conversely, an increased number of channels, a wider CCT range, higher CRI and more precise color consistency may be more appropriate depending on the application and desired results.

#### HOW TO SPECIFY

Select from the various channel/control options below and insert desired **Ordering Code** into the **COLOR TEMP** column of the Ordering Guide on page 1. No need to add a dimming option as the codes include the chosen protocol.

2-CHANNEL TUNABLE WHITE OPTIONS	Ordering Codes
2700K - 6500K CCT range	2DIM10 for 0-10V control
1000L/ft LED modules @ 4000K	2DALI for DALI control 2DMX for DMX control
80+ CRI w/3SDCM color accuracy	<b>2PSQ</b> for Lutron Quantum control
10W/ft. nominal power	<ul><li>2SNS for control via Signify SNS sensors</li><li>2CAS for control via Casambi BLE wirelss devices</li></ul>

# LEGRAND BLANCO MULTI-CHANNEL OPTIONS

#### Blanco-2

Blanco-2 mixes two channels of white LEDs to approximate the blackbody curve for tunable white applications. CCT and intensity may be adjusted with controls by others.

3000K-5000K CCT range

1000L/ft LED modules @ 4000K

90+ CRI w/2SDCM color accuracy

10W/ft. nominal power

#### **Ordering Codes**

B2DLM for DLM control

# **RGB & RGBW TUNABLE COLOR**

RGB = Red, Green, Blue color mixing LEDs RGB/W = Red, Green, Blue + White of chosen CCT Dimming form 100% to 1%. 90+ CRI w/3SDCM color accuracy

10W/ft. nominal power

# Notes:

RGB requires an RGB DMX or DALI controller (by others)

RGBW requires an RGBW DMX or DALI contoller (by others)

All channels on one driver is standard, if isolating the White from the RGB channels is desired please consult factory.

RGB and RGBW are not recommended for tunable white applications.

# 5-CHANNEL TUNABLE WHITE AND COLOR

RGBWW = Red, Green, Blue, Warm White, Cool White.

Consult factory for RGBWW tunable white/color options.

#### Blanco-3

Blanco-3 mixes three channels of white LEDs across a wider range of color temperatures for more demanding tunable white applications. CCT and intensity may be adjusted with controls by others.

**DAY-O-LITE** 

2700K-6500K CCT range

1000L/ft. LED modules @ 4000K

90+ CRI w/SDCM color accuracy

10W/ft. nominal power

#### **Ordering Codes**

B3DLM for DLM control

#### Ordering Codes

RGBfor DMX controlRGB27for DMX control w/2700K whiteRGB30for DMX control w/3000K whiteRGB35for DMX control w/3500K whiteRGB40for DMX control w/4000K whiteRGB50for DMX control w/5000K whiteRGB65for DMX control w/6500K whiteAdd Suffix DAL for DALI Control to codes above.

Day-O-Lite makes no claims as to the psychological or physiological efficacy of the white color tuning options offered herein.