Date		Notes
Projec	t	
Type	Qty	1



# **Features**

Durable 20 gauge steel, pre finished housing.

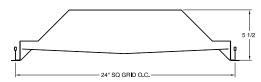
LED optimized "origami" like optics and frame.

For installation in a wide variety of suspended grid ceilings, including Slot Grid and Tegular.

High efficiency driver for custom lumen packages. 0-10V dimming to 1% standard.

High efficacy LEDs in 80 or 90 CRI; two or three channel tunable white; tunable color.





2x2 shown above.  $1x1 = 5 \frac{1}{2} x 12 SQ GRID O.C.$ 

# **Ordering Guide**

MODEL	OPTICS	CCT <sup>1</sup>	LUMENS <sup>2</sup>	SIZE	MOUNTING <sup>3</sup>	FINISH	OPTIONS
CML-D	FAL						
CML-D Direct	FAL = Frosted Acrylic Lens	27 = 2700K 80CRI 30 = 3000K 80CRI 35 = 3500K 80CRI 40 = 4000K 80CRI 50 = 5000K 80CRI 90 CRI add "9" Ex: 940 = 4000K @ 90 CRI  TUNABLE WHITE & COLORI  2-Channel White 2DIM10 = for 0-10V 2DALI = for DALI 2DMX = for DMX 2PSQ = for Lutron 2SNS = for Signify 2CAS = for Casambi 3-Channel White 3DLM = for DLM 3-Channel Color RGB 4-Channel Color/White RGBW	1x1 LUMENS LO = 830 (8W, 100LPW) SO = 1100 (11W, 100LPW) HO = 1380 (14W, 100LPW)  2x2 LUMENS LO = 2695 (21W, 128LPW) SO = 3595 (28W, 128LPW) HO = 4490 (35W, 128LPW Consult factory for additional lumen packages. All values are nominal.	11 = 1x1 22 = 2x2	G = Grid MG = Mini Grid SG = Slot Grid S = Surface See all mount- ing options page 2.	W = White CC = Custom Color AMW = Anti-Microbial White	DIMMING DRIVERS  DIM10 = 0-10V (1.0%) - Standard  DIMSR = 0-10V (5.0%) Sensor Ready  DIMST = Step Dimming (40%/100%)  DALI = DALI (5.0%)  LUTRON™ DIMMING DRIVERS  LDE1 = Hi-Lume™ 1% EcoSystem™  LDE5 = 5-Series 5% EcoSystem™  L3DA3W = Hi-Lume™ 1% 3-Wire  LTEA2W = Hi-Lume 1% 2-Wire 120V  EMERGENCY  EMC = Emergency Circuit  GTD = Generator Transfer Device  EPC4 = 4W Emergency Battery Pack  EPC7 = 7W Emergency Battery Pack  EPC10 = 10W Emergency Battery Pack  EPC12 = 12W Emergency Battery Pack

¹Tunable white, tunable color and RGB/W options detailed on page 3. Consult factory for tunable white options available for 1x1 configuration.

<sup>&</sup>lt;sup>2</sup>Delivered Lumens are Standard Output (SO) and Low Output (LO) at 80+CRI 4000K CCT. Use the following multiplier to estimate delivered lumens at other CCTs: 2700K = 0.94, 3000K = 0.96, 3500K = 0.98, 5000K = 1.02. All values nominal. See page 2 for photometry.





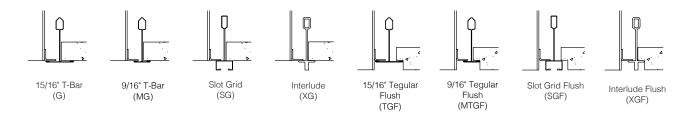






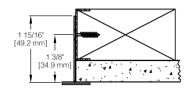


# **Mounting Options**



# **Drywall Ceiling**

#### Mounting Detail



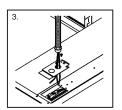
Flange Kit for drywall ceilings available:

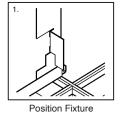
FK-22 for 2x2

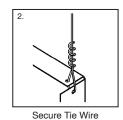
# **Grid Ceiling**

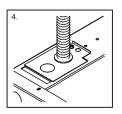
Five-step Universal Installation Sequence.

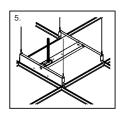
Complete Installation Instructions for grid and drywall ceiling types are available at: www.dayolite.com











# **Photometry**



## CML-D-SI-40-LO-11

CCT: 4000K WATTS: 8 LUMENS: 830 LPW: 100 Distribution: 100% Direct

## CML-D-SI-40-SO-11

CCT: 4000K WATTS: 11 LUMENS: 1100 LPW: 100 Distribution: 100% Direct

## CML-D-SI-40-HO-11

CCT: 4000K WATTS: 14 LUMENS: 1380 LPW: 100 Distribution: 100% Direct

#### CML-D-SI-40-LO-22

CCT: 4000K WATTS: 21 LUMENS: 2695 LPW: 128 Distribution: 100% Direct

#### CML-D-SI-40-SO-22

CCT: 4000K WATTS: 28 LUMENS: 3595 LPW: 128 Distribution: 100% Direct CCT: 4000K WATTS: 35 LUMENS: 4490 LPW: 128 Distribution:

100% Direct

CML-D-SI-40-HO-22

# **Specifications**

CONSTRUCTION: 20 gauge pre-finished steel housing and internal components.

REFLECTOR: 20 gauge CRS finished in highly reflective baked white enamel with pre-finished reflective LED tray.

OPTICS: LED optimized Satin Ice (SI) acrylic lay-in lenses.

**LED**: LED modules in 30/35/40 & 50K CCT, 80 CRI (90CRI available).  $L_{70}$ = 50,000 hours. 3 SDCM color consistency; field replaceable.

**DRIVER** Standard driver is Class 2 AOC 0-10V to 1%, 120/277V input, PF > 90%, THD < 20 @ 120V. Additional dimming protocols available. All drivers prewired from factory for connection to control system (by others); field replaceable.

**MOUNTING:** Standard installation is in an exposed inverted T-bar ceiling. Fixtures are supplied with four support brackets for additional support to T-bar. May also be installed in a plaster ceiling (F/TRL mounting option with Flange).

FINISH: Housing and components finished in baked white enamel.

**CERTIFICATION**: Luminaires are cETLus listed conforming to UL STD. 1598 and certified to CSA STD C22.2 NO. 250.0. Suitable for dry & damp locations. Union Made in the United States of America. I.B.E.W. RoHS compliant.

Day-O-Lite, a division of SCW Corporation. All rights reserved. The Day-O-Lite logo is a registered trademark of SCW Corporation. Day-O-Lite reserves the right to change specifications without notice for product improvement.



Day-O-Lite offers a variety of tunable white and tunable color options for a range of human centric applications and budgets. It is recommended that a recognized authority on the benefits and best practices of tunable white be consulted prior to specification. As a rule, fewer channels will provide a basic level of performance for budget conscious applications. Conversely, an increased number of channels, a wider CCT range, higher CRI and more precise color consistency may be more appropriate depending on the application and desired results.

#### **HOW TO SPECIFY**

Select from the various channel/control options below and insert desired **Ordering Code** into the **COLOR TEMP** column of the Ordering Guide on page 1. No need to add a dimming option as the codes include the chosen protocol.

#### 2-CHANNEL TUNABLE WHITE OPTIONS

2700K - 6500K CCT range

1000L/ft LED modules @ 4000K

80+ CRI w/3SDCM color accuracy

10W/ft. nominal power

## **Ordering Codes**

**2DIM10** for 0-10V control **2DALI** for DALI control

2DMX for DMX control2PSQ for Lutron Quantum control

**2SNS** for control via Signify SNS sensors

2CAS for control via Casambi BLE wireless devices

#### LEGRAND BLANCO MULTI-CHANNEL OPTIONS

#### Blanco-2

Blanco-2 mixes two channels of white LEDs to approximate the blackbody curve for tunable white applications. CCT and intensity may be adjusted with controls by others.

3000K-5000K CCT range

1000L/ft LED modules @ 4000K

90+ CRI w/2SDCM color accuracy

10W/ft. nominal power

## **Ordering Codes**

**B2DLM** for DLM control

#### Blanco-3

Blanco-3 mixes three channels of white LEDs across a wider range of color temperatures for more demanding tunable white applications. CCT and intensity may be adjusted with controls by others.

2700K-6500K CCT range

1000L/ft. LED modules @ 4000K

90+ CRI w/2SDCM color accuracy

10W/ft. nominal power

## **Ordering Codes**

**B3DLM** for DLM control

#### **RGB & RGBW TUNABLE COLOR**

RGB = Red. Green. Blue color mixing LEDs

RGB/W = Red, Green, Blue + White of chosen CCT

Dimming form 100% to 1%.

90+ CRI w/3SDCM color accuracy

10W/ft. nominal power

# Ordering Codes

RGB for DMX control
RGB27 for DMX control w/2700K white

**RGB30** for DMX control w/3000K white

**RGB35** for DMX control w/3500K white

**RGB40** for DMX control w/4000K white

RGB50 for DMX control w/5000K white

**RGB65** for DMX control w/6500K white

Add Suffix **DAL** for DALI Control to codes above.

## Notes:

RGB requires an RGB DMX or DALI controller (by others)

RGBW requires an RGBW DMX or DALI controller (by others)

All channels on one driver is standard, if isolating the White from the RGB channels is desired please consult factory.

RGB and RGBW are not recommended for tunable white applications.

#### **5-CHANNEL TUNABLE WHITE AND COLOR**

RGBWW = Red, Green, Blue, Warm White, Cool White.

Consult factory for RGBWW tunable white/color options.

<sup>1</sup>Consult factory for all tunable white and tunable color options. Some drivers not integral to standard fixture housing. Day-O-Lite makes no claims as to the psychological or physiological efficacy of the white color tuning options offered herein.