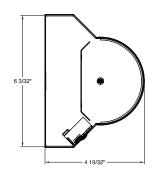
# Profile Series | STWL-DI-WM

Date Notes
Project

Type Qty



Indirect



# STAIRWELL LIGHTING

Energy efficient compliance with state and local requirements for commercial and public stairwell egress lighting. Shown with optional sonic motion sensor.

# **Features**

Designed specifically for stairwell egress lighting in all commercial buildings.

Available with or without occupancy sensor. Standard or step dimming available.

Design provides direct and indirect lighting distrubition to light up/down in stairwells.

High efficiency programmable driver for standard and custom lumen packages.

Durable steel housing and impact resistant lens ideal for staiwells and high use service areas.

# **Ordering Guide**

MODEL	OPTICS	CCT <sup>1</sup>	LUMENS1	LENGTH <sup>2</sup>	MOUNTING	FINISH	OPTIONS
STWL-DI	WOA				WM		
STWL-DI Direct/Indirect	WOA = White Opal Acrylic	27 = 2700K 80CRI 30 = 3000K 80CRI 35 = 3500K 80CRI 40 = 4000K 80CRI 50 = 5000K 80CRI For 90 CRI add "9" prefix. Ex: 940 = 4000K @ 90 CRI	2' LUMENS LO = 1250 (11W, 114LPW) SO = 1665 (14W, 114LPW) HO = 2090 (18W, 114LPW) 4' LUMENS LO = 2540 (21W, 120LPW) SO = 3390 (28W, 120LPW) HO = 4240 (35W, 120LPW Consult factory for additional lumen packages. All values are nominal.	2 = 2 ft 4 = 4 ft	WM = Wall Mount	W = White CC = Custom Color AMW = Anti-Microbial White	DIMMING DRIVERS  DIM10 = 0-10V (1.0%) - Standard  DIMSR = 0-10V (5.0%) Sensor Ready  DIMST = Step Dimming (40%/100%)  DALI = DALI (5.0%)  LUTRON™ DIMMING DRIVERS  LDE1 = Hi-Lume™ 1% EcoSystem™  LDE5 = 5-Series 5% EcoSystem™  L3DA3W = Hi-Lume™ 1% 3-Wire  LTEA2W = Hi-Lume 1% 2-Wire 120V  SENSORS & CONTROLS  SMS = Sonic Motion Sensor  ESN = Signify Easy Sense OCC/DAY  EMERGENCY  EMC = Emergency Circuit  GTD = Generator Transfer Device  EPC4 = 4W Emergency Battlery Pack  EPC10 = 10W Emergency Battlery Pack  EPC12 = 12W Emergency Battlery Pack

 $^1$ Delivered Lumens are Standard Output (SO) and Low Output (LO) at 80+CRI 4000K CCT. Use the following multiplier to estimate delivered lumens at other CCTs: 2700K = 0.94, 3000K = 0.96, 3500K = 0.98, 5000K = 1.02. All values nominal. See page 3 for photometry for additional lens options.









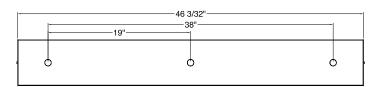


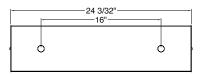


# **Fixture Dimensions and Mounting Locations**

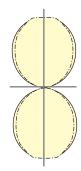
NOMINAL LENGTH	ACTUAL LENGTH	KNOCK OUTS
2'	24 3/32"	2
4'	46 3/32"	3

Mounting and power feed locations are shown below.





# **Photometry**



# STWL-DI-WOA-40-LO-2-WM

4000K CCT WATTS: 11 LUMENS: 1250 LPW: 114 Distribution:

50% Direct, 50% Indirect

#### STWL-DI-WOA-40-SO-2-WM

4000K CCT WATTS: 14 LUMENS: 1665 LPW: 114 Distribution:

50% Direct, 50% Indirect

### STWL-DI-WOA-40-HO-2-WM

4000K CCT WATTS: 18 LUMENS: 2090 LPW: 114 Distribution:

50% Direct, 50% Indirect

#### STWL-DI-WOA-40-LO-4-WM

4000K CCT WATTS: 21 LUMENS: 2540 LPW: 120 Distribution: 50% Direct, 50% Indirect

#### STWL-DI-WOA-40-SO-4-WM

4000K CCT WATTS: 28 LUMENS: 3390 LPW: 120 Distribution: 50% Direct, 50% Indirect

#### STWL-DI-WOA-40-HO-4-WM

4000K CCT WATTS: 35 LUMENS: 4240 LPW: 120 Distribution:

50% Direct, 50% Indirect

# **Specifications**

**CONSTRUCTION** 20 gauge cold rolled steel housing and internal components.

REFLECTOR Die-formed steel finished in highly reflective baked white enamel with pre-finished reflective LED tray.

**OPTICS** LED optimized white opal acrylic lens (WOA) is standard.

LED LED modules in 30/35/40 & 50K CCT, 80 CRI (90CRI available). Lumen maintenance minimum L<sub>20</sub>= 50,000 hours. 3 SDCM consistency.

**DRIVER** Standard driver is Class 2 AOC 0-10V to 1%, 120/277V input, PF > 90%, THD < 20 @ 120V. Additional dimming protocols available. All drivers prewired from factory for connection to control system (by others). Field replaceable.

MOUNTING: Standard installation is wall mount via included knockouts.

FINISH Housing and components finished in baked white enamel.

**CERTIFICATION** Luminaires are cETLus listed conforming to UL STD. 1598 and certified to CSA STD C22.2 NO. 250.0. Suitable for dry & damp locations. Union Made in the United States of America. I.B.E.W. RoHS compliant.

Day-O-Lite, a division of SCW Corporation. All rights reserved. The Day-O-Lite logo is a registered trademark of SCW Corporation. Day-O-Lite reserves the right to change specifications without notice for product improvement.