## **Sonic TUBE+**



## **FEATURES:**

- Architectural sound absorbing Eco Felt Acoustic panel.
- Made from recyclable plastic material available in different thicknesses.
- Class1 Fire rated with 0.7 Noise Reduction Coefficient/1" Acoustic.
- Light source: COB LED.
- High efficiency integral reflector combined with opal lens insert provides excellent lighting distribution.
- Circular internal louver is available in a wide range of finishes.
- Aluminum body of the luminaire comes with built-in-driver.
- LED Spot is rated for 60,000hrs. L70 with +85 CRI.
- Has a proven record in office, commercial and retail installations.
- Custom modifications are available.
- ED luminaires are certified to CSA and UL Standards. reinventlight

| SPECIFICATION:  |                               |  |  |   |
|---|-------------------------------|--|--|---|
| Sonic TUBE+   | HEIGHT SOURCE -               |  | OUNTING LOUVER TUBE FI   | NISH ACOSUTIC FINISH CCT  |
| <b>TYPE</b> ☐ LS - Layered Shade  | HEIGHT  12 Inch 16 Inch       | SOURCE  15W LED  20W LED  25W LED  | <b>VOLTAGE</b> ☐ 120V ☐ 277V   | DRIVER  ST - Standard  DL - 0-10V Dimming  DT - TRIAC  * Please specify dimming method (ELV). |
| MOUNTING  S4-Suspension 4Feet  S6-Suspension 6Feet  Feet*  *Please specify required Length. | LOUVER  WH - White BK - Black | ED TUBE FINISH  WH - White BK - Black GR - Grey*  *Supply with White Cord & Canopy | 30K - 3000Kelvin 35K - 3500Kelvin 40K - 4000Kelvin *Other options are available. |   |
| ACOUSTIC FINISH*  | t .                           |  |  |   |
| □ <b>01</b> □ 02  | 03 04                         | □ 05 □ 06  | □ 07 □ 09  | □ 11 □ 12   |
| 15  | 24                            | □   26     □   28  | □ 30 □ 31  | 32 🗆 33   |
| . rease specing reputation button in late i   | many or endring (60.64)       |  |  |   |
| LUMEN OUTPUT: Watts 30K 35K   | 40K                           |  | Project:   |   |

| Watts | 30K     | 35K     | 40K     |
|-------|---------|---------|---------|
| 15W   | 1400 lm | 1430 lm | 1460 lm |
| 20W   | 1910 lm | 1950 lm | 1990 lm |
| 25W   | 2350 lm | 2400 lm | 2450 lm |

Type:

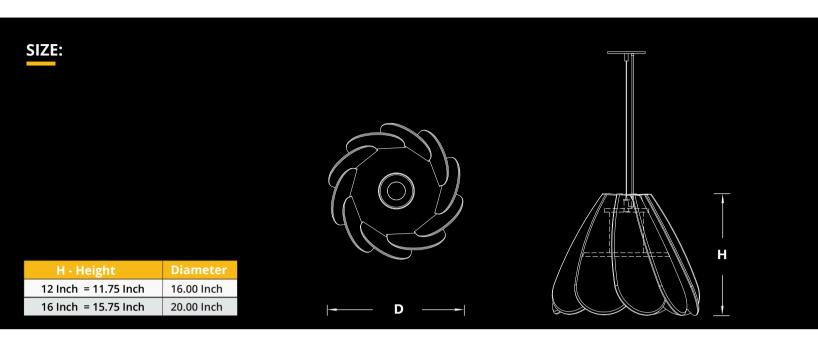
**\** 905-830-0339 / 1-800-667-9281

info@edisonlighting.ca

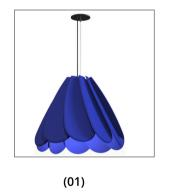


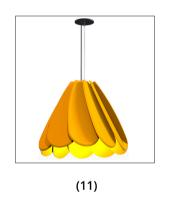
www.edisonlighting.ca





## **FINISHES:**

















905-830-0339 / 1-800-667-9281

info@edisonlighting.ca



www.edisonlighting.ca