

 Project Name______

 Product Code______

 SKU No.______

 Memo ______

 Data



CURVE MAGNETIC TRACK PROFILE







Thanks to the curvy series, the magnetic track system is more than just straight, become curvaceous. Full circle isn't the purpose, compare to realizing the lines in different and gorgeous shapes. Provided with different types and colors, curvy series works perfectly with straight profile to build up various scenes.

CURVE MAGNETIC TRACK PROFILE

GENERAL SPECIFICATION

Material Aluminum

Color RAL9004 Black/RAL 9003 White

Input Voltage 24Vdc Input Current 8A Max







Ordering Information

Example: CMTS-11-24V-BK

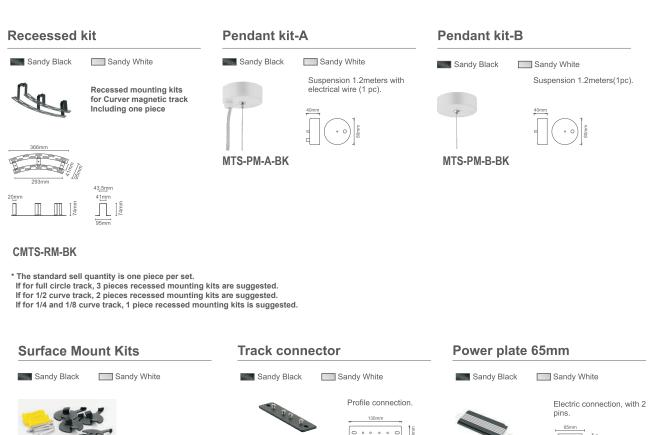
Series	_ Length	_ Voltage	Installation	- Frame Finish
CMTS -Curve Magnetic Track Profile	11 - In circle	24V -24Vdc ¹	Need to order and ship separately ²	BK -Black ³
	12 - In 1/2 circle 14 - In 1/4 circle		PMK - Pendant Mount Kits	Optional WH -White ³
	18 - In 1/8 circle		SMK- Surface Mount Kits	
			RMK- Recessed Mount Kits	

Notice:

- 1. 24V constant voltage LED drivers can be choosed in the following driver list. The 24V constant voltage LED drivers also can be supplied by customer.
- 2. Different mounting kits need to be bought separately. Please check the details in the following accessory list.
- 3. Black finish is standard. Custom color is available for a premium setup fee. Consult customer service for additional information.



ACCESSORIES (ORDER AND SHIP SEPARATELY)









CONSTANT VOLTAGE LED DRIVER LIST (ORDER AND SHIP SEPARATELY)

NON-DIMMABLE LED DRIVER

50W



XLG-50-24

50W, non-dimmable Size: 180x63x35.5mm input voltage: AC100-305V, output voltage: 24V DC 100W



XLG-100-24

100W, non-dimmable Size: 180x63x35.5mm input voltage: AC100-305V, output voltage: 24V DC 150W



XLG-150-24

150W, non-dimmable Size: 180x63x35.5mm input voltage: AC100-305V, output voltage: 24V DC 200W



XLG-200-24

200W, non-dimmable Size: 180x63x35.5mm input voltage: AC100-305V, output voltage: 24V DC

5 IN 1 DIMMABLE LED DRIVER

80W



KVG-24080-DWJ

80W, Triac/0-10V/1-10V/10V PWM Size: 220x93x41mm input voltage: 120-277V

output voltage: 24V DC

100W



KVG-24100-DWJ

100W, Triac/0-10V/1-10V/10V PWM Size: 220x93x41mm input voltage: 120-277V

output voltage: 120-277V

150W



KVG-24150-DWJ

150W, Triac/0-10V/1-10V/10V PWM Size: 260x103x46mm

input voltage: 120-277V output voltage: 24V DC

200W



KVG-24200-DWJ

200W, Triac/0-10V/1-10V/10V PWM Size: 260x103x46mm

input voltage: 120-277V output voltage: 24V DC

DALI INTELLIGENT LED DRIVER

100W



LM-100-24-G1D2

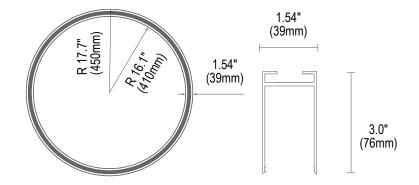
100W, DALI-2, Push DIM Size: 352×43×30mm(L×W×H) input voltage: AC120-277V, output voltage: 24V DC



DIMENSION

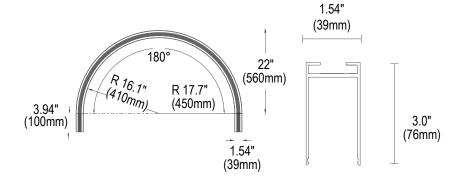
CURVE IN CIRCLE





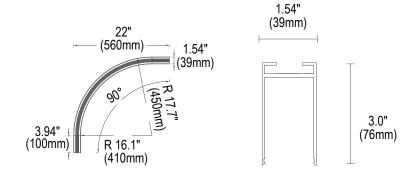
CURVE IN 1/2





CURVE 4/1





CURVE 8/1



