

ROUND SPOT SERIES MAGNETIC TRACK LIGHT

GENERAL **S**PECIFICATION

The Round Spot series is available in two sizes and is designed to work with our Magnetic Track System. The junction arm is integrated in the Spots body, keeping the body centered on the track while allowing for 360° rotation along the horizontal plane and 90° rotation along the vertical plane. The fixture is available in three beam angles.

CCT: 2700K/3000K/4000K CRI: RA90 DIM: Triac,0/1-10V, Installation: Magnetic Environment: Indoor

DIMENSION

5.4" (137mm)

Small 8W



Large 15W



5.4" (137mm) 5.6" (143mm) 5.6" (143mm) 5.9" (151mm) 5.9" (151mm) 5.9" (151mm)

Ordering Information Example: RSS08-3090-24V-30-MTM-BK

5.4" (137mm)

4.8" (122mm)

Series	Size	Watts	- CCT&CRI	- Voltage	Lens	Installation	- Finish
RS	S - Small	all 08 - 8W - 2790 - 2700K 90Ra - 24V -24Vdc ¹ 10 - 10 degr	10 - 10 degree	MTM - Magnetic	- BK -Black ²		
			3090 - 3000K 90Ra		20 - 20 degree	Track Mount	Optional WH -White ²
	L - Large	15 - 15W	4090 - 4000K 90Ra		30 - 30 degree		

Notice:

1. The fixture is used for 24V magnectic track system.

2. Standard Finish is black. Custom colors might be available for an additional fee. Please check with Customer Service for more information.

866-222-8866 info@abovealllighting.com www.AboveAllLighting.com

.6" (65mm





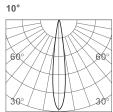


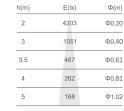
Small Spot 8W

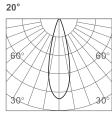
Large Spot 15W

PHOTOMETRY

All published luminaire photometric testing performed to IESNA LM-79-08 standards by a NVLAP certified laboratory.

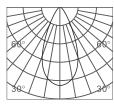


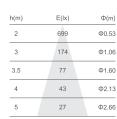




h(m)	E(lx)	Φ(m)	
1	2675	Φ0.26	
2	668	Φ0.53	
3	297	Φ0.80	
4	167	Φ1.06	
5	107	Φ1.33	

30°





PERFORMANCE DATA

Lumen values are estimated with LED data sheet.

Watts	Lens	Lumen Output	CRI	CCT	LPW
8	10/20/30°	400	90	3000K	50
15	10/20/30°	900	90	3000K	60



Five year limited warranty.

* Specifications subject to change without notice.