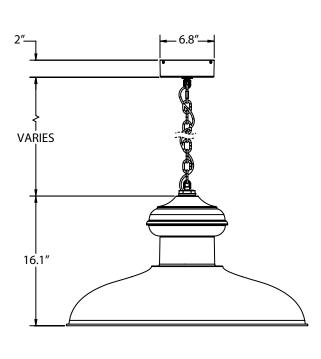
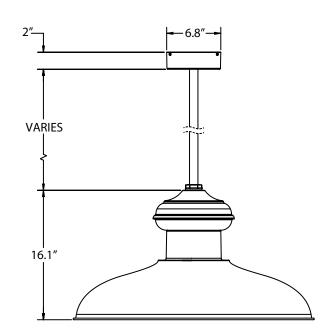


**IMPORTANT:** (1) All Powder Coat finished shades, Galvanized excluded, feature a white interior (2) Selection only applicable if Chain Hung Mount Style is selected in Section A, select NA if Stem or Studio Cable Mounting Style is selected (3) Selection only applicable if Studio Cable Mount Style is selected in Section A, select NA if Chain Hung or Stem Mounting Style is selected (4) Fixtures configured with GU24 sockets are non-returnable

## MOUNTING STYLE

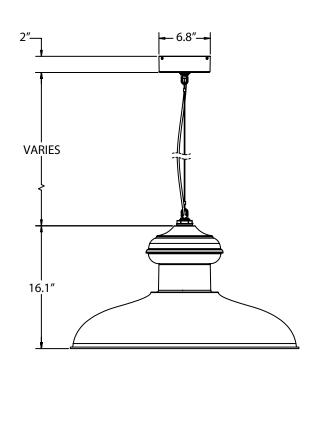




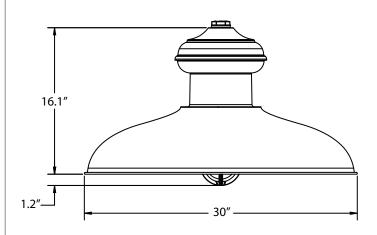


**STEM MOUNT PENDANT (S)** 

STUDIO CABLE (C-STU)



## LUMINAIRE DIMENSIONS



## BARN LIGHT ELECTRIC CO.

SPECIFICATIONS	
CERTIFICATIONS, LISTINGS & WARRANTY	LIGHT SOURCE
MADE IN THE USA Manufactured and Hand-Crafted in our 60,000 Square Foot Facility Located in Titusville, FL CSA LISTED FOR WET LOCATIONS	INCANDESCENT Medium Base E26 Socket, 120 VAC, 200W Max COMPACT FLUORESCENT Bi-Pin Base GU24 Socket, 120 VAC, 23W Max
Includes Stem Mount Options	
CSA LISTED FOR DAMP LOCATIONS Includes Chain Hung and Studio Cable Mount Options	
LIMITED WARRANTY For Additional Information on our Limited Warranty, Please See our Terms & Conditions	
CONSTRUCTION & FINISH	
POWDER COAT SHADE & CANOPY Hand-Spun from High Purity 3003-O Temper Aluminum	
POWDER COAT FINISHES Polyester Powder Coat Finishes are Electro-Statically Applied and Thermocured	
STUDIO CABLE 3/32" Galvanized Steel Cable	
STEM 3/4" Nominal (1.05" Actual) Sch 40, 6063 Aluminum Mounting Stem. Custom Lengths Available upon Request.	
CHAIN 4-Gauge Chain Complete with Quick Link for On-Site Adjustments to Chain's Length	