



Ordering Inforr	nation		Clear Form
Date :		Quantity :	
Project :		Note :	
Туре :			

Specifications

Luminaire | Example Code: L197-C20-1-2-W30H-C72-BA

Product	Canopy ¹	Version	CCT & CRI ²	Cord Length ³	Pendant Finish
L197					
	C1	2 0.2W	W22S 2200K 80+	Cord:	Aluminum Finishes:
	C3		W27H 2700K 90+	C72 72" (1830mm)	BA black anodized
	C4		W30H 3000K 90+	CX custom length	
	C20		W35H 3500K 90+		Architectural Finishes:
	C22		W41H 4100K 90+		WO white oak
					TK teak
					WN walnut
					ML maple

System Components (Ordered Separately)

Remote Driver :

* Consult MP Lighting Website or Factory.

Important Notes

Specification

See pg.3-5 - for different canopy options and its dimensions.
See pg.2 - for light quality and colour consistency details.
72" (1830mm) cord is included. Consult factory for custom cord length.

Warranty Notes & Disclaimer

Malfunction and damage to product due to incompatible dimming system or misuse will not be covered under warranty. Consult MP Lighting for recommended drivers. If the fixture has an option to be installed with a dimming control system, consult a dimming system manufacturer with minimum load before installing. MP Lighting reserves the right, at its sole discretion, at any time and without notice, to make design changes to any of our products. Consult MP Lighting website for most updated documentation.

L197

INTERIOR Pendant | For ceilings

• Dry location



Performance

Wattage	Driver Input Voltage	Power Consumption Budget per fixture (including driver)	LED output (Source)	Fixture Output (Delivered)		
0.2W	100-277V	0.2W	22 lm	2.7 lm		
Applicati	on					
Environme	nt Dr	y Location approved. IP 20.				
Mounting	10	CT				
Electrica						
Power Sup	plies Re	emote LED drivers (120-277V AC input, consta r	it voltage output): Fixtures to be	wired in parallel.		
Control	Di	n/off control mming: ELV or 0-10V dimming with appropriat ther options (consult factory): TRIAC/MLV, DM		nernet		
Luminair	e Construction					
LED Light S	W: W: W:	22S = CCT: 2200K, CRI (Ra): 80+, Colour Consi 27H = CCT: 2700K, CRI (Ra): 90+, Colour Consi 30H = CCT: 3000K, CRI (Ra): 90+, Colour Consi 35H = CCT: 3500K, CRI (Ra): 90+, Colour Consi 41H = CCT: 4100K, CRI (Ra): 90+, Colour Consi	stency: 3SDCM stency: 3SDCM stency: 3SDCM			
Standard Compliance		✓ WELL standard – Feature 58: Color Quality				
Weight		N/A				
Material		xture: machined marine-grade aluminum & PM	MA tip			
Supplied with		Standard installation housing: Canopy. Refer to Installation Sheet for details. Cord: 72" (1830mm) cord is included. Consult factory for custom cord length.				
Warranty 8		years limited warranty stimated useful life of LED is 50,000 hours.				
Ordered \$	Separately					
System Co		ower supplies: remote driver ease consult factory or visit <u>Recommended Dr</u> i	vers for available driver options.			

[∽] MPLIGHTING

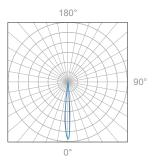
Mounting Options & Dimensions

LED Fixture Dimensions (shown with C20 canopy)



0.2W, 3000K, 90+ CRI

Polar Candela Distribution

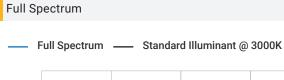


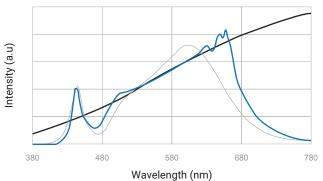
Illuminance at a Distance

Distance		Center Beam fc
0.5ft	0.15m	21.3fc
1.0ft	0.30m	5.5fc
1.5ft	0.46m	2.5fc
3.0ft	0.91m	0.7fc
4.5ft	1.37m	0.3fc
6.0ft	1.83m	0.2fc

Ra≥80

Delivered Lumen: 2.7Im
Vertical Beam Spread: 44.6°
Horizontal Beam Spread: 45.3°





[∽] MPLIGHTING

