L309

INTERIOR In-grade | For floor, ceilings, walls, and stairs

Dry location







Ordering Information		Clear Form
Date :	Quantity :	
Project :	Note :	
Type :		

Specifications

Luminaire | Example Code: L309-2-W30H-D-S6

Product	Version	CCT & CRI	Aperture	Trim Finish
L309				S6
	1 1W	W22S 2200K 80+	S single	Stainless Steel Finish:
	2 2W	W27H 2700K 90+ W30H 3000K 90+	D double	S6 stainless steel 316
		W35H 3500K 90+		
		W41H 4100K 90+		

System Components (Ordered Separately)

Remote Driver :

Control System :

On/Off | Dimming ELV or 0-10 dimming Other options (consult factory) TRIAC/MLV, DMX, DALI, Casambi, PoE

Important Notes

Warranty Notes & Disclaimer

Malfunction and damage to product due to incompatible dimming system or misuse will not be covered under warranty. Consult MP Lighting for recommended drivers. If the fixture has an option to be installed with a dimming control system, consult a dimming system manufacturer with minimum load before installing. MP Lighting reserves the right, at its sole discretion, at any time and without notice, to make design changes to any of our products. Consult MP Lighting website for most updated documentation.

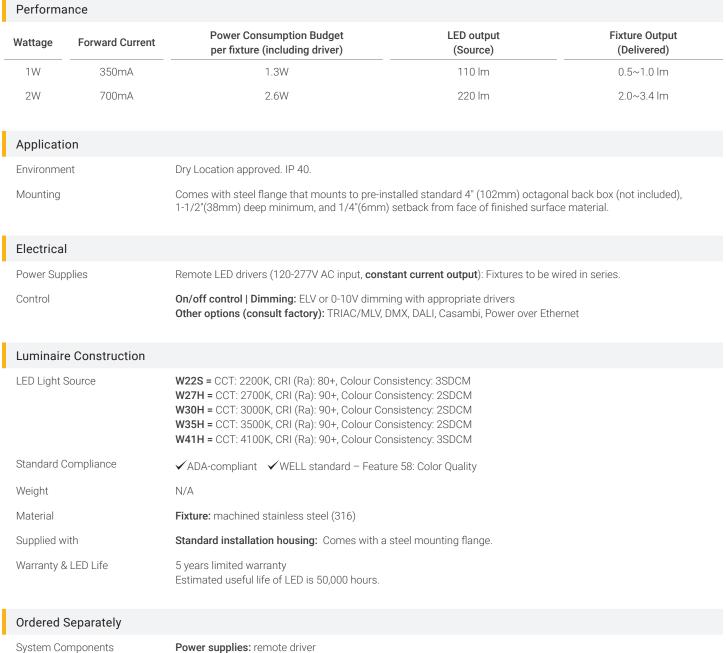
L309

INTERIOR

In-grade | For floor, ceilings, walls, and stairs

Dry location





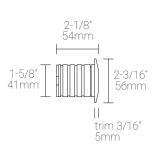
Power supplies: remote driver Please consult factory or visit <u>Recommended Drivers</u> for available driver options..

Mounting Options & Dimensions

LED Insert Dimensions

Fixture

Top View





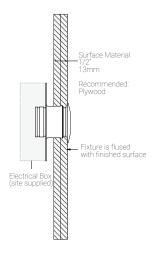
Single Aperture



Double Aperture

Wall Installation (shown with a mounting flange)

Fixture with a mounting flange



Appendix

Stainless Steel Finish



S6 stainless steel 316 S single aperture



S6 stainless steel 316 D double aperture 3D View (shown with double aperture)

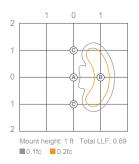
Beam





1W, 3000K, 90+ CRI

Isofootcandle Plot



Illuminance at a Distance

Location	Center Beam fc
A	0.1fc
В	0.22fc
С	0.07fc

Delivered Lumen: 0.5lm

Illuminance at a Distance

Center Beam fc

0.18fc

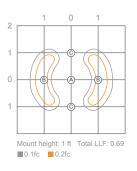
0.1fc

Location

A B

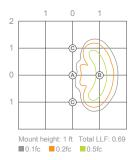
Delivered Lumen: 1 Im

Isofootcandle Plot



2W, 3000K, 90+ CRI

Isofootcandle Plot



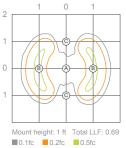
Illuminance at a Distance

ocation	Center Beam fc
A	0.13fc
В	0.4fc
С	0.1fc

Delivered Lumen: 2 Im

L

Isofootcandle Plot



Illuminance at a Distance

Location	Center Beam fc
A	0.21fc
В	0.3fc
С	0.15fc

Delivered Lumen: 3.4 Im

0.110	0.210	0.510