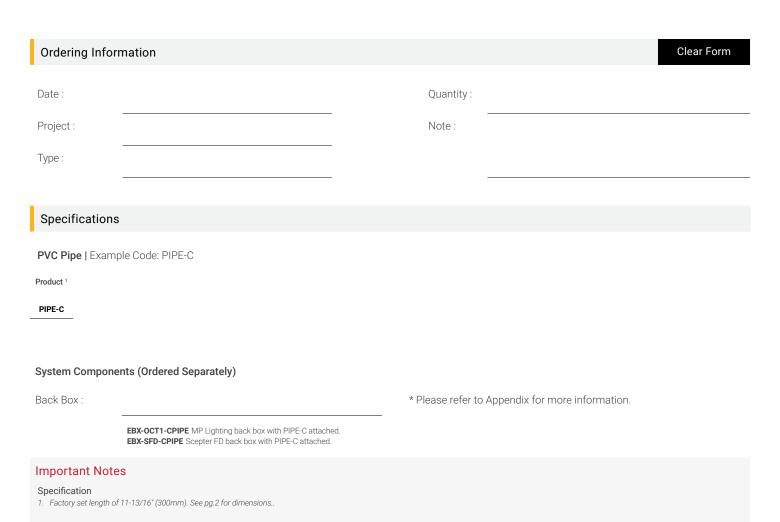
# PIPE-C

#### **EXTERIOR**

PVC Pipe | For landscaping

• Wet, Damp, and Dry location





# Application

Environment Dry / Damp / Wet Location approved.

Mounting Designed to be mounted to electrical and/or landscape pipes. Field cuttable.

Compatible with couplings, elbows, t-junction fittings for standard 1-1/2" PVC pipe (outer diameter 1-7/8", schedule

40, 80 and furniture grade pvc pipes.

Compatible Fixtures In-grade: L01, L08, L300, L304, L312, L320 & L324.

Spotlight: L930 B2

See pg.3 for product images of compatible fixtures. See pg.4-5 for application images of compatible fixtures.

### **Product Construction**

Weight 0.5 lbs (0.23 kg) per 11-13/16" (300mm)

Material Black PVC, UV stabilized

# **Mounting Options & Dimensions**

#### **PIPE-C** Dimensions

Dimensions

Length

3D View

OD

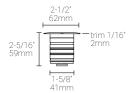
Ø1-7/8'
Ø48.3mm

11-13/16'
300mm

11-13/16'
300mm

#### Installation (shown with L01)

Fixture (L01) PIPE-C with L01



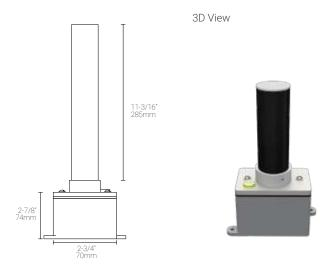


# Pipe with Back Boxes

#### EBX-OCT1-CPIPE: MP Lighting back box with PIPE-01-BK attached

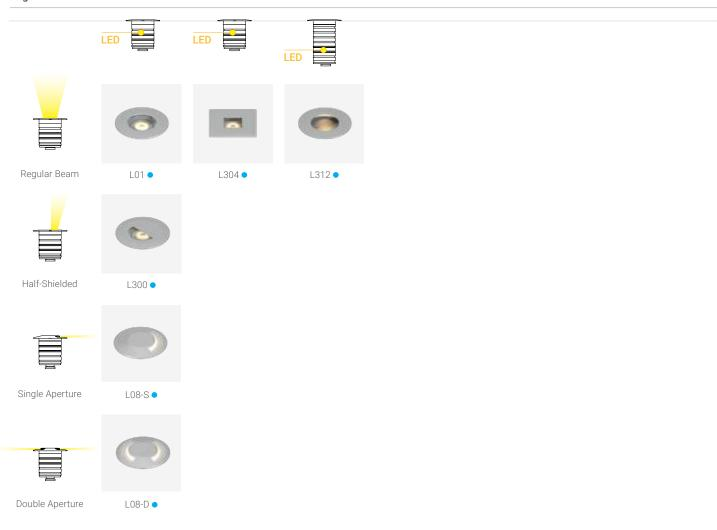


#### EBX-SFD-CPIPE: Scepter FD back box with PIPE-01-BK attached



# Compatible Fixtures

#### In-grade



# Spotlights



Shroud Options





DS - Dry Location Shroud

WS - Wet Location Shroud

# In-grade Installation

# L01 | Landscape | During Installation



L01 | Stairs/Wall | During Installation



L01 | Stairs/Ground | During Installation



L01 | Landscape | Complete Installation



L01 | Stairs/Wall | Complete Installation



L01 | Stairs/Ground | Complete Installation



<sup>\*</sup> Images will appear darker when printed.

# Spotlight Installation

L930 B2 | Landscape | During Installation



L930 B2 | Landscape | Complete Installation



<sup>\*</sup> Images will appear darker when printed.