[∽] MPLIGHTING

L57 INTERIOR Millwork & Cabinet | For ceilings, counters & cabinets • Dry location





Shown with with **NA** (no accessories)

Shown with with **SH** (metal shroud, silver) * Refer to Appendix for other shroud options.

Ordering Information		Clear Form
Date :	Quantity :	
Project :	Note :	
Туре:		

Specifications

Luminaire | Example Code: L57-C-3-W30H-N-NA-MA

Product	Mounting	Version	CCT & CRI ¹	Beam Angle	Shrouds/Accessories (optional)	Finish ²
L57	С	3				
	C coil spring clip	3 1W x 3	W22S 2200K 80+ W27H 2700K 90+ W30H 3000K 90+ W35H 3500K 90+ W41H 4100K 90+	N narrow flood 30° F flood 60°	NA no accessories SH metal shroud, silver SHB metal shroud, black	Aluminum Finishes: MA matte clear anodized BA black anodized BZ bronze WH white powder coat

System Components (Ordered Separately)

Remote Driver :

* Consult MP Lighting Website or Factory.

Important Notes

Specification

- 1. Refer to pg.2 for Light Quality & Colour Consistency details.
- Refer to Appendix or MP Lighting website for complete look of luminaire with different trim finish options.

Warranty Notes & Disclaimer

Malfunction and damage to product due to incompatible dimming system or misuse will not be covered under warranty. Consult MP Lighting for recommended drivers. If the fixture has an option to be installed with a dimming control system, consult a dimming system manufacturer with minimum load before installing. MP Lighting reserves the right, at its sole discretion, at any time and without notice, to make design changes to any of our products. Consult MP Lighting website for most updated documentation.



INTERIOR Millwork & Cabinet | For ceilings, counters & cabinets • Dry location







Shown with with $\boldsymbol{\mathsf{NA}}$ (no accessories)

Shown with with **SH** (metal shroud, silver) * Refer to Appendix for other shroud options.

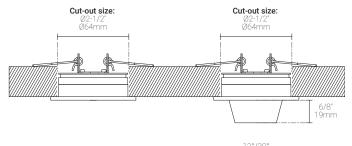
Performa	ance			
Wattage	Forward Current	Power Consumption Budget per fixture (including driver)	LED output (Source)	Fixture Output (Delivered)
3W	350mA	3.0W	330 lm	80-197 lm
Applicati	on			
Environme	ent	Dry Location approved. IP 40.		
Mounting		C: Recessed mount with coil spring clip. Mounts back box (supplied by others) using MP Lighting Cut-out size: Ø2-1/2" (Ø64mm)	5	8
Electrica	I			
Electrical		Remote LED drivers (120-277V AC input, consta Remote LED drivers (120-277V AC input, consta		
Control		On/off control Dimming: ELV or 0-10V dimming with appropria Other options (consult factory): TRIAC/MLV, DN		ernet
Luminair	e Construction			
LED Light	Source	W22S = CCT: 2200K, CRI (Ra): 80+, Colour Cons W27H = CCT: 2700K, CRI (Ra): 90+, Colour Cons W30H = CCT: 3000K, CRI (Ra): 90+, Colour Cons W35H = CCT: 3500K, CRI (Ra): 90+, Colour Cons W41H = CCT: 4100K, CRI (Ra): 90+, Colour Cons	sistency: 2SDCM sistency: 2SDCM sistency: 2SDCM	
Standard (Compliance	✓ ADA-compliant ✓ WELL standard – Feature	e 58: Color Quality	
Weight		N/A		
Material		Fixture: machined marine-grade aluminum		
Supplied v	vith	Standard installation: Comes with friction fit sp	ring clip or coil spring clip, and 2'(61	0mm) wire lead.
Warranty &	& LED Life	5 years limited warranty Estimated useful life of LED is 50,000 hours.		
Ordered	Separately			
System Co	omponents	Power supplies: remote driver Please consult factory or visit <u>Recommended D</u> Mounting Plate for Coil Spring Clip (PLT-CS-01 octagonal back box (supplied by others) in dryw): Refer to pg.4- Mounting Plate for	Installation with standard 4"

Mounting Options & Dimensions

LED Fixture Dimensions | with C, coil spring clip



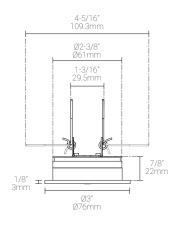
Shroud Options and Dimensions (shown with C, coil spring clip)



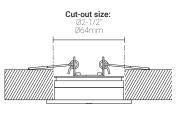
12°/30° FS (full shroud)

Recessed mount Installation | Shown with C, coil spring clip

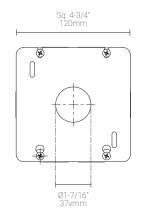
Fixture

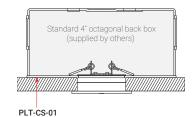


Push LED housing with coil spring clip into Ø1-1/2" (Ø38mm) hole until flush with surface.



PLT-CS-01 (ordered separately): Mounting plate for **C**, coil spring clip. Compatible with standard 4" back box (supplied by others). Recommended for drywall applications.

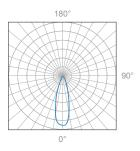




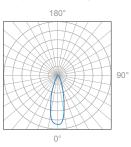
[∽] MPLIGHTING

3W, 3000K, 90+ CRI, 30°

Polar Candela Distribution NA (No Accessories)

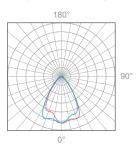


Polar Candela Distribution SH (Metal Shroud)

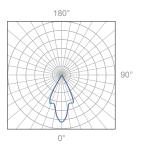


3W, 3000K, 90+ CRI, 60°

Polar Candela Distribution NA (No Accessories)



Polar Candela Distribution SH (Metal Shroud)



Illuminance at a Distance

Dist	ance	Center Beam fc	Beam Width			
3.0ft	0.91m	196.3fc	0.5ft	0.15m	0.5ft	0.15m
6.0ft	1.83m	46.9fc	0.9ft	0.27m	0.9ft	0.27m
9.0ft	2.74m	24.5fc	1.4ft	0.42m	1.4ft	0.42m
12.0ft	3.66m	13.9fc	1.9ft	0.58m	1.9ft	0.58m
15.0ft	4.57m	9fc	2.3ft	0.70m	2.3ft	0.70m
18.0ft	5.49m	6.4fc	2.8ft	0.85m	2.8ft	0.85m

Delivered Lumen: 197lm

Vertical Beam Spread: 26.2°
 Horizontal Beam Spread: 26.2°

Illuminance at a Distance

Dist	ance	Center Beam fc	Beam Width			
3.0ft	0.91m	131.2fc	0.4ft	0.12m	0.4ft	0.12m
6.0ft	1.83m	30.9fc	0.8ft	0.24m	0.8ft	0.24m
9.0ft	2.74m	16fc	1.2ft	0.37m	1.2ft	0.37m
12.0ft	3.66m	9.2fc	1.6ft	0.49m	1.6ft	0.49m
15.0ft	4.57m	6fc	2.0ft	0.61m	2.0ft	0.61m
18.0ft	5.49m	4.3fc	2.4ft	0.73m	2.4ft	0.73m

Delivered Lumen: 135lm

Vertical Beam Spread: 22.9° Horizontal Beam Spread: 22.9°

Illuminance at a Distance

Dist	ance	Center Beam fc	Beam Width			
3.0ft	0.91m	56.5fc	1.2ft	0.37m	1.2ft	0.37m
6.0ft	1.83m	14.9fc	2.4ft	0.73m	2.4ft	0.73m
9.0ft	2.74m	5.4fc	3.6ft	1.10m	3.6ft	1.10m
12.0ft	3.66m	3.3fc	4.8ft	1.46m	4.8ft	1.46m
15.0ft	4.57m	2.1fc	5.9ft	1.80m	5.9ft	1.80m
18.0ft	5.49m	1.6fc	7.1ft	2.16m	7.1ft	2.16m

Delivered Lumen: 143lm

Vertical Beam Spread: 70.8°
 Horizontal Beam Spread: 70.8°

Illuminance at a Distance

Dist	ance	Center Beam fc	Beam Width			
3.0ft	0.91m	40.5fc	1.0ft	0.30m	1.0ft	0.30m
6.0ft	1.83m	10.1fc	2.0ft	0.61m	2.0ft	0.61m
9.0ft	2.74m	4.5fc	3.1ft	0.94m	3.1ft	0.94m
12.0ft	3.66m	2.6fc	4.1ft	1.25m	4.1ft	1.25m
15.0ft	4.57m	1.6fc	5.1ft	1.55m	5.1ft	1.55m
18.0ft	5.49m	1.2fc	6.1ft	1.86m	6.1ft	1.86m

Delivered Lumen: 135lm
Vertical Beam Spread: 54.2°
Horizontal Beam Spread: 54.2°

[∽] MPLIGHTING

Appendix

Aluminum Finishes



MA matte clear anodized NA no accessories



MA matte clear anodized SH metal shroud, silver



BA black anodized NA no accessories



BA black anodized SHB metal shroud, black



BZ bronze NA no accessories



WH white powder coat NA no accessories