X51C

INTERIOR

Spotlight | For ceilings, walls & counters

Dry location





Ordering Information Clear Form					
Date :					Quantity:
Project:					Note:
Type:					
Speci	fications				
Luminaire Example Code: X51-C3-2-1-MC					
Product	Canopy	Stem Length	Primary Voltage ³	Finish ¹	
X51				МС	
	C1	2 = 2" (51mm) X custom ²	1 120V 2 277V	Aluminum Finishes: MC matte chrome	
	C3 C4 C21	X Custom-	2 2//V	MC matte chrome	
	C23				
System Components (Ordered Separately)					
Remote Driver:					* Consult MP Lighting Website or Factory.
lm = = ···	ont Note	_			
Important Notes Specification					
Refer to Appendix or MP Lighting website for complete look of luminaire with different finish					
options. 2. Available in 1" (25mm) increments, maximum length 96" (2438mm). 3. Not applicable for C1 or C21 options.					
o. The applicable for or our options.					
Warranty Notes & Disclaimer					
Malfunction and damage to product due to incompatible dimming system or misuse will not be covered under warranty. Consult MP Lighting for recommended drivers. If the fixture has an option to be installed with a dimming control system, consult a dimming system manufacturer with minimum load before installing. MP Lighting reserves the right, at its sole discretion, at any time and without notice, to					
installed with a dimming control system, consult a dimming system manufacturer with minimum load before installing. MP Lighting reserves the right, at its sole discretion, at any time and without notice, to make design changes to any of our products. Consult MP Lighting website for most updated documentation.					

X51C

INTERIOR

Spotlight | For ceilings, walls & counters

Dry location





Application

Environment Dry Location approved. IP 20.

Mounting C1/C21/C23: Retrofit to existing standard octagonal box using custom mounting plate (included). Requires remote

class II transformer (not included).

C3/C4: Retrofit to existing standard octagonal box using custom mounting plate (included). Requires remote class II

transformer (included).

Luminaire Construction

LED Light Source Lamp supplied by others.

Recommended: MR16, 50 W max or LED MR16 (SORAA lamp) 10W max.

Weight N/A

Material Fixture: Machined aluminum with electroplated finish.

Supplied with Standard installation housing: Comes with an adapter plate, two #8-32 screws, and wire nuts.

Warranty & LED Life 5 years limited warranty.

Estimated useful life of LED is 50,000 hours.

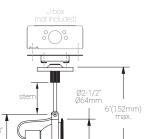
Ordered Separately

System Components Lamp

Mounting Options & Dimensions

LED Fixture Dimensions (with C1)

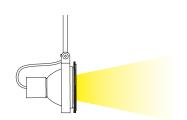
Fixture



3D View



Beam (with lamp supplied by others)



C1

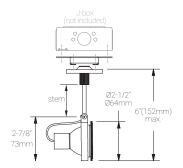
Canopy

Fixture with Canopy

Dimensions







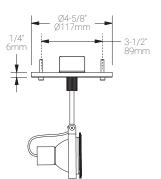
С3

Canopy

Fixture with Canopy



Dimensions



Mounting Options & Dimensions

C4

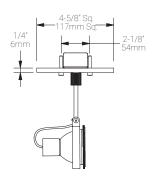
Canopy

Fixture with Canopy

Dimensions







C21

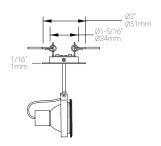
Canopy

Fixture with Canopy

Dimensions







C23

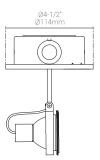
Canopy

Fixture with Canopy

Dimensions







Appendix

Aluminum Finishes



MC matte chrome