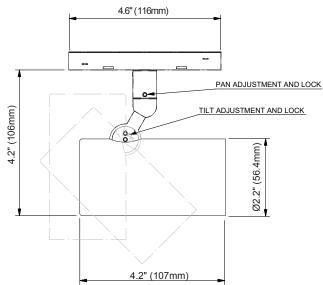
ZTA.50.LV Eutrac

inter•lux



Order Code	ZTA.50.LV Eutrac.light source.beam.finish		
Materials:	Aluminum		
Mount type:	Surface		
Light source	Osram Oslon Square LED		
	LED lifetime: L70, B1 at 66,000hrs Col consistency: 3 SDCM		
	Xicato XOB COB LED Xicato XTM 19mm LES LED module		
	LED lifetime: L70, B0, F0 at 50,000hrs Col consistency: 1x2 SDCM		
Output:	See table over page		
Dimming:	See table over page		
Finish:	Standard offering is RAL 9010 Pure White or Matt Black Internal lamptube is Matt Black Bespoke finishes are available		
Supply:	48V DC PSU		
Locking:	2mm Allen key required		
Available tilt:	130°		
Available pan:	363°		
Weight:	0.9lbs (0.4kg)		
Description:	ZTA is a truly unconstrained new product range, be that in choice of light source, optic, paint finish, control system or how it's mounted. With a simpler aesthetic, it offers versatility and a product that is truly maintainable, re-manufacturable and ultimately recyclable.		
Beams:	See table over page		
Accessories:	Can accommodate up to 2 x Ø2" (50mm) lens or louver		



STOANE LIGHTING



Outputs and Beams

inter•lux

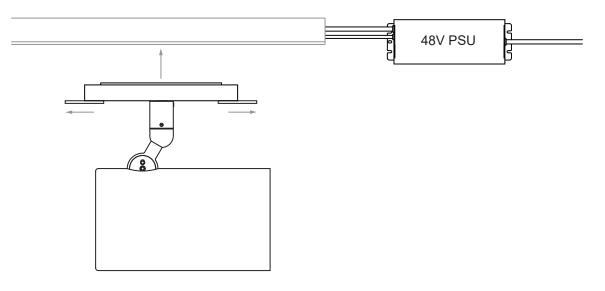
High output, fixed optics	Low output, fixed optics and Zoom	Dedicated Very Narrow spot	Wall wash
	(°O)		
Xicato XOB 0.39" (9.8mm)	Xicato XOB 0.24" (6mm)	Oslon Star	0.75" (19mm) XTM
Dimming Option	Dimming Option	Dimming Option	Dimming Option
0-10V, Wireless (Xicato)	0-10V, Wireless (Xicato)	0-10V, Wireless (Xicato)	0-10V, Wireless (Xicato)
CRI ≥ 90 CRI ≥ 95 1513lm 1341lm (Initial @ 3000K) (Initial @ 3000K) 11.9W at 350mA Typ. 34Vf	CRI ≥ 90 CRI ≥ 95 873Im 798Im (Initial @ 3000K) 7.9W at 250mA Typ. 31.6Vf Typ. 31.6Vf	CRI ≥ 90 252Im (Initial @ 3000K) 3W at 1050mA Typ. 3Vf	CRI ≥ 80 CRI ≥ 95 1630Im 1400Im (Initial @ 3000K) (Initial at 3000K) 11.4W at 500mA 12.9W at 700mA Typ. 22.8Vf Typ. 18.4Vf
CCT	ССТ	CCT	CCT
2700K, 3000K, 3500K, or 4000K	2700K, 3000K, 3500K, or 4000K	2700K, 3000K, 3500K, or 4000K	2200K, 2700K, 3000K, 3500K, 4000K or 5600K
Beam Options	Beam Options	Beam Options	Beam Options
Narrow (15.1°) Medium (22°) Flood (31.2°) Flood 2 (44.3°) Wide Flood (64.5°)	Very Narrow (13.9°) Narrow (14.7°) Medium (24.1°) Flood (36.7°) Wide Flood (51.7°) Zoom (13.7°-48.1°)	Very Narrow (3.3°)	Wall Wash (81.3° x 53.7°)

Wiring

The ZTA.50.LV Eutrac is supplied with a Eutrac Led-Trac adaptor.

A suitable 48V supply should be connected to the track, the fittings on the track are connected in parallel.

The max number of fittings is limited by the power of the PSU.



Pull out tabs to release locking grips and insert the adaptor into the track.

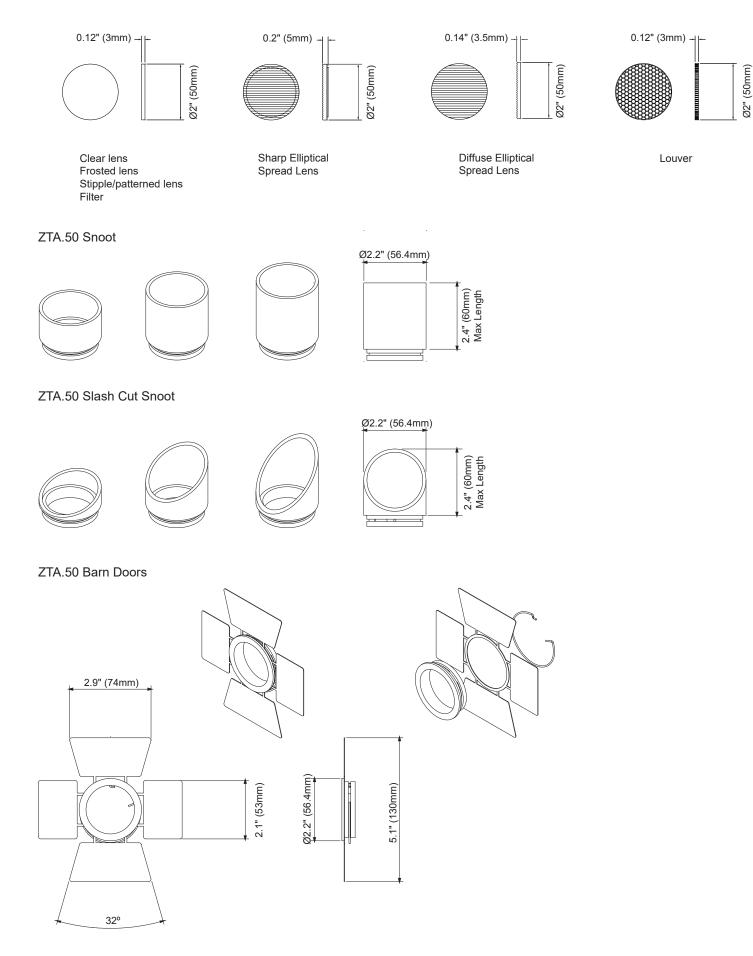
Push tabs in to secure in track.

The fitting will sit flush in the track if installed correctly (align the raised edge on the track adaptor with the groove in the track).

STOANE LIGHTING

Accessories

inter•lux



STOANE LIGHTING