ZTA.70.LV Eutrac

inter•lux



		4.6" (116mn	<u>1)</u>		
6.3" (159mm)	5" (127mm)	4.5 (TTOTTIT)			
6.3" (5" (1		Ø3" (76mm)		
ļ					
		5" (12	28mm)		

Order Code ZTA.70.LV Eutrac.light source.beam.finish				
Materials:	Alumin um			
Mount type:	Surface			
Light source	Xicato XOB COB LED			
Light source	Xicato XTM 19mm LES LED module			
	LED lifetime: L70, B0, F0 at 50,000hrs Col consistency: 1x2 SDCM			
Output:	See table over page			
Dimming:	See table over page			
Finish:	Standard offering is RAL 9010 Pure White or Matt Black Internal lamptube is Matt Black Bespoke finishes are available			
Supply:	48V DC PSU			
Locking:	2mm Allen key required			
Available tilt:	130°			
Available pan:	363°			
Weight:	1.3lbs (0.6kg)			
Description:	ZTA is a truly unconstrained new product range, be that in choice of light source, optic, paint finish, control system or how it's mounted. With a simpler aesthetic, it offers versatility and a product that is truly maintainable, re-manufacturable and ultimately recyclable.			
Beams:	See table over page			
Accessories:	Can accommodate up to 2 x Ø2.8" (70mm) lens or louver			

STOANE LIGHTING



Outputs and Beams

inter•lux

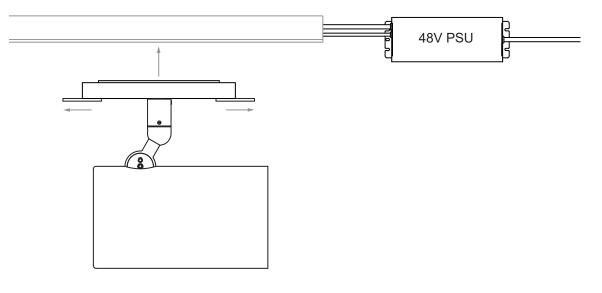
Very high output, fixed optics, Zoom and WW	High output, fixed optics	Low output, tight beams and Zoom	High output, wall wash
		٣Ŏ	
Xicato XOB 0.57" (14.5mm)	Xicato XOB 0.39" (9.8mm)	Xicato XOB 0.24" (6mm)	0.75" (19mm) XTM
Dimming Option	Dimming Option	Dimming Option	Dimming Option
0-10V, Wireless (Xicato)	0-10V, Wireless (Xicato)	0-10V, Wireless (Xicato)	0-10V, Wireless (Xicato)
CRI ≥ 90 CRI ≥ 95 3066lm 2745lm (Initial @ 3000K) (Initial @ 3000K) 23.7W at 700mA 23.7W at 700mA Typ. 33.9Vf Typ. 33.9Vf	CRI ≥ 90 CRI ≥ 95 1513Im 1341Im (Initial @ 3000K) (Initial @ 3000K) 11.9W at 350mA 11.9W at 350mA Typ. 34Vf Typ. 34Vf	CRI ≥ 90 CRI ≥ 95 873Im 798Im (Initial @ 3000K) (Initial @ 3000K) 7.9W at 250mA 7.9W at 250mA Typ. 31.6Vf Typ. 31.6Vf	CRI ≥ 80 CRI ≥ 95 2700lm 2140lm (Initial @ 3000K) 19.9W at 700mA Typ. 28.4Vf Typ. 28.4Vf
ССТ	CCT	ССТ	ССТ
2700K, 3000K, 3500K, or 4000K	2700K, 3000K, 3500K, or 4000K	2700K, 3000K, 3500K, or 4000K	2200K, 2700K, 3000K, 3500K, 4000K or 5600K
Beam Options	Beam Options	Beam Options	Beam Options
Narrow (22°) Medium (24.5°) Flood (31.7°) Flood 2 (45.7°) Wide Flood (60.9°) Zoom (22.9°-39.3°) Wall Wash (81.3°-41.4°)	Narrow (15.1°) Medium (22°) Flood (31.2°) Flood 2 (44.3°) Wide Flood (64.5°) Zoom (16.6°-41.2°)	Very Narrow (10.9°) Medium (22°) Flood (35.5°) Flood 2 (49°) Wide Flood (66°)	Narrow (22.7°) Medium (27.4°) Flood (37.4°) Wide Flood (43.5°) Wall Wash (89.5° x 55°) "Wall Wash output is 2100m @80CRL 1860m @86CRI

Wiring

The ZTA.70.LV Eutrac is supplied with a Eutrac Led-Trac adaptor.

A suitable 48V supply should be connected to the track, the fittings on the track are connected in parallel.

The max number of fittings is limited by the power of the PSU.



Pull out tabs to release locking grips and insert the adaptor into the track.

Push tabs in to secure in track.

The fitting will sit flush in the track if installed correctly (align the raised edge on the track adaptor with the groove in the track).

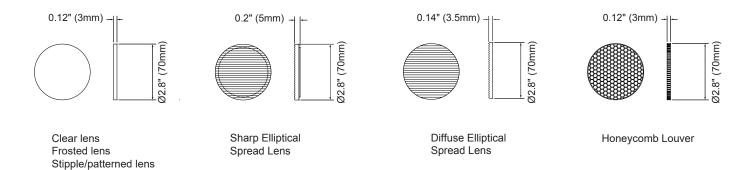
STOANE LIGHTING

410 381 1497 inter-lux.com answers@inter-lux.com *Inter-lux reserves the right to make technical changes without notice.*

Accessories

Filter

inter•lux

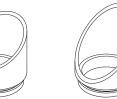


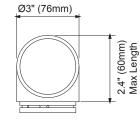
ZTA.70 has provision for two accessories. Only one accessory can be used with the following attachments:

ZTA.70 Snoot

ZTA.50 Slash Cut Snoot

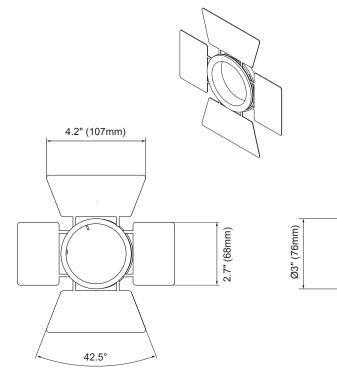


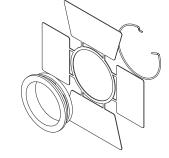




6.7" (170mm)







STOANE LIGHTING

410 381 1497 inter-lux.com answers@inter-lux.com Inter-lux reserves the right to make technical changes without notice.