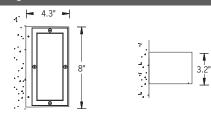
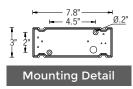


2x8w COB 2x564 Lumens **IP65** • Suitable For Wet Locations IK07 • Impact Resistant Weight 3.5 lbs





Construction

Aluminum

Less than 0.1% copper content – Marine Grade 6060 extruded & LM6 Aluminum High Pressure die casting provides excellent mechanical strength, clean detailed product lines and excellent heat dissipation.

<u>Pre paint</u>

8 step degrease and phosphate process that includes deoxidizing and etching as well as a zinc and nickel phosphate process before product painting.

Memory Retentive -Silicon Gasket Provided with special injection molded "fit for

purpose" long life high temperature memory retentive silicon gaskets. Maintains the gaskets exact profile and seal over years of use and compression.

Thermal management

LM6 Aluminum is used for its excellent mechanical strength and thermal dissipation properties in low and high ambient temperatures. The superior thermal heat sink design by Ligman used in conjunction with the driver, controls thermals below critical temperature range to ensure maximum luminous flux output, as well as providing long LED service life and ensuring less than 10% lumen depreciation at 50,000 hours.

Surge Suppression

Standard 10kv surge suppressor provided with all fixtures.

BUG Rating B0 - U4 - G0

Finishina

All Ligman products go through an extensive finishing process that includes fettling to improve paint adherence.

<u>Paint</u>

UV Stabilized 4.9Mil thick powder coat paint and baked at 200 Deg C. This process ensures that Ligman products can withstand harsh environments. Rated for use in natatoriums.

Hardware

Provided Hardware is Marine grade 316 Stainless steel.

Anti Seize Screw Holes

Tapped holes are infused with a special anti seize compound designed to prevent seizure of threaded connections, due to electrolysis from heat, corrosive atmospheres and moisture.

Crystal Clear Low Iron Glass Lens

Provided with tempered, impact resistant crystal clear low iron glass ensuring no green glass tinge.

Optics & LED

Precise optic design provides exceptional light control and precise distribution of light. LED CRI > 80

Lumen - Maintenance Life

L80 /B10 at 50,000 hours (This means that at least 90% of the LED still achieve 80% of their original flux)

Façade-mounted building and area lighting range. Sleek, compact and expansive luminaire family with lighting packages and optics to address any need.

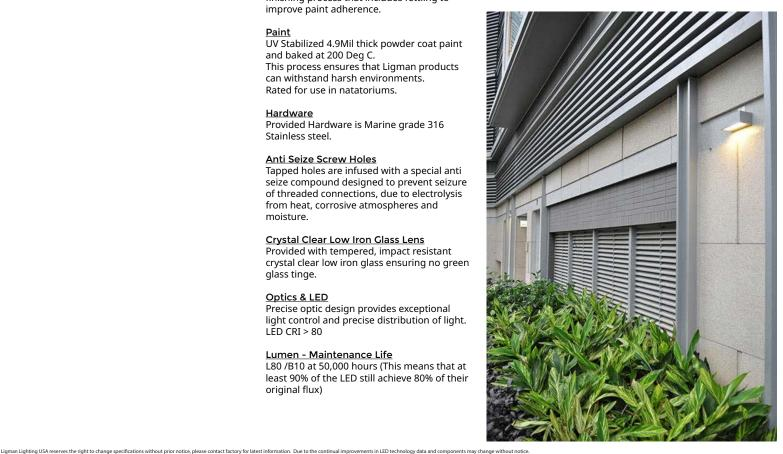
A range of small, square and rectangular wall mounted luminaires with options of upward or downward light distributions. Ideally suited to illuminate the wall and surfaces in front of wall and for light accents on vertical surfaces using high efficiency LED's. The Gino is suitable for indoor and outdoor applications and provides a clean, visually appealing solution for small, unobtrusive wall mounted luminaires.

This luminaire is available in 2 different sizes and in combinations of down, up or up/down light distributions. The Gino 1 and Gino 2 have a decorative spike option for added lighting effects. The Gino 1 and 2 mounts over a 3" octagonal junction box, a 4" j-box cover plate is available upon request. Frosted or clear lenses are available.

Additional Options (Consult Factory For Pricing)



SCDT Surface Conduit Decorative Trim



UGI-31601 Gino 3 Up/Downlight





ORDERING EXAMPLE || UGI - 31601 - 2x8w - W30 - 02 - 120/277v - Options





ABBILIONAL OF IIC

NAT - Natatorium Rated

C - Clear Lens

SCDT - Surface Conduit Decorative Trim

4J - Mounting Plate for 4" Junction Box



Gino Product Family



• UGI-31581-2x4w-2x236lm




• UGI-31631-2x6w-2x444lm



• UGI-31582-2x2w-2x51lm

• UGI-31591-5w-236lm





• UGI-31584-2x2w-2x5lm

• UGI-31583-2x2w-2x27lm



• UGI-31593-2w-3lm



• UGI-31621-6w-444lm



• UGI-31601-2x8w-2x564lm



• UGI-31651-2x10w-2x982lm

• UGI-31592-2w-51lm



• UGI-31611-8w-564lm



• UGI-31641-10w-982lm