

Project:			
Fixture Type:			
Location:			
Contact:			

P8061 Series

5" LED New Construction and Remodel • Wet Location



Specifications:

Description:

The P8o61 is ideal for use in both new construction as well as remodel/retrofit. Light output is comparable to that of a typical 65W incandescent downlight, providing up to 75% energy savings. The P8o61 is equipped with both Edison base adaptor and quick link connector allowing easy installation in many standard incandescent recessed housings.

Construction:

- · Diffused polycarbonate lens controls direct glare from the LEDs
- Easy "Push and Twist" installation with (3) friction spring clips
- Can be installed in most competitors 5" recessed housings
- Dimmable to 10% with many electronic low voltage dimmers
- Suitable for use in IC or NON-IC Applications with 25°C (77°F) continuous room side ambient temperature.
- Provided with quick link for use with E26 Edison Base adapter
- This product is not available for sale into the State of California.

Performance:

Input Power	13W
Input Voltage	120V
Input Frequency	60Hz
Lumens/LPW	661/51 (LM-79)
ССТ	3000K
CRI	90+
Life	60,000 (L70/TM-21)
EMI/RFI	FCC Title 47, Part 15, Class B
Min. Start Temp	-30° C
Max. Operating Temp	30° C
Warranty	5 yrs.
Labels	cCSAus classified for wet locations

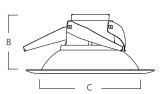
P8061-28/30K9-AC1-L06

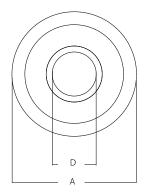
Images:



Dimensions:

- (A) Outside Diameter: 6.2"
- (B) Height: 4"
- (C) Inside Diameter: 4.5"
- (D) Light Emitting Surface (LES): 2.75"





Catalog number:

Base	Finish	Color Temp	CRI	Voltage	Lumen Package
P8061	20 - Bronze 28 - White 31 - Black 82 - Metallic Gray	30K - 3000K	9 - 90+	AC1 - 120V	L06 - 661 Lumens



P8061 Series

5" LED New Construction and Remodel • Wet Location



Photometrics:

P8061-28/30K9-AC1-L06

ELECTRICAL DATA P8061-28/30K9-AC1-L06

Input Voltage 120V Input Frequency 50-60 Hz Input Current 0.11A Input Power 12.8W >0.90 Power Factor THD <20% EMI Filtering FCC 47CFR Part 15, Class B

Operating Temperature -30°C to 60°C

Dimming Yes*

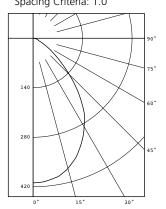
Over-voltage, over-current, short-circuit protected *See Dimming Notes for more information

PERFORMANCE DATACHART

Single l	Single Unit, Initial Footcandles, 30" Work Plane				Ceiling Multiple Units, Initial Footcandles, 30" Wor			ork Plane			
Nadir		10°		20°		30°	to Floor			Plane,	SMH = 1
FC	FC	Dia (ft)	FC	Dia (ft)	FC	Dia (ft)	Height (ft)	Fixture Spacing (ft)	RCR 2	RCR 5	RCR 7
33	31	1	24	3	15	4	6	4.0	44	33	28
14	13	2	10	4	6	6	8	6.0	18	13	11
6	6	3	5	6	3	9	10.5	9.0	8	6	5
5	4	3	3	7	2	11	12	10.0	6	4	4

P8061-28/30K9-AC1-L07

LED Light Engine: 3000K 90 CRI System Wattage: 12.8 Fixture delivered lumens: 661 Fixture Efficacy: 51.6 Spacing Criteria: 1.0



CANDELA DISTRIBUTION						
DEG	CANDEL					
0	409					
5	406					
15	381					
25	325					
35	250					
45	145					
55	65					
65	22					
75	12					
85	4					
90	0					

Test No. 15.01694

Tested at 25°C Ambient in accordance to IESNA LM-79-2008

Tested in P84-AT housing

ZONAL LUMEN SUMMARY								
ZONE	LUMENS	%LUMINAIRE						
0-30	295	44.5%						
0-40	449	67.9%						
0-60	620	93.8%						
0-90	661	100.0%						
	•	•						

COEFFICIENTS OF UTILIZATION

Zonal Cavity Method

	onal cavity Method									
	% Effective Ceiling Cavity Reflectance									
ity		8	0%		70	%	50%		30%	
Ç.a≷		20	% Effe	ective	Floor C	avity	Reflec	tance		
Room Cavity Ratio				%	Wall Re	eflecta	ince			
Rc	70	50	30	10	70	10	50	10	50	10
1	112	108	105	102	109	100	102	97	98	94
3	97	88	82	77	95	76	84	75	82	74
5	84	74	66	61	82	60	71	60	69	59
7	74	62	55	49	72	49	60	49	59	49
9	65	53	46	41	64	41	52	41	51	41
P8061-28/30K9-AC1-L07 Test No. 15.01694										

P8061-28/30K9-AC1-L07

Test No. 15.01694



P8061 Series

5" LED New Construction and Remodel • Wet Location



Dimming Notes:

P8061-28/30K9-AC1-L06

P8061 is designed to be compatible with many Electronic Low Voltage (ELV-Reverse Phase) controls. LED rated dimmer controls may offer favorable dimming performance. The following is a partial list of known compatible dimmer controls:

Electronic Low Voltage ELV Reverse Phase Controls

Leviton	Renoir II	AWRMG-EAW
Lutron	Diva Series	(Part Number DVELV-300)
Lutron	Maestro Series	(Part Number MAELV-600)
Lutron	Nova T Series	(Part Number NTELV-300)
Lutron	Spacer Series	(Part Number SPSELV-600)
Lutron	Vierti Series	(Part Number VTELV-600)

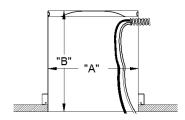
Incandescent Digital type dimmers are not recommended.

Dimming capabilities will vary depending on the dimmer control, load, and circuit installation. Always refer to dimmer manufacturer instructions or a controls specialist for specific requirements.

Dimmer control brand names where identified above are trade names or registered trademarks of each respective company.

Compatibilty of 5" Recessed Housings:

The P8o61's are cCSAus classified for us with Progress and most competitive recessed cans (with "A" and "B" dimensions) including:



"A"= 5 5/16 MIN. 6 1/8 MAX "B"= 5 1/2 MIN.

NOTES

- 1. Operation in ambient temperatures higher than those specified will shorten life.
- 2. Warranty is limited to repair and replacement of defective parts of the LED system and does not include labor or installation. Contact Technical Support for details.