

Project:	
ixture Type:	
ocation:	

P8005 Series

6" Pro-Optic® LED Wall Wash Downlight



SPECIFICATIONS:

General

- 6" commercial grade LED wall wash utilizing remote phosphor technology to obtain color consistency, energy savings, and low maintenance costs
- Suitable for commercial, retail or other institutional applications with ambient temperatures up to 35°C(95°F)

Housing

- One piece 22 gauge non-corrosive steel platform
- Wall Wash orientation may be field adjusted in 90° increments to housing
- Light commercial bar hangers included. Universal adjustable mouting brackets also accept 1/2" EMT or lathing channel (by others)
- Pre-wired J-box with snap on cover for easy access
- Approved for 8 (4 in/4 out) No. 12 AWG conductors rated for 90°C through wiring
- Snap in connections from driver compartment allow easy installation of LED trim assembly without tools above or below ceiling
- · Standard with ballast disconnect
- · Can be upgraded to accomodate technology improvements

Reflector

- · High purity aluminum Alzak, iridescence suppressed, semi-diffuse reflector
- · Self-flanged trim standard
- · White painted self-flanged trim (-28) option available

LED Light Engine

- Uses Philips Fortimo DLM Gen 4 1100 lumen or 2000 lumen LED modules
- · >50,000 hrs at 70% lumen maintenance
- 80 CRI in 30K, 35K or 40K CCT
- Remote phosphor LED technology utilizes high-brightness royal blue LEDs allowing phosphor lens to be exposed to less heat degredation than traditional LEDs
- · Provides more controlled color consistency fixture to fixture and over life
- Energy efficient providing 50 LPW delivered from fixture
- High purity aluminum reflector in white or Alzak. Painted white flange standard.

LED Driver

- Driver is designed to match the 50,000 hour minimum life expectancy of the system
- · Meets UL Class 2, inherent short circuit protection, self limited, overload protected
- · Integrated thermal feedback loop will gradually reduce current to protect system life
- Universal driver 120V-277V

Dimming

• Flicker-free o – 10V dimming to 10%

Labeling

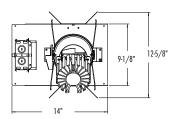
- · cCSAus certified to US and Canadian standards
- Suitable for wet locations
- 5 year warranty

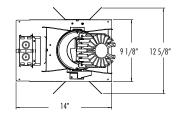
Images:

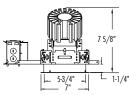


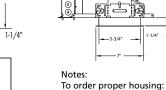
Ceiling Cutout: See Guide

STANDARD ORIENTATION FIELD CONFIGURABLE ORIENTATION









 Measure existing plaster frame aperture
 Use Compatibility Guide for selecting hsg

Dimensions shown are for the diameter of the frame flange at it's parrowest point.

CATALOG NUMBER:

SAMPLE: P8005-EBG4

HousingDescriptionVoltageVersionP8005- EB6" LED Wall Washblank - 120V - 277VG4- 4th Generation

SAMPLE: P8006-21A/30KG4

 Base
 ReflectorFinish
 Color Temp
 Version

 P8006 -1100 Lumens
 21A - Clear Alzak
 30K - 3000K
 G4- 4th Generation

 P8051-2000 Lumens
 22A - Gold ALzak
 35K - 3500K
 40K - 4000K



P8005 Series

LED Wall Wash · Recessed



Performance:	P8006-21A/30KG4	P8051-21A/30KG4
Input Voltage	120/277V	120/277V
Input Frequency	50/60Hz	50/60Hz
Input Current	0.12A (120v) 0.52A (277v)	0.22A (120v) 0.10A (277v)
Input Power	14.5W	26.5W
Constant Current Output	200-1000mA	200-1000mA
Power Factor	≥0.90	≥0.90
THD	<20%	<20%
EMI Filtering	FCC 47CFR PART 15, CLASS A	FCC 47CFR PART 15, CLASS A
Operating Temperature	-20° C to 40° C	-20° C to 40° C
Dimming	0-10V	0-10V

Over-voltage, over-current, shtort-circuit protected

Power consumption and photometric output may very with HDM or 2DM driver option

Dimming Notes:

Dimming 0-10V 100% to 10%

Pro-Optic LED driver is compatible with 0-10V type dimming controls. Recommended dimming controls are listed below.

Control Manufacturer	Wallbox Dimmer	Power Booster Available
Douglas Lighting controls	WPC 5721	
Entertainment Technology	Tap Glide TG600FAM120 (120V) Tap Glide Heatsink TGH1500FAM120 (120V) Oasis OA2000FAMU (120/277V)	
Honeywell, Inc.	EL 7315A1019 and EL7315A1009	EL7305A1010
HUNT Dimming	Preset Slide: PS-010-IV-120V and PS-010-WH-120V Preset Slide: PS-010-3W-IV-120V and PS-010-3W-WH-120V Preset Slide: PS-010-IV-277V and PS-010-WH-277V Preset Slide: PS-010-3W-IV-277V and PS-010-3W-WH-277V Preset Slide, controls FD-010: PS-IFC-010-IV- and PS-IFC-010-WH-120/277V Preset Slide, controls FD-010: PS-IFC-010-3W-IV- and PS-IFC-010-3W-WH-120/277V Remoted mounted unit: FD-010-120V and FD-010-277V	
Lehigh Electric Products Co.	Solitaire	PBX
Leviton Lighting Controls Div.	Leviton Centura Fluorescent Control System IllumaTechTM IP7 Series	CN100 PE300
Lutron Electronics Co., Inc.	Visit www.lutron.com/advance for the latest control information and selection	
PDM Electrical products	WPC-5721	
Starfield Controls	TR61 with DALI interface port	RT03 DAL Inet router
The Watt Stopper, Inc.	LS4 used with LCD-101 and LCD-103	