

Project:		
Fixture Type:		
Location:		
Contact:		

## 7IN LED Edgelit Recessed Downlight

et location listed	PROGRESS LED	- Crargiz ENERGY
		EINERGT

### **Description:**

Slim, low profile recessed downlight combines innovative technology, aesthetics, functionality and affordability. No housing or J-Box required for installation and wet location listed provides the ultimate flexibility. The low profile downlight is ideal for many residential, multi-family, commercial and hospitality applications. Featuring a detachable driver box, which can be mounted remotely for shallow ceiling installations. Energy efficient design provides up to a 75% energy savings and up to 54,000 hours of LED life. Flicker free dimming down to 10% with many Forward Phase (Triac) and Electronic Low Voltage (ELV) dimmers.

### **Specifications:**

- · White (-028) (Painted)
- · Die-cast aluminum construction
- · White Polycarbonate lens
- Slim, low profile recessed downlight combines innovative technology, aesthetics, and functionality
- · No housing or J-Box required for installation
- Featuring a detachable driver box, which can be mounted remotely for shallow ceiling installations
- · IC rated and Air-Tight
- Flicker free dimming down to 10% with many Forward Phase (Triac) and Electronic Low Voltage (ELV) dimmers
- Energy efficient design provides up to a 75% energy savings and up to 54,000 hours of
- · Dimmable to 10% brightness (See Dimming Notes)
- · ENERGY STAR® qualified
- · Meets California Title 24 JA8-2016

### Performance:

Number of Modules	1
Input Power	12.1w
Input Voltage	120 V
Input Frequency	60 Hz
Lumens/LPW	866/71.6 (LM-79)
ССТ	3000 K
CRI	90 CRI
Life (hours)	54,000 (L70/TM-21)
EMI/RFI	FCC Title 47, Part 15 Class B
Min. Start Temp	-30 °C
Warranty	5 year warranty
Labels	cCSAus Wet location listed
	ENERGY STAR® qualified
	Meets California Title 24 JA8-2016

### P800005-028-30

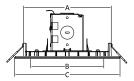
#### Images:

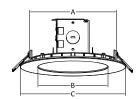
W



### **Dimensions:**

- (A) Inside Diameter: 6"
- (D) Light Emitting Surface (LES): 4.5"
- (C) Outside Diameter: 7" Height: 3"





A: INSIDE DIAMETER
B: LIGHT EMITTING SURFACE (LES) DIAMETER
C: OUTSIDE DIAMETER



# 7IN LED Edgelit Recessed Downlight



## Photometrics: P800005-028-30

ELECTRICAL DATA P800005-028-30

Input Voltage 120 V
Input Frequency 60 Hz
Input Current 0.1 A
Input Power 12.1
Power Factor 0.99
THD <20%

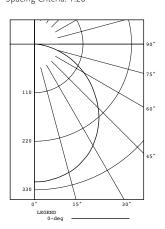
FCC FCC Title 47, Part 15 Class B

Operating Temperature  $-30\,^{\circ}\text{C}$  to  $30\,^{\circ}\text{C}$  Dimming Yes\*

\*See Dimming Notes for more information

### P800005-028-30

LED Light Engine: 3000 K 90 CRI System Wattage: 12.1 Fixture delivered lumens: 866 Fixture Efficacy: 71.6 Spacing Criteria: 1.26



### CANDELA DISTRIBUTION

DEG	CANDELA	LOMEN2
0	312	
5	311	30
15	301	85
25	280	129
35	247	154
45	204	157
55	155	138
65	103	102
75	53	56
85	12	14
90	0	

ZONAL	LUMEN SUMN	ЛARY
ZONE	LUMENS	%FIXT
0-30	243	28.1
0-40	398	45.9
0-60	693	80.1
0-90	866	100.0
90-180	0	0.0
0-180	866	100.0



# 7IN LED Edgelit Recessed Downlight



P800005-028-30

### **Dimming Notes:**

P800005 is designed to be compatible with many ELV and Triac/Forward Phase controls.

The following is a partial list of known compatible dimmer controls.

### **Dimming Controls**

Lutron - NTEVL-300

Lutron - DVELV-300P

Lutron - MAELV-601

Lutron - DVCL-253P Lutron - Caseta Wireless

Lutron - AYCL-153P

Leviton - 6672

Leviton - 6674

Leviton - AWSMT-EAW

Dimming capabilities will vary depending on the dimmer control, load, and circuit installation. Always refer to dimmer manufacturer instructions or a controls specialist for specific requirements.

Dimmer control brand names where identified above are trade names or registered trademarks of each respective company.