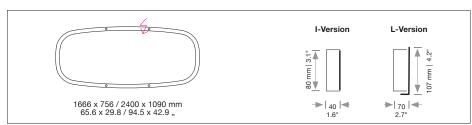
# **SOFT SQUARE**

Housing: Aluminum profile, integrated (I) or L-shaped acrylic cover (L)

Design: SATTLEI



Sizes	Size: L x W x H mm	inches LED V	Vatt Lumen 1)	weight kg 2) / lbs 2)	Item No.	LED	Dimming	LED	Finishes	Power Supply cable	Mounting Version
I -Version	1666 x 756 x 80 2400 x 1090 x 80	<b>65.6 x 29.8 x 3.1</b> 66 <b>94.5 x 42.9 x 3.1</b> 89		15 / 33.1 17 / 37.5	825. 837.	x x. x x.	x x. x x.	x x.	x x. x x.	x x x. x x x.	X X
L-Version	1666 x 756 x 107 2400 x 1090 x 107	<b>65.6 x 29.8 x 4.2</b> 65 <b>94.5 x 42.9 x 4.2</b> 89		15 / 33.1 17 / 37.5	824. 836.	x x. x x.	x x. x x.	x x. x x.	x x. x x.	x x x. x x x.	x x
<b>LED</b> 24V CRI > 80	(ED)	Neutral-white Cold-white Warm-white Extra warm-white Extra warm-white Tuneable white* RGB color control* RGB + Neutral-White *(only in combination w	ith dimming DN	K (Optional) K (Optional) K (Optional) K (Optional) K (Optional) (Optional) K (Optional) K (Optional) MX, DALI, CASAMBI)	x x x. x x x.	40. 50. 30. 27. 22. 65. 60.	x x. x x. x x. x x. x x. x x. x x. x x.	x x. x x. x x. x x. x x. x x. 40.	x x. x x. x x. x x. x x. x x. x x. x x.	X X X. X X X. X X X. X X X. X X X. X X X. X X X.	x x x x x x
Dimming		Dimmable 0 - 10 V DMX (RGB possible) LUTRON (contact fa Dimmable CASAMB Bluetooth 4.0 remote co Available Starting 3 <sup>rd</sup> qua	I (RGB possib ntrol through ap		X X X. X X X. X X X. X X X.	x x. x x. x x. x x.	51. 31. 71. 81.	00. 00. 00. 00.	x x. x x. x x. x x.	x x x. x x x. x x x. x x x.	x x x x
Finishes (Standard)	11 (Optional)	22 aluminium polished  35 gold brass  40 42 brass bronze	37 3 confine textured 44 wood veneer,	rocodile sand silver fine textured	xxx.	x x.	x x.	x x.		xxx.	х
Power Supply Cable (Standard)	<b>Z 70</b> Silver (Optional)	patinated patinated  Z71 Z72 grey  Z74 Z75 orange red	Z 73 black Z 76 green		xxx.	x x.	x x.	x x.			х











Conforms to UL-STD 1598 Certified to CSA-STD C22.2 No.250.0-08

42019 SOFT SQUARE

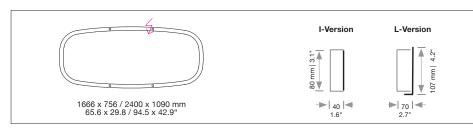
# inter•lux

## **SOFT SQUARE**

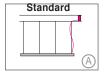


Aluminum profile, integrated (I) or L-shaped acrylic cover (L) Housing:

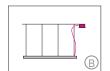
Design:



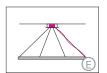
## **Mounting Version**



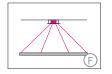
4-point suspension with external power supply unit in suspended ceiling



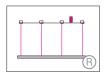
4-point suspension with external power supply unit



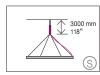
suspension through canopy



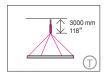
4 current-carrying steel cables, Only 1 strip LED possible. Not in combination with RGB



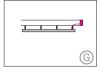
Suspension with current-carrying steel cables and cavity wall box. Not in connection with RGB.



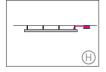
Suspension with pendant canopy



Suspension with pendant canopy and currentcarrying steel cables. Not in connection with RGB.



Direct ceiling mounting 50mm / 1.9" with external power supply unit in suspended ceiling



Direct ceiling mounting (white) 50mm / 1.9" with external power supply unit in separate canopy



Suspension point as clamping unit with 4 currentcarrying cables and remote technical unit in suspended ceiling.



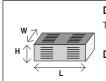
A, B, G, H, R = Distance of external power supply unit to light fixture max. 10m / 394".

S, T, K, E, F = Minimum suspension height half the diameter of light fixture, maximum suspension height two times diameter of light fixture

Including steel cable suspension 5000mm / 197" ( Version F / R / S / T 3000mm ) and power supply cable 5000mm / 197"



## Complete order number



## Dimensions of external power supply units (1 LED Stripe)

Size mm / inch W

For use with Mounting Version

Body Ø 133mm / 5.2"

Cover Ø 145mm / 5.7"

(K)

**DE 1F** 360 x 150 x 85 mm / 14.2 x 5.9 x 3.3"

Ø body A, G,



Ø body 90 mm / 3.5 "

## Dimensions of canopy (1 LED Stripe)

Size mm / inch Ø cover plate / body For use with Mounting Version

Х

DB 290 Ø 290 / 260 mm / 11.4 x 10.2" size 1666 x 756 mm

B, E, F, H

B, E, F, H

DB 350 Ø 350 / 320 mm / 13.7 x 12.5 size 2400 x 1090 mm

PB 366 Ø 90 H 366 mm / 13.7 x 12.5"

S.T Canopy finish: white (11) contact factory for other finishes

USA/Canada: Canopy mounts to 4" octagonal junction box.

#### **Optional**



Input voltage for all external power supply units and canopy is 120 / 277 VAC 50/60 Hz

#### LED spot in canopy

4W/20°-40°, 400 Lumen (order separately)

762. 67. 01. 04. 11. (white)

#### CASAMBI wall-switch

207. 00. 00. 00. 11 (white) 207. 00. 00. 00. 10 (black)

Casambi wall-switch is a wireless user interface that can be configured via the Casambi app. The four target buttons can control a scene or an animation of the user's choice or sim ply one luminaire, one luminaire group or all lights together if so desired. Up to 4 groups may be separately programmed. It comes with a wall mounting plate. The switch can be attached to the plate as it is equipped with magnets.



### Ceiling fixation for mounting version A

200. 00. 00. 00. 11 (white)

Ceiling opening for power supply cable. Existing of cavity ceiling box with 80mm round metal cover. Powder coated in white, fine textured. Applicable to mounting version A.



410 381 1497 answers@inter-lux.com inter-lux reserves the right to make technical changes without notice









Conforms to UL-STD 1598 Certified to CSA-STD C22.2

Technical data is subject to change. Errors and omissions excepted 1) Net lumen output: Losses due to diffusors and reflectors are considered. Lumen values refer to an ambient temperature of max. 35° Celsius / 95° Fahrenheit. 2) Weight of lights without remote technical unit or canopy.