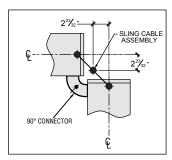
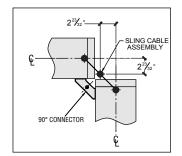
Catalog Number Type
Project Name

Delgada-LED Series

Connector Specifications

S P E C I F I C A T I O N S





DCS - CURVED 90° CONNECTOR

DRS - RECTANGULAR 90° CONNECTOR

Delgada Series Fixture Dimensions

Curved Housing (DCS) $7 \frac{5}{8}$ " $\times 2$ " Rectangular Housing (DRS) $7 \frac{5}{16}$ " $\times 2$ "

Construction One piece die-cast aluminum.

Finish Standard and premium finishes are baked powder coat electrostatically

applied (2.0 mil. minimum thickness) to assure aesthetics and

durability.

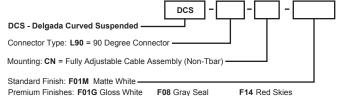
HOW TOORDER

Standard Connectors are 2-way 90°

Catalog Logic

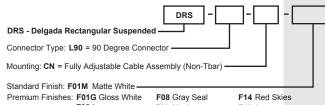
All connectors should be specified and ordered as follows:

Sample Catalog Number: DCS - L90 - CN - F01M



F02 Ivory F03 Stonewash F04 Camel F05 Gray Day F06 Pebble Beach F07 Steel F08 Gray Seal F09 Mocha F10 Bronzed F11G Gloss Black F11M Matte Black F12 Ultrasonic Clear F13 Merlot F14 Red Skies F15 Lemon F16 Forest Hunter F20 Blue Print F21 Reflex Blue F22 Navy FCC Custom Color

Sample Catalog Number: DRS - L90 - CN - F01M



F02 Ivory
F03 Stonewash
F04 Camel
F05 Gray Day

F05 Gray Day F11M Matte F06 Pebble Beach F12 Ultrasc F13 Merlot F13 Merlot

F08 Gray Seal
F09 Mocha
F10 Bronzed
F11G Gloss Black
F11M Matte Black
F12 Ultrasonic Clear

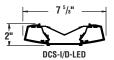
F15 Lemon F16 Forest Hunter F20 Blue Print F21 Reflex Blue F22 Navy

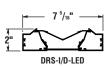
FCC Custom Color

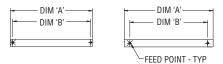
Delgada-LED Series

Standard Fixture Lengths and Mounting Centers

Cable Mount - Indirect/Direct Configurations



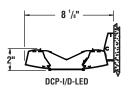


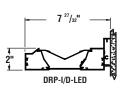


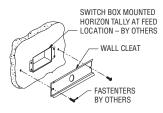
FLAT END OPTION				
DCS		DRS		
FIXTURE LENGTH	MOUNTING CENTERS	FIXTURE LENGTH		
DIM 'A'	DIM 'B'	DIM 'A'		
49 1/4"	48"	50 1/2"		
97 1/4"	96"	98 1/2"		

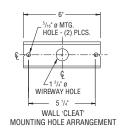
	EXTENDED END OPTION				
	DCS		DRS		
Т	FIXTURE LENGTH	MOUNTING CENTERS	FIXTURE LENGTH		
	DIM 'A'	DIM 'B'	DIM 'A'		
	57"	48"	57"		
	105"	96"	105"		

Wall Mount - Indirect/Direct Configurations

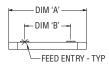












FLAT END OPTION

	DRP
MOUNTING CENTERS	FIXTURE LENGTH
DIM 'B'	DIM 'A'
36"	50 1/2"
84"	98 1/2"
	DIM 'B' 36"

EXTENDED END OPTION

DCP		DRP
FIXTURE LENGTH	MOUNTING CENTERS	FIXTURE LENGTH
DIM 'A'	DIM 'B'	DIM 'A'
57"	36"	57"
105"	84"	105"

PAL RESERVES THE RIGHT TO CHANGE PRODUCT DESIGN AND SPECIFICATIONS. CONTACT FACTORY FOR MOST RECENT PRODUCT INFORMTION.