
# LUMENWERX



Project:

Type:

#### DESCRIPTION

Via Wet offers architectural lighting for wet locations in both exterior and interior applications. With a simple  $3\frac{3}{4}$  high by  $4\frac{1}{2}$  wide profile of extruded aluminum, Via Wet can be installed in recessed, ceiling, wall, or pendant mounting.

Fully sealed, Via Wet is suitable for extreme weather condition, -20°C/-4°F to 40°C/104°F.



### Order Guide

## Up to 99 lm/W performance

LUMINAIRE ID	DISTRIBUTION	PROTECTIVE OPTIC	ΟΡΤΙΟ	LIGHT SOURCE	CRI	LUMEN PACKAGE
VIAWETASYS	D		HLO	sw		
VIAWETASYS - Via Wet Asymmetric Surface	D - Direct	TMG - Tempered Clear Glass PYC - Clear Polycarbonate	<b>HLO</b> - High-Efficiency Lambertian Optic	SW - Static white	80CRI - 80 CRI 90CRI - 90 CRI	500LMF - Low output 500 lm/ft 750LMF - High output 750 lm/ft

COLOR TEMP.	LUMINAIRE LENGTH	VOLTAGE	DRIVER <sup>2</sup>	ELECTRICAL
27K - 2700K 30K - 3000K 35K - 3500K 40K - 4000K 50K - 5000K	<b>#FT</b> - Specify nominal length (#) in 1 foot increments <b>Standard nominal lengths:</b> Single units: 3' and 4' Continuous runs: lengths over 4'	120V - 120V 277V - 277V UNV - 120V-277V 347V <sup>1</sup> - 347V <sup>1</sup> Only available with D1 driver.	D1 - 1% 0-10V DA <sup>3</sup> - DALI LTD10 <sup>4</sup> - Low-temperature 10% 0-10V <sup>2</sup> PoE (Power-over-Ethernet) compatible. Consult factory for details. <sup>3</sup> On-site commissioning is required. <sup>4</sup> Suitable for temperatures down to -40°C/F.	<ul> <li>IC - 1 circuit</li> <li>#MC <sup>5</sup> - Multi circuit</li> <li>EC - Emergency-powered fixture</li> <li>NL - Night light fixture</li> <li>DL - Daylight fixture</li> <li>GTD <sup>6,7,8</sup> - Generator transfer device fixture</li> <li><sup>6</sup>Specify total number of circuits (#), including any circuits required for electrical section options. Provide drawing or layout specifications. Minimum 4' section per circuit.</li> <li><sup>6</sup> Minimum 4' fixture.</li> <li><sup>7</sup> Not available for environments where the ambient temperature falls below 0°C (32°F).</li> </ul>

ELECTRICAL SECTIONS (optional) 9, 10	POWER FEED	MOUNTING	FINISH	OPTION
		GSM		
<ul> <li>#EC## <sup>n</sup> - Emergency-powered section</li> <li>#NL## <sup>n</sup> - Night light section</li> <li>#DL## <sup>n</sup> - Daylight section</li> <li>#GTD## <sup>N,D,13,14</sup> - Generator transfer device section</li> <li>NA - None</li> <li><sup>9</sup>Specify with multi circuit (#MC) electrical option only.</li> <li><sup>10</sup>Provide drawing or layout specifications. Consult factory for other configurations. Default section length is 4.</li> <li><sup>11</sup>Specify quantity (#), and section length in inches (##).</li> <li><sup>12</sup>Minimum 4' section.</li> <li><sup>13</sup>Not available for environments where the ambient temperature falls below 0°C (32°F).</li> </ul>	TF - Top feed EF - End feed	<b>GSM</b> - Gasketed surface mount	W - Matte white AL - Aluminum CF# - Custom finish, specify RAL#	NATA - Natatorium finish NA - None

3737 Cote Vertu St-Laurent, Quebec, Canada H4R 2C9 T (514) 225-4304 F (514) 931 -4862 www.lumenwerx.com

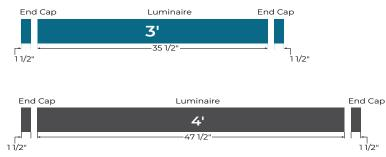


Lumenwerx reserves the right to modify product specifications without notification. © Lumenwerx, ULC. All rights reserved. VIAWET-SURFACE-ASY-SPEC-REV1 February 15, 2023

# LUMENWERX


## Row Configurations and Mounting Spacing



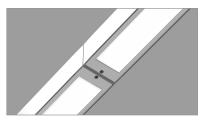


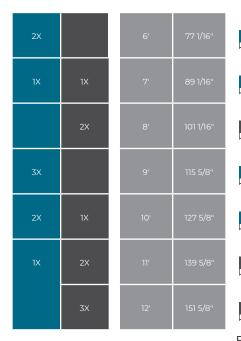
#### ROW CONFIGURATIONS AND MOUNTING SPACING

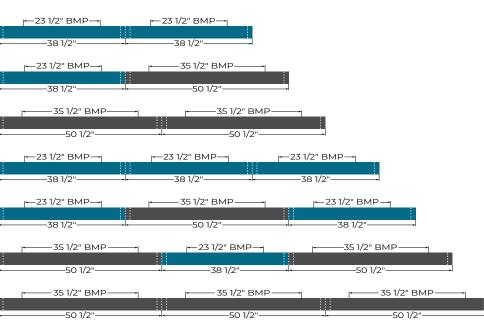
SECT	IONS	TOTAL LENGTH	
3ft	4ft	Nominal	Actual
או		3'	38 1/2"
	١X	4'	50 1/2"



#### **3D LUMINAIRE JOINING SECTION**







#### For longer run please use the same logic

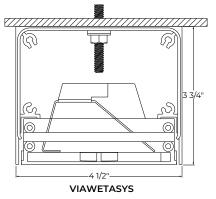
3737 Cote Vertu St-Laurent, Quebec, Canada H4R 2C9 T (514) 225-4304 F (514) 931 -4862 www.lumenwerx.com



Lumenwerx reserves the right to modify product specifications without notification. © Lumenwerx, ULC. All rights reserved. VIAWET-SURFACE-ASY-SPEC-REV1 February 15, 2023


## LUMENWERX

#### SECTION VIEW



### Photometrics

Values calculated based on a 4 ft fixture at 35K and 80 CRI, and apply to all optics and protective optics.



#### MULTIPLIER TABLE

Use the table to get results for different color temperatures and CRI for all photometric tables.

3737 Cote Vertu St-Laurent, Quebec, Canada H4R 2C9

T (514) 225-4304 F (514) 931 -4862

www.lumenwerx.com

#### Multiplier - CCT/CRI

ССТ (К)	WA	TTS	LPW		
	CRI 80	CRI 90	CRI 80	CRI 90	
2700	1.05	1.27	0.95	0.79	
3000	1.02	1.23	0.98	0.81	
3500	1.00	1.19	1.00	0.84	
4000	1.00	1.19	1.00	0.84	
5000	0.96	1.12	1.04	0.89	





# LUMENWERX

## Technical Specifications

#### OPTICS AND PROTECTIVE OPTICS

Via Wet is available with a clear tempered glass **(TMG)** or a clear, UV stabilized polycarbonate **(PYC)** protective enclosure, which are installed outside of the luminaire optic itself. The High-Efficiency Lambertian Optic **(HLO)** option uses a diffuser that combines 88% transmission with good source obscuration.

#### LIGHT SOURCE

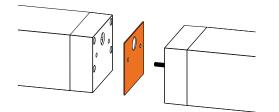
Custom linear array of mid-flux LEDs are cartridge-mounted with quick-connect wiring to facilitate service and thermal management. Available in 2700K, 3000K, 3500K, 4000K and 5000K with a minimum 80 CRI and an option for 90 CRI with elevated R9 value. Color consistency maintained to within 3 SDCM. LEDs operate at reduced drive current to optimize efficacy and lumen maintenance.

All LEDs have been tested in accordance with IESNA LM-80-08 and the results have shown L80 lumen maintenance greater than 60,000 hours. Absolute product photometry is measured and presented in accordance with IESNA LM-79, unless otherwise indicated.

#### LUMINAIRE LENGTH

Via Wet is made up of standard 3, and 4 foot sections that can be joined cleanly and securely for continuous runs in all configurations.

#### Joining system



All individual sections are joined together onsite using the ½"-20 screws and nuts provided. The joint between 2 adjacent individual sections is sealed by a silicone gasket attached to one of the 2 sections. The electrical connection between sections is made through the holes provided in the end-caps.

#### ELECTRICAL

Factory-set, adjustable output current LED driver with universal (120-277VAC) input. Dimmable from 100% to 1% with 0-10V dimming control. Rated life (90% survivorship) of 50,000 hours at -20°C min. and 40°C max. ambient (and 70°C max. case) temperature. At maximum driver load: Efficiency>84%, PF>0.9, THD<20%. DALI protocol drivers are also available. Power grommet for cable diameter between 0.276" and 0.512" (7-13mm). All of our standard 0-10V drivers are NEMA 410 compliant. An optional low-temperature 10% 0-10V driver, suitable for temperatures down to -40°C/F is also available.

#### PoE

Depending on the PoE manufacturer selected, Lumenwerx will install the node in factory as either integral to the luminaire, or as a remote module. Factory programming of the PoE node may or may not enable the following functionalities: lumen package, Duo (tunable white), emergency battery backup, and sensor integration. These must be addressed and evaluated on a caseby-case basis.

#### ELECTRICAL SECTION OPTIONS

Electrical section options are available for fixtures specified as multi circuit (#MC). With MC, specify the total number of circuits (#), including any circuits required for optional electrical sections. A drawing is required to specify the layout. Please consult factory for custom configurations.

#### **Electrical sections**

Options include emergency-powered (#EC##), night light (#NL##), daylight (#DL##), and generator transfer device (#GTD##) sections. Specify the quantity (#), as well as the section length in inches (##).

Example 1: A 32' Direct fixture with two 8' emergency-powered sections on a second circuit. Code: 2MC-2EC96

Example 2: A 24' Direct fixture with one 4' generator transfer device section. Code: 1MC-1GTD48

#### Generator Transfer Device (GTD)

A UL924 listed shunt relay that can bypass both line voltage (120-277V) and 0-10V dimming signal. Suited for ambient temperatures of 0°C ( $32^{\circ}$ F) to 60°C ( $140^{\circ}$ F).



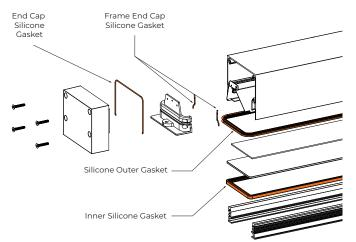


## LUMENWERX

#### MOUNTING OPTIONS

Fixtures can be mounted directly to hard surface ceilings, hardware supplied by others.

#### GASKETED FIXTURE OVERVIEW



Lens and enclosure are sealed with inner and outer silicone gaskets

#### **FINISH**

Interior - 95%, reflective matte powder coated white paint Exterior - Matte white or aluminum powder coating. Custom finishes are also available.

#### CONSTRUCTION

Housing - Extruded aluminum (0.095" nominal) up to 90% recycled content

Side frame extrusions - Extruded aluminum (0.125" nominal) up to 90% recycled content

Interior brackets - Die formed cold rolled sheet steel 16 gauge thick

Joining system - 2 x 1/4"-20 screws + nuts accessible from inside the fixture + one silicone gasket attached to one of the end-caps Reflectors - Flat rolled aluminum sheet 0.040" thick precisely die formed, 95% reflective matte white painted

End cap - Aluminum die cast Tempered Clear Glass - Clear, 1/8" thickness, fully tempered optics

Clear Polycarbonate - Clear, 1/8" thickness, UV protected optics Gaskets - Fixture lens unit and end-caps are fully sealed using silicone gaskets

3737 Cote Vertu St-Laurent, Quebec, Canada H4R 2C9

www.lumenwerx.com

Power grommet - EPDM rubber rated IP67

#### WEIGHT

4ft - 18.2 lbs - 8.27 Kg

#### CERTIFICATION

ETL - Rated for Wet location. Conforms to UL Standard 1598 and certified to CAN/CSA Standard C22.2 No. 250.0.

#### WARRANTY

Lumenwerx provides a five-year limited warranty of electrical and mechanical performance of the luminaires, including the LED boards, drivers, and auxiliary electronics. Lumenwerx will repair or replace defective luminaires or components at our discretion, provided they have been installed and operated in accordance with our specifications. Other limitations apply, please refer to the full warranty on our website.



