

Lux Beam

2" x 2" Track and Ceiling Beam Grid System

Specifications/Features

Lux Beam

Lux Beam can be used to create a myriad of shapes and add people scale to any space. This system is ideal for floral areas or sit-down eating areas, anywhere you want to create a different feel to the space.

Easily installed. Features 120V/20A rated commercial grade ConTech track which includes an extensive selection of track fixtures. Aluminum extrusion may be suspended with threaded rod or cable.

Each Lux Beam section is supplied with the aluminum extrusion, track section (single or two circuit), mini live end (standard polarity) and mini live end (reverse polarity). System may also be used as a raceway.

Lux Beam dimensions are designed to allow for even one foot mounting, this includes connectors, beams and end piece.

Lux Beam is rated to support 85 lbs. per section supported by two (2) aircraft cable supports.

Product weight: 1.4LBS per linear foot.

Connectors and Accessories

All connectors can be used with power feed assemblies.

Connector weight: .8 - 1.25LBS each.

Maximum power rating is 2400 Watts: 20A at 120V, 60Hz. NEC allows 80% of full capacity or 1920 Watts.

Warranty

Lux Beam system is covered by ConTech's full one (1) year replacement guarantee after date of purchase.

Listing

cCSAus listed. Suitable for dry locations.

Lux Beam is approved for a maximum of $12\ \text{no.}\ 12\ \text{AWG}$ wires in wiring connectors.

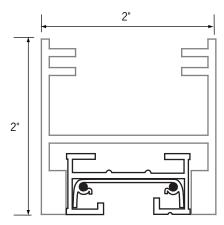
Lux Beam is approved for mounting with two suspension points, mounted 12' apart.



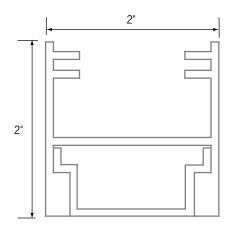
Catalog No.

Type _


Project ____

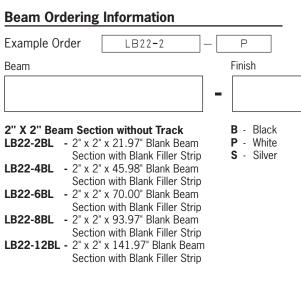


2" X 2" Beam Section for Single or Two Circuit Track Section



2" X 2" Beam Section with Blank Filler Strip







Catalog No.

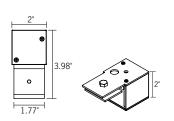
Type _

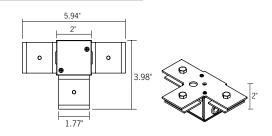
Project __

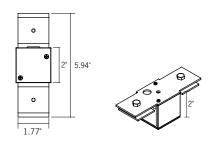
Lux Beam

2" x 2" Track and Ceiling Beam Grid System

Connectors and Accessories







End Connector



LBC22-3-(B, P, S)

T Connector

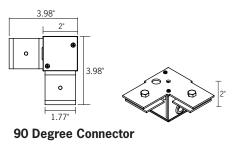




LBC22-1-(B, P, S)

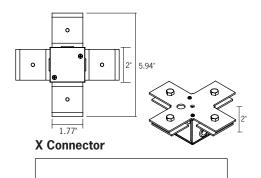


LBC22-8-(B, P, S)





LBC22-2-(B, P, S)



LBC22-4-(B, P, S)



Blank Top Cover, Decorative Element

LBC22-24-(B, P, S) - 2' Top Cover LBC22-48-(B, P, S) - 4' Top Cover LBC22-72-(B, P, S) - 6' Top Cover LBC22-96-(B, P, S) - 8' Top Cover



Lux Beam

2" x 2" Track and Ceiling Beam Grid System

Connectors and Accessories



Aircraft Cable Set

Includes cable coupler (threaded for 1/4-20 stud), cable holder with screw and washer, cable, 1/4-20 hanger bolt, junction box cross bar and 5" ceiling plate canopy.



LBC22-10AC-(B, P, S) - 10' Aircraft Cable Set with Canopy

LBC22-20AC-(B, P, S) - 20' Aircraft Cable Set with Canopy



Includes SJT power cord, 1/4-20 hanger bolt, acorn nut, junction box cross bar, tie wraps, strain relief grip and 5" ceiling plate canopy.

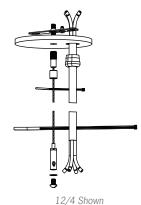


LBC22-310PF-(B, P, S) - 12/3 SJT, 10' Cord with Canopy

LBC22-410PF-(B, P, S) - 12/4 SJT, 10' Cord with Canopy

LBC22-320PF-(B, P, S) - 12/3 SJT, 20' Cord with Canopy

LBC22-420PF-(B, P, S) - 12/4 SJT, 20' Cord with Canopy



Power Feed/Support Assembly

Catalog No.

Type _

Proiect __

Includes cable coupler (threaded for 1/4-20 stud), cable holder with screw and washer, SJT power cord, 1/4-20 hanger bolt, junction box cross bar, tie wraps, strain relief grip and 5" ceiling plate canopy.



LBC22AC310PF-(B, P, S) - 12/3 SJT,

10' Cord and Support Assembly with Canopy

LBC22AC410PF-(B, P, S) - 12/4 SJT,

10' Cord and Support Assembly with Canopy

LBC22AC320PF-(B, P, S) - 12/3 SJT,

20' Cord and Support Assembly with Canopy

LBC22AC420PF-(B, P, S) - 12/4 SJT,

20' Cord and Support Assembly with Canopy

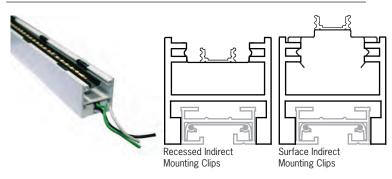


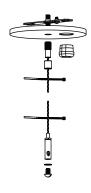
Safety Cable

Steel, 18" safety cable for track fixtures. Secures with swivel snap.

LA-25-SC - 18" Cable

Indirect Uplighting Accessories





Low Voltage Power Support for Indirect Uplighting Includes cable coupler, cable holder with screw and washer, 1/4-20 hanger bolt, junction box cross bar, tie wraps, strain relief grip, and 5" ceiling canopy. No power wires included. For plug-and-play, use tape light extensions. For hardwire, wires supplied by others. Finish: B, P, S

LBC22AC310LV - 10' Cord Support Assembly and Canopy



Indirect End Cap Cover

To cover both hardwire and plug-and-play connections. Not a structural component. Do not attach to support cable. Finish: P, S

I		
I		
I		
I		
I		
I		
I		
I		

LBC22-COVER-(P,S)



Indirect Mounting Clips
Four (4) mounting clips per package. 24"
Spacing recommended between clips. For use with standard and double wide mounting channel. Refer to installation instructions for details. Finish: U

LBC22-RC - Recessed Clips LBC22-SC - Surface Clips

Finish Codes: -B (Black), -P (White), -S (Silver)