IM-79



CONTACT ORDERING CODE

GX25

Cylinder Fixture Multi-Mount











GX25 is a cylinder fixture with multiple mounting applications with 1800lm at 90+ CRI. The GX25 can be specified as a track spot, canopy spot, surface mount cylinder or a pendant. It features optional lens and glare reduction accessories. It is offered in black or white matte finish.

HOUSING

Extruded aluminum housing with black or white finish.

MOUNTING

- ECO track / Halo® Power Trac track, Juno® track, and Lightolier®
- Monopoint with field cuttable stem
- Surface mount or field adjustable flexible cord pendant mounting option
- ECO pendant or GEO pendant mounting option

ELECTRICAL/CONTROLS

- 120Vac, 50-60Hz input, 22W
- Phase dimmable
- Leading and trailing edge (Triac/ELV) dimming 350° rotation, 90° tilt

LED INFO

- LED: Cree Xlamp® CXA1820
- SDCM: 3-step MacAdam Ellipse
- Lumen Maintenance: $L_{70} > 60,500 \text{ hrs}$

- ETLus Listed to UL1574 (track suitable for dry locations only)
- cETL Listed to CSA C22.2 #9.0

ORDERING CODE		
PART NUMBER	350441	
DELIVERED LUMENS	20LM Calculated Delive	1800 Im ared Lumens = [Delivered Lumen Value] x [CCT Multiplier]
CCT & LM MULTIPLIER	27K 30K 35K	2700K (0.98) 3000K (1.00) 3500K (1.02)
CRI	90	90 CRI
OPTICS	20 38 60	20° 38° 60°
VOLTAGE	120	120V
DIMMING	ELV	leading and trailing edge (Triac/ELV) dimming to 5%
FINISH	WH BK	white black
MOUNTING OPTION	SMBK SMWH PBK PWH MPBK MPWH ECOBK ECOWH ECOPWH ECOPBK JUNOBK JUNOBK JUNOBK LGTRBK LGTRWH GEOPWH GEOPBK Mounting finish n	surface mount, black surface mount, white pendant, black pendant, white monopoint with field cuttable stem, black monopoint with field cuttable stem, white ECO/HALO black ECO/HALO white ECO pendant, white ECO pendant, black JUNO, black JUNO, black JUNO, white LIGHTOLIER, black LIGHTOLIER, white GEO pendant, white GEO pendant, white GEO pendant, black LIGHTOLIER, white GEO pendant, black must match fixture finish.
ACCESSORIES	See page 3 for details.	

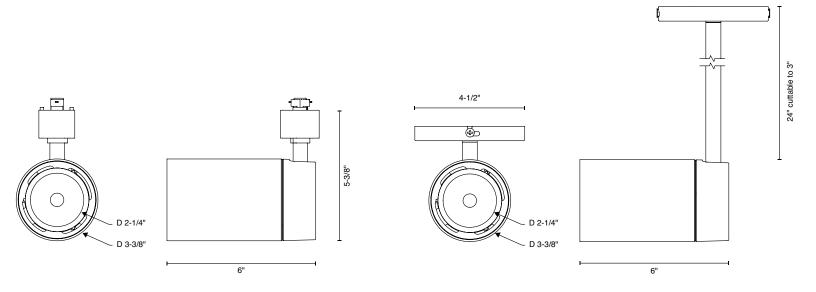
ORDERING CODE

Follow the steps to specify your fixture, example: 350441 - 20LM - 30K - 90 - 38 - 120 - ELV - WH - ECOWH

MONOPOINT

MOUNT

MOUNTING OPTIONS



ECO/HALO®/JUNO®/LIGHTOLIER® MOUNT

4-1/8" **(4) (4)** 120" adjustable to 8" 6 120" Adjustable to 8" D 4-1/2" . D 2-1/4" . D 3-3/8" (Bottom view applicable for both, pendant and surface mount)

PENDANT MOUNT

SURFACE MOUNT

ECO PENDANT

GEO PENDANT 2-7/8"

120" Adjustable to 8"

.9



ACCESSORIES

Follow the steps to specify your fixture, example: 350441 - 20LM - 30K - 90 - 38 - 120 - ELV - WH - ECOWH - 350441/SNOOTBK

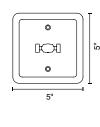
Accessories

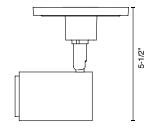
350441/SNOOTBK snoot, black 350441/SNOOTWH snoot, white

350441/HCLBK honeycomb louver, black 350441/HCLWH honeycomb louver, white K20272/ECOMPBK ECO canopy, black K20272/ECOMPWH ECO canopy, white

ECO CANOPY ACCESSORIES

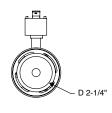




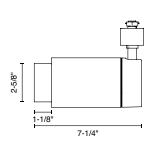


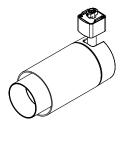
SNOOT





⊒Ϊ́





HONEYCOMB LOUVER





