

FEATURES

Application

The HCX Series provides bright, even LED Exit illumination in an attractive housing, designed for quick and easy installation. Available with or with-out fully adjustable MR16 Halogen lamps and remote capacity option. Remote capacity option;12 watts (with integral lampheads), 23 watts (without lamps). Optional LED based MR-16 lamps available for increased coverage and additional remote capacity.

Construction

Precision-molded thermoplastic housing and lamp-heads are impact and scratch resistant, corrosion proof and UV stabilized material to resist discoloration. Available in white or black with a light texture. Innovative snap-together design optimizes installation time. Includes additional face-plate for single or double-face application. Snap-in directional chevrons. Includes canopy and universal mounting plate for end,, ceiling or wall mounting. Red or green polystyrene .030" diffuser is frequency matched to the LEDs providing optimum exit sign illumination.

Installation

Sign mounts to 3-1/2", 4" octagon, or square outlet boxes and standard plaster rings. Back-plate provides a knock-out pattern for mounting to outlet box. Mounting canopy provided with all models. Canopy mounts to outlet boxes by means of a mounting plate supplied. Exit housing snaps to canopy. Pre-stripped pigtail leads provided. Push-in wire connectors supplied for making AC connections. All wiring dresses into formed wire-ways in housing.

Illumination

Four long-life LEDs provide exit illumination. Exceeds the 2009 UL 924 requirements for brightness and uniformity. Unit illumination by halogen or optional high-performance LED based MR16 lamps.

Compliances

UL 924 Listed NFPA 70 NFPA 101

CEC T20 Compliant

ORDERING GUIDE

HCX Series

Side Mount Designer Combination LED unit

Catalog Number

Comments Type





Matching indoor remote heads for use with HCX models (sold separetely)



CPRSW0605 (5W HAL) CPRSW0603L (3W LED)

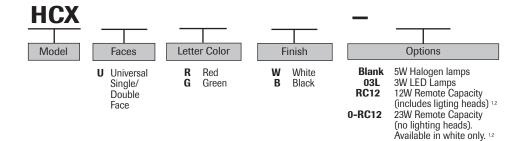


CPRSB0605 (5W HAL) CPRSB0603L (3W LED)

Warranty

Fixture: 3 Years Full

Battery: 2 Years Full, 3 Years Pro-Rata Lifetime LED Warranty on Emergency Unit



ACCESSORIES (order separately)

WGTW Wireguard (wall mount)
WGTCE Wireguard (ceiling mount)

- -RC12 option can be specified with the 03L option. Example: HCXURW-O3LRC12
- ² No lamp-head option only available with remote capacity model





HCX Series

Side Mount Designer Combination LED unit

| | Output Voltage | Battery | Lamp | Unit Capacity | Runtime | Extended Runtime | Remote Watts | Number of Remotes: 5W HAL | Number of Remotes: 3W LED |
|-----------------|-------------------|--------------|--------|------------------|---------|---------------------|--------------|------------------------------|------------------------------|
| Standard Models | | | | | | | | | |
| HCXURW | 6VDC | Lead-Calcium | 5W HAL | 10 watts | 90 min. | No | | | |
| HCXURWRC12 | 6VDC | Lead-Calcium | 5W HAL | 23 watts | 90 min. | Yes | 12 | 2 | 4 |
| HCXURW-0-R C12 | 6VDC | Lead-Calcium | 5W HAL | 23 watts | 90 min. | Yes | 23 | 4 | 7 |
| LED Models | | | | | | | | | |
| HCXURW-03L | 6VDC | Lead-Calcium | 3W LED | 10 watts | 90 min. | Yes | | | |
| HCXURW-RC12-03L | 6VDC | Lead-Calcium | 3W LED | 23 watts | 90 min. | Yes | 17 | 3 | 5 |

Note: Remote Capacity models have a minimum run-time of 120 minutes when no remotes are installed

SPECIFICATIONS

Standard Features:

- · External push-to-test switch and AC-ON indicator
- Exit Sign Letters: 6" height, 3/4" stroke
- · Snap-in directional chevrons in Exit Sign
- · Low voltage disconnect
- · Transformer isolation
- · AC lockout
- · Temperature compensated charger circuitry
- MR16 Halogen lamp with rated 200 hour life
- · Battery recharge time within UL specifications

Optional Features:

- LED MR16 lamps rated at 50,000 hour life expectancy.
- · Available without integral lamp heads for added run time or remote capacity operation

Operating Temperature Range:

Standard models: 20°C to 30°C (68°F to 86°F)

AC Input Voltage

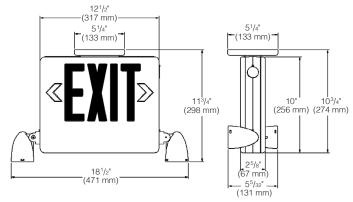
120VAC or 277VAC: 60 Hz operation standard

Power Consumption:

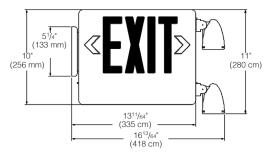
4.5 watts at 120 or 277 VAC (all models)

DIMENSIONS

(Ceiling or Back Mount)

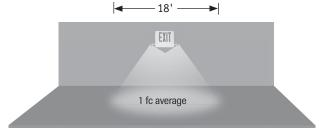


(End Mount)

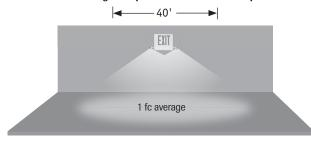


APPLICATION DATA

Coverage for 5W HAL MR16 lamp



Coverage for optional 3W LED MR16 lamp



Meets Life Safety Code minimum illuminance of 0.1 fc and average illuminance of 1.0 fc. Assumes open space with no obstructions, mounting height of 7.5', ceiling height of 9' and reflectances of 80/50/20. Photometry files available on the Dual-Lite web site (www.dual-lite.com).