

# **LZR Series**

### Architectural/commercial high-performance remote lighting fixtures.

# **FEATURES**

LZR Remote heads are constructed of impact-resistant thermoplastic. Mounts to standard electrical boxes using universal mounting plate provided. Fixture housing mounts to back-plate with a choice of lamp orientation. Housing secured to back plate with locking screws. Pigtail leads are provided for lamp connections.

Available in white or black finish. Lamp Choices: 5 watt halogen, 10 watt halogen, or 3 watt LED for greater spacing. Halogen lamps have integral clear glass protective lens.

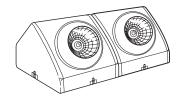
# Catalog Number Comments Type









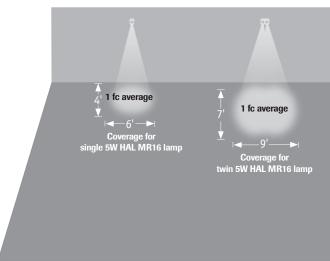


Dimensions

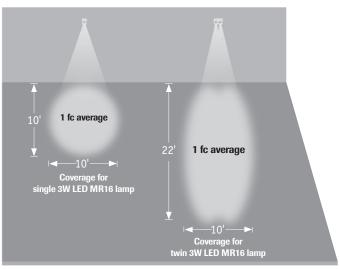
Single: 4 3/4" (12 cm) wide x 4 3/4" (12 cm) long x 3 1/2" (8.9 cm) high Tandem: 4 3/4" (12 cm) wide x 9 1/2" (24 cm) long x 3 1/2" (8.9 cm) high

## **APPLICATION DATA**

#### Coverage for 5W HAL MR16 lamp

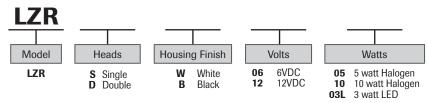


#### Coverage for 3W LED MR16 lamp



Meets Life Safety Code minimum illuminance of 0.1 fc and average illuminance of 1.0 fc. Assumes open space with no obstructions, mounting height of 7.5', ceiling height of 9' and reflectances of 80/50/20. Photometry files available on the Dual-Lite web site (www.dual-lite.com).

#### **ORDERING GUIDE**



HUBBELL