

Mounting Options

revision 2/2/17 • kl_mounting_spec.pdf

Type: Job: Mounting Options Catalog number:	Approvals:
Mounting Options and Finish	Date: Page: 1 of 5

Mounting Options

Ordered Separately from Fixture

Landscape Light Post by Engineered Products Co.

Cat. No.

□ EP17

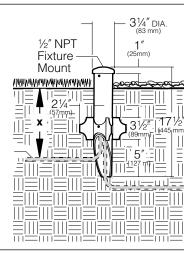
■ No Option

PVC fixture molded in black with ½" NPT mount is corrosion free and UV resistant. Replaces EMT, conduit connectors and weatherproof boxes. 100% shatter resistant against denting and cracking. Angled bottom to eliminate cable congestion.

171/2" post length

NOTE: EP17 should be used with a UL listed fixture and grounding means (i.e., third wire) suitable for use in wet locations.

"x" = required depth of conduit per local codes.



Architectural Junction Box

Cat. No. Finish

☐ **JB1/BL** Black

☐ **JB1/DB** Dark Bronze

☐ **JB1/GR** Verde Green

■ No Option

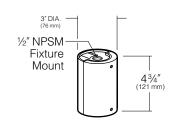
Die-cast aluminum with $\frac{1}{2}$ " NPSM fixture mount. Internal set screw provided for locking position. Two $\frac{1}{2}$ " NPSM in bottom, 17 cu in. internal volume. Super TGIC powder coat paint over clear anodizing and titanated zirconium conversion coating.

NOTE: May also be used to hard mount low voltage fixtures.

Application Notes

- Elevates Accent Lights above ground cover to prevent foliage from blocking the light.
- Elevates Path Lights above ground cover to achieve a greater light throw.

CAUTION: Junction box must be installed high enough to avoid contact with soil or standing water.



Portable Spear Mount

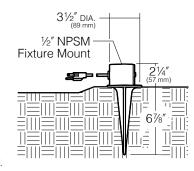
Cat. No.

☐ J-25N

☐ No Option

Cast iron with $\frac{1}{2}$ " NPSM fixture mount. Hot dip galvanized finish. 5.5 cu in. splice compartment. (SJTW-A) 3 wire cord and plug. Supplied with (3) three wire nuts, and (3) three mastic seals for waterproofing connections.

9' cord length





KIM LIGHTING RESERVES THE RIGHT TO CHANGE SPECIFICATIONS WITHOUT NOTICE.



Mounting Options

revision 2/2/17 • kl_mounting_spec.pdf

Type:

Job: Page: 2 of 5

Composite In-grade Architectural Junction Box

Cat. No.

☐ JBR-4

☐ JBR-5

□ No Option

Composite box with ½" NPSM fixture mount and composite cover. Internal set screw provided for locking position. 19 cu in. internal volume.

JBR-4 (2) 3/4" NPT knock-outs in bottom

(4) 3/4" NPT knock-outs on sides @ 90°

JBR-5 Same as above but with brass cover

NOTE: May also be used to hard mount low voltage fixtures.

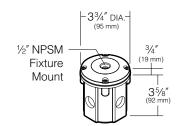
7 Year Limited Warranty:

Composite junction boxes are warranted for 7 years, from date of sale, against manufacturing defects.

Application Notes

- Creates a flush-mounted appearance.
- May be cast in concrete for increased stability.

CAUTION: Fixture stem and swivel must not contact soil or standing water. Provide drainage away from junction box.



Brass In-grade Architectural Junction Box

Cat. No.

☐ JBR-2

□ JBR-3□ JBR-21

☐ JBR-24

☐ No Option

Die-cast brass with ½" NPSM fixture mount and die-cast cover. Internal set screw provided for locking position. 18 cu in. internal volume.

JBR-2 (2) ½" NPT in bottom

JBR-3 (2) 3/4" NPT in bottom

JBR-21 (2) ½" NPT in sides, (2) ½" NPT in bottom

JBR-24 (4) ½" NPT in sides, (2) ½" NPT in bottom

All side taps provided with plugs.

NOTE: May also be used to hard mount low voltage fixtures.

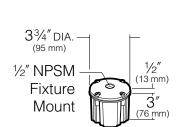
25 Year Limited Warranty:

Solid brass junction boxes are warranted for 25 years, from date of sale, against manufacturing defects and failure due to corrosion.

Application Notes

- Creates a flush-mounted appearance.
- May be cast in concrete for increased stability.

CAUTION: Fixture stem and swivel must not contact soil or standing water. Provide drainage away from junction box.





Mounting Options

revision 2/2/17 • kl_mounting_spec.pdf

rype:		
Job:		Page: 3 of 5
Brass In-grade Staked Junction Box	JBR30 BRASS IN-GRADE STAKED JUNCTION BOX	
Cat. No. ☐ JBR30 ☐ No Option	Die-cast brass with ½" NPSM fixture mount and die-cast cover. Internal set screw provided for locking position. 18 cu in. internal volume.	W. N. D. D. L.
□ No Option	(2) ½" NPT in bottom with (2) 19" long stakes	3 ³ / ₄ " DIA / / Fixture Mount
	NOTE: May also be used to hard mount low voltage fixtures.	(95.3 mm) /
Brass In-grade Staked Junction Box with Cord Cat. No.	JBR32 BRASS IN-GRADE STAKED JUNCTION BOX WITH CORD	3½" (88.9 mm)
☐ JBR32 ☐ No Option	Die-cast brass with ½" NPSM fixture mount and die-cast cover. Internal set screw provided for locking position. 18 cu in. internal volume. (SJTW-A) 3 wire cord and plug. Supplied with (3) three wire nuts, and (3) three mastic seals for waterproofing connections.	19 ³ / ₈ " (492.1 mm) 18 ⁵ / ₈ " (473.1 mm)
	(2) 19" long stakes with 9' cord	
	25 Year Limited Warranty:	(25.4 mm)

to corrosion.

- Creates a flush-mounted appearance.
- May be cast in concrete for increased stability.

CAUTION: Fixture stem and swivel must not contact soil or standing water. Provide drainage away from junction box.

Solid brass junction boxes are warranted for 25 years, from date of sale, against manufacturing defects and failure due



Mounting Options

revision 2/2/17 • kl_mounting_spec.pdf

Type: Job: Page: 4 of 5 3" O.D. by .188" wall cast aluminum with 1/2" NPSM fixture **Stanchion Mount** 3" DIA. (76 mm) mount and hand hole with flush cover. Internal set screw Cat. No. Finish ½" NPSM fixture lock accessible through hand hole. Internal ground Fixture Mount ☐ SM18/BL Black lug supplied with installed lead. Super TGIC powder ☐ SM18/DB Dark Bronze coat paint over clear anodizing and titanated zirconium ☐ SM18/GR Verde Green Min. (152 mm) 18" (457 mg conversion coating. Max. (305 mm) ■ No Option **NOTE:** May also be used to hard mount low voltage fixtures. Optional · Concrete | Conduit | (by others) ∃||||≡ (by others) Cast aluminum with 1/2" NPSM fixture mount, Internal **Surface Mount** 23/16" 13/4" set screw provided for locking position. 5 cu in. internal Cat. No. **Finish** volume. Super TGIC powder coat paint over clear anodizing ☐ J-27N/BL Black and titanated zirconium conversion coating. ☐ J-27N/DB Dark Bronze 1/2" NPSM **NOTE:** May also be used to hard mount low voltage fixtures. 41/2" Fixture ☐ J-27N/GR Verde Green Mount ■ No Option Die-cast aluminum with ½" NPSM fixture mount. Internal **Architectural Wall Mount** J-Box in wall (by others) set screw provided for locking position. Canopy attaches Cat. No. Finish to stainless steel wall plate for mounting to any standard Black electrical outlet box. Super TGIC powder coat paint over 5" DIA. ☐ JW/DB Dark Bronze titanated zirconium conversion coating. (127.0 mm) ☐ JW/GR Verde Green **NOTE:** May also be used to hard mount low voltage fixtures. ■ No Option 1/2" NPSM Fixture Mount Die-cast brass with 1/2" NPSM fixture mount. Internal set **Brass Architectural Wall** screw provided for locking position. Canopy attaches to **Mount** J-Box in wall (by others) stainless steel wall plate for mounting to any standard Cat. No. Finish electrical outlet box. ☐ JWBR/NB Natural **NOTE:** May also be used to hard mount low voltage fixtures. 5" DIA. Brass ☐ JWBR/VG Verde Green Patina ■ No Option ½" NPSM Fixture Mount



Mounting Options

revision 2/2/17 • kl_mounting_spec.pdf

Type: Job: Page: 5 of 5 **Low Voltage Spear Mount** Die-cast low copper aluminum with ½" NPSM fixture ½" NPSM -23/4" DIA. mount. Stainless steel set screw locks fixture into Fixture Finish Cat. No. Mount mount. Cable slot allows easy fixture mounting before - 1 15/32" ☐ KLV400BL Black or after installation in ground. Super TGIC powder coat (37.3 mm) ☐ KLV400DB Dark Bronze paint over clear anodizing and Titanated Zirconium ☐ KLV400GR Verde Green conversion coating. **NOTE:** For use with 12V fixtures only. Cable 6³/₄" Slot – ■ No Option **Spear Mounting in Concrete** (171.5 mm) | | | = | | | | In addition to soil mounting, the KLV400 can be installed in a concrete footing for added stability and permanence. Optional Concrete (by others) Low Voltage Surface Mount Die-cast low copper aluminum with ½" NPSM fixture ½" NPSM 21/4" DIA mount. Stainless steel set screw locks fixture into mount. Fixture Cat. No. Finish Mount Two holes provided for flat head wood screws. Super TGIC ☐ **KLV405BL** Black powder coat paint over clear anodizing and Titanated **PLAN** ☐ | **KLV405DB** Dark Bronze Zirconium conversion coating. **NOTE:** For use with 12V ☐ **KLV405GR** Verde Green fixtures only. Cable Slot -11/3 ■ No Option SIDE For raising fixtures to a height above foliage for efficient **Extension Module** -15/8" DIA. and unobstructed operation. Constructed of 15%" diameter (41.3 mm) Cat. No. Finish ½" NPSM extruded aluminum with die-cast ends. 1/2" NPSM female **Fixture** ☐ KLV415BL Black thread on one end, and other end has a 1/2" NPSM solid Mount ☐ **KLV415DB** Dark Bronze brass nipple. Stainless steel allen head set screw locks 91/4" (234.9 mm) ☐ KLV415GR Verde Green fixture onto mount. Super TGIC powder coat paint over Titanated Zirconium conversion coating. Two modules ■ No Option ½" NPSM may be stacked for additional height. **NOTE:** For use with Nipple 12V fixtures only.