

CH-011

EXTRUDED ALUMINUM MOUNTING CHANNEL

| Fixture Type: | |
|---------------|--|
| Project: | |
| Location: | |

PRODUCT FEATURES

- Available in 2 meter sections
- · Extruded aluminum construction
- · Anodized matte finish
- · Consult factory for custom lengths & finishes

SPECIFICATIONS

| Model | CH-011 |
|-------------------------|-----------------|
| Length | 78.74" (2m) |
| Overall Width | 0.75" (19.7mm) |
| Internal Width | 0.688" (16.9mm) |
| Height with Square Lens | 0.813" (20mm) |
| Height with Round Lens | 0.813" (20.2mm) |







White square lens (WHS) So Frosted square lens (FRS) So

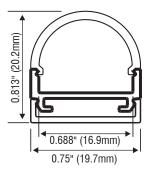
Square End cap with hole Square End cap without hole

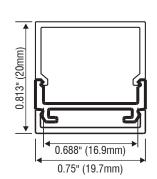




White lens (WHR) Frosted lens (FRR)

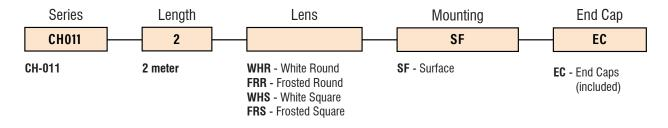
Round End cap with hole Round End cap without hole





ORDERING INFORMATION

Example: CH011-2-WHS-SF-EC



Questions/Support | 800-789-3810 | quotes@kelvix.com 063020EB