

# CH-409

## **EXTRUDED ALUMINUM MOUNTING CHANNEL**

Fixture Type:	
Project:	
Location:	

#### **PRODUCT FEATURES**

- · Available in 2 meter sections
- · Extruded aluminum construction
- · Anodized matte finish
- Consult factory for custom lengths & finishes

#### **SPECIFICATIONS**

Model	CH-409
Length	78.74" (2m)
External Width	0.688" (18mm)
Internal Width	0.563" (15mm)
Height	0.5" (13mm)






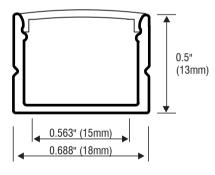
White lens (WH)
White continuous lens (SWH)



Mounting clip X5 (CP)

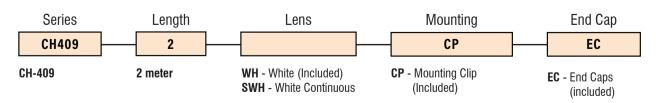


End caps with hole X2 (EC)



### **ORDERING INFORMATION**

Example: CH409-2-WH-CP-EC



Questions/Support | 800-789-3810 | quotes@kelvix.com